

Ref No: APSEZL/SECT/2020-21/177

February 9, 2021

BSE Limited National Stock Exchange of India Limited

Floor 25, P J Towers, Exchange plaza,

Dalal Street, Bandra-Kurla Complex,

Mumbai – 400001 Bandra (E), Mumbai – 400051

Scrip Code: 532921 Scrip Code: ADANIPORTS

Sub: Submission of Unaudited Financial Results (Standalone and Consolidated) for the quarter and nine months ended 31st December, 2020 as per SEBI (Listing Obligations and Disclosure Requirements) Regulations, 2015

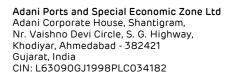
Dear Sir,

With reference to above, we hereby submit / inform that:

- 1. The Board of Directors ("the Board") at its meeting held on 9th February, 2021, commenced at 12:00 p.m. and concluded at 2:30 p.m. has approved Unaudited Financial Results (Standalone and Consolidated) of the Company for the quarter and nine months ended 31st December, 2020.
- 2. The Unaudited Financial Results (Standalone and Consolidated) of the Company for the quarter and nine months ended 31st December, 2020 prepared in terms of Regulation 33 of the SEBI (Listing Obligations and Disclosure Requirements) Regulations, 2015 together with the Limited Review Report of the Statutory Auditors are enclosed herewith.

The results are also being uploaded on the Company's website at www.adaniports.com.

The presentation on operational & financial highlights for the quarter and nine months ended 31st December, 2020 is enclosed herewith and also being uploaded on our website.







 Press Release dated 9th February, 2021 on the Unaudited Financial Results (Standalone and Consolidated) of the Company for the quarter and nine months ended 31st December, 2020 is enclosed herewith.

Kindly take the same on your record.

Thanking you,

Yours faithfully,

For Adani Ports and Special Economic Zone Limited

Kamlesh Bhagia Company Secretary

Encl: a/a

CC:

INDIA INTERNATIONAL EXCHANGE (IFSC) LTD

1st Floor, Unit No. 101, The Signature, Building no. 13B, Road 1C, Zone 1, GIFT SEZ, GIFT City, Gandhinagar, Gujarat – 382355

Chartered Accountants 19th floor, Shapath-V S.G. Highway Ahmedabad-380 015 Gujarat, India

Tel: +91 79 6682 7300 Fax: +91 79 6682 7400

INDEPENDENT AUDITOR'S REVIEW REPORT ON REVIEW OF INTERIM CONSOLIDATED FINANCIAL RESULTS

TO THE BOARD OF DIRECTORS OF ADANI PORTS AND SPECIAL ECONOMIC ZONE LIMITED

- 1. We have reviewed the accompanying Statement of Consolidated Unaudited Financial Results of **ADANI PORTS AND SPECIAL ECONOMIC ZONE LIMITED** ("the Parent") and its subsidiaries (the Parent and its subsidiaries together referred to as "the Group"), and its share of the net profit/(loss) after tax and total comprehensive income/(loss) of its associate and joint ventures for the quarter and nine months ended December 31, 2020 ("the Statement") being submitted by the Parent pursuant to the requirement of Regulation 33 of the SEBI (Listing Obligations and Disclosure Requirements) Regulations, 2015, as amended.
- 2. This Statement, which is the responsibility of the Parent's Management and approved by the Parent's Board of Directors, has been prepared in accordance with the recognition and measurement principles laid down in the Indian Accounting Standard 34 "Interim Financial Reporting" ("Ind AS 34"), prescribed under Section 133 of the Companies Act, 2013 read with relevant rules issued thereunder and other accounting principles generally accepted in India. Our responsibility is to express a conclusion on the Statement based on our review.
- 3. We conducted our review of the Statement in accordance with the Standard on Review Engagements (SRE) 2410 "Review of Interim Financial Information Performed by the Independent Auditor of the Entity", issued by the Institute of Chartered Accountants of India (ICAI). A review of interim financial information consists of making inquiries, primarily of Parent's personnel responsible for financial and accounting matters, and applying analytical and other review procedures. A review is substantially less in scope than an audit conducted in accordance with Standards on Auditing specified under Section 143(10) of the Companies Act, 2013 and consequently does not enable us to obtain assurance that we would become aware of all significant matters that might be identified in an audit. Accordingly, we do not express an audit opinion.

We also performed procedures in accordance with the circular issued by the SEBI under Regulation 33(8) of the SEBI (Listing Obligations and Disclosure Requirements) Regulations, 2015, as amended, to the extent applicable.

- 4. The Statement includes the results of the Parent, subsidiaries, joint ventures and an associate as given in the Annexure to this report.
- 5. Based on our review conducted and procedures performed as stated in paragraph 3 above and based on the consideration of the review reports of the other auditors referred to in paragraph 7 below, nothing has come to our attention that causes us to believe that the accompanying Statement, prepared in accordance with the recognition and measurement principles laid down in the aforesaid Indian Accounting Standard and other accounting principles generally accepted in India, has not disclosed the information required to be disclosed in terms of Regulation 33 of the SEBI (Listing Obligations and Disclosure Requirements) Regulations, 2015, as amended, including the manner in which it is to be disclosed, or that it contains any material misstatement.



6. We draw attention to:

- (i) Note 8 to the Statement, regarding the management's assessment of property, plant and equipment of Rs. 11.29 crores and intangible assets of Rs. 1,047.70 crores, as at December 31, 2020 being considered recoverable based on the future operational plans and cash flows wherein the projections are made based on various judgements and estimates related to cargo traffic, port tariffs, inflation, discount rates and implications expected to arise from COVID-19 pandemic, wherein the actuals could vary, in case of Adani Murmugao Port Terminal Private Limited and Adani Kandla Bulk Terminal Private Limited and also considering the expected relaxation to be received for revenue share on store charge in case of Adani Murmugao Port Terminal Private Limited. Accordingly, for the reasons stated in the said Note, no provision towards impairment of carrying values of the aforesaid property, plant and equipment and intangible assets is considered necessary at this stage.
- (ii) Note 9 of the Statement, which describes the matter relating to delay in achievement of scheduled commercial operation date ("COD" i.e. December 03, 2019) of the development of international deep-water multipurpose seaport at Vizhinjam, Kerala (the "Project"), as stipulated under the relevant concession agreement ("Agreement") and status of notices issued by Adani Vizhinjam Port Private Limited ("AVPPL") to Government authorities to resolve disputes, differences thereof which led to delay in achieving scheduled COD, including notices to appoint arbitrator to resolve disputes through arbitration process, as at reporting date, detailed in the said note.

Our conclusion on the Statement is not modified in respect of these matters.

7. We did not review the interim financial results of 14 subsidiaries included in the consolidated unaudited financial results, whose interim financial results reflect total revenues of Rs. 1,882.33 crore and Rs. 4,237.64 crore for the quarter and nine months ended December 31, 2020 respectively, total net profit after tax of Rs. 702.89 crores and Rs. 1,682.57 crore for the quarter and nine months ended December 31, 2020 respectively and total comprehensive income of Rs. 702.63 crore and Rs. 1,682.06 crore for the quarter and nine months ended December 31, 2020 respectively, as considered in the Statement. The consolidated unaudited financial results also includes the Group's share of profit after tax of Rs. 63.23 crore and Rs. 144.62 crore for the quarter and nine months ended December 31, 2020 respectively and Total comprehensive income of Rs. 63.42 crore and Rs. 144.62 crore for the quarter and nine months ended December 31, 2020 respectively, as considered in the Statement, in respect of one associate and one joint venture, whose interim financial results have not been reviewed by us. These interim financial results have been reviewed by other auditors whose reports have been furnished to us by the Management and our conclusion on the Statement, in so far as it relates to the amounts and disclosures included in respect of these subsidiaries, joint venture and associate, is based solely on the reports of the other auditors and the procedures performed by us as stated in paragraph 3 above.

Certain of these subsidiaries are located outside India whose interim financial results have been prepared in accordance with accounting principles generally accepted in their respective countries and which have been reviewed by other auditors under generally accepted auditing standards applicable in their respective countries. The Parent's management has converted the interim financial results of such subsidiaries located outside India from accounting principles generally accepted in their respective countries to accounting principles generally accepted in India. We have



reviewed these conversion adjustments made by the Parent's management. Our report on the Statement, in so far as it relates to the amounts and disclosures included in respect of these subsidiaries located outside India is based on the report of other auditors and the conversion adjustments prepared by the management of the Parent and reviewed by us.

Our conclusion on the Statement is not modified in respect of these matters.

8. The consolidated unaudited financial results includes the interim financial results of 50 subsidiaries which have not been reviewed by their auditors, whose interim financial results total revenue of Rs. 34.52 crore and Rs. 116.65 crore for the quarter and nine months ended December 31, 2020 respectively, total loss after tax of Rs. 10.80 crore and Rs. 27.50 crore for the quarter and nine months ended December 31, 2020 respectively and total comprehensive loss of Rs. 10.83 crore and Rs. 27.56 crores for the quarter and nine months ended December 31, 2020, as considered in the Statement. The consolidated unaudited financial results also includes the Group's share of total loss after tax of Rs 0.07 crore and Rs. 0.31 crore for the quarter and nine months ended December 31, 2020, total comprehensive loss of Rs 0.07 crore and Rs. 0.31 crore for the quarter and nine months ended December 31, 2020, as considered in the Statement, in respect of one joint venture, based on their interim financial results which have not been reviewed by their auditors. According to the information and explanations given to us by the Management, these interim financial results are not material to the Group.

Our Conclusion on the Statement is not modified in respect of our reliance on the interim financial results certified by the Management.

For **DELOITTE HASKINS & SELLS LLP**

Chartered Accountants (Firm's Registration No. 117366W/W-100018)

S THASINS & SUNS & STATE OF THE STATE OF THE

Kartikeya Raval

Kartheya Kaval

Partner

(Membership No. 106189) UDIN: 21106189AAAABV7194

Ahmedabad, February 9, 2021

Annexure to Independent Auditor's Review Report

Sr. No.					
A	Parent				
1,.	Adani Ports and Special Economic Zone Limited				
В	Subsidiaries				
1.	Abbot Point Operations Pty Limited				
2.	Adani International Terminals Pte Limited				
3.	The Dhamra Port Company Limited				
4.	The Adani Harbour Services Limited (Formerly known as The Adani Harbour Services Private Limited)				
5.	Adani Vizhinjam Port Private Limited				
6.	Adani Hazira Port Limited ((Formerly known as Adani Hazira Port Private Limited)				
7.	Adani Petronet Dahej Port Private Limited				
8.	Adani Kattupalli Port Limited (Formerly known as Adani Kattupalli Port Private Limited)				
9.	Adani Murmugao Port Terminal Private Limited				
10.	Adani Kandla Bulk Terminal Private Limited				
11.	Adani Ennore Container Terminal Private Limited				
12.	Adani Logistics Limited				
13.	Adani Hospitals Mundra Private Limited				
14.	Adani Vizag Coal Terminal Private Limited				
15.	Adani Warehousing Services Private Limited				
16.	Dholera Infrastructure Private Limited				
17.	Madurai Infrastructure Private Limited				
18.	Karnavati Aviation Private Limited				
19.	Mundra International Airport Private Limited				
20.	Shanti Sagar International Dredging Limited (Formerly known as Shanti Sagar International Dredging Private Limited)				
21.	MPSEZ Utilities Limited (Formerly known as MPSEZ Utilities Private Limited)				
22.	Mundra International Gateway Terminal Private Limited				
23.	Adinath Polyfills Private Limited				
24.	Marine Infrastructure Developer Private Limited				
25.	Adani Bhavanapadu Port Private Limited				
26.	Adani Mundra Port Holdings Pte Limited				
27.	Mundra SEZ Textile And Apparel Park Private Limited				
28.	Adani Tracks Management Services Private Limited				
29.	Adani Pipelines Private Limited				
30.	Abbot Point Bulkcoal Pty Limited				
31.	Dholera Ports and Special Economic Zone Limited				
32.	Hazira Infrastructure Limited (Formerly known as Hazira Infrastructure Private Limited)				
33.	Blue Star Realtors Private Limited				
34.	Adani Mundra Port Pte. Limited				
35.	Adani Abbot Port Pte. Limited				
36.	Adani Yangon International Terminal Company Limited				
37.	Dermot Infracon Private Limited				
38.	Adani Agri Logistics Limited				
39.	Adani Agri Logistics (MP) Limited				
40.	Adani Agri Logistics (Harda) Limited				
41.	Adani Agri Logistics (Hoshangabad) Limited				
42.	Adani Agri Logistics (Satna) Limited				
43.	Adani Agri Logistics (Ujjain) Limited				
44.	Adani Agri Logistics (Dewas) Limited				
45.	Adani Agri Logistics (Katihar) Limited				
46.	Adani Agri Logistics (Kotkapura) Limited				
47.	Adani Agri Logistics (Kannauj) Limited				
48.	Adani Agri Logistics (Panipat) Limited				

Sr. No.	Name of Entities			
49.	Adani Agri Logistics (Raman) Limited			
50.	Adani Agri Logistics (Nakodar) Limited			
51.	Adani Agri Logistics (Barnala) Limited			
52.	Adani Agri Logistics (Bathinda) Limited			
53.	Adani Agri Logistics (Mansa) Limited			
54.	Adani Agri Logistics (Moga) Limited			
55.	Adani Agri Logistics (Borivali) Limited			
56.	Adani Agri Logistics (Dahod) Limited			
57.	Adani Agri Logistics (Dhamora) Limited			
58.	Adani Agri Logistics (Samastipur) Limited			
59.	Adani Agri Logistics (Darbhanga) Limited			
60.	Dhamra Infrastructure Private Limited			
61.	Adani Logistics Services Private Limited			
62.	Adani Noble Private Limited			
63.	Adani Forwarding Agent Private Limited			
64.	Adani Cargo Logistics Private Limited			
65.	Adani Logistics Infrastructure Private Limited			
66.	Bowen Rail Operation Pte. Limited			
67.	Bowen Rail Company Pty Limited			
68.	Adani Bangladesh Ports Private Limited			
69.	Adani Logistics International Pte Limited			
70.	Adani Krishnapatnam Port Limited (Formerly known as Krishnapatnam Port Company Limited) (w.e.f. October 1, 2020)			
71.	Navayuga Container Terminal Private Limited) (w.e.f. October 1, 2020)			
72.	Adani KP Agriwarehousing Private Limited (Formerly Known as Krishnapatnam Agriwarehousing Company Private Limited) (w.e.f. October 1, 2020)			
С	Joint Ventures			
1.	Adani CMA Mundra Terminal Private Limited			
2.	Adani International Container Terminal Private Limited			
3.	Adani NYK Auto Logistics Solutions Private Limited			
4.	Dhamra LNG Terminal Private Limited			
5.	Adani Total Private Limited			
6.	Total Adani Fuels Marketing Private Limited			
D	Associates			
1.	Snowman Logistics Limited (up to November 20, 2020)			

Adani Ports and Special Economic Zone Limited

Registered Office : "Adani Corporate House", Shantigram, Near Vaishno Devi Circle, S. G. Highway, Khodiyar, Ahmedabad-382421

CIN: L63090GJ1998PLC034182

Phone: 079-26565555, Fax 079-25555500, E-mail: investor.apsezl@adani.com, Website: www.adaniports.com



CONSOLIDATED UNAUDITED FINANCIAL RESULTS FOR THE QUARTER AND NINE MONTHS ENDED DECEMBER 31, 2020

(₹ in crore)

-						(₹ in crore)	
Sr.		- 1	Quarter Ended			ths Ended	Year Ended
No.	Particulars	December 31,	September 30,	December 31,	December 31,	December 31,	March 31,
VO,		2020	2020	2019	2020	2019	2020
1	I		Unaudited		Unau	dited	Audited
11	Income a. Revenue from Operations	3,746.49	2002 52	2.001.05	0.042.70	0.547.50	44 470
	b. Gain arising from infrastructure development at	3,746.49	2,902,52	2,901.95	8,941.70	8,517.58	11,438.77
	Dhamra LNG Terminal (refer note 13)	100	*	434.30	8	434.30	434.30
	· · ·	7745 40					
	Total	3,746.49	2,902.52	3,336.25	8,941.70	8,951.88	11,873.07
	c. Other Income Total Income	528.30 4,274.79	520.64	494.18	1,505.71	1,422.37	1,861.35
. 1		4,2/4./9	3,423.16	3,830.43	10,447.41	10,374.25	13,734.42
2	Expenses						
	a. Operating Expenses	916.28	750.85	767.91	2,273.62	2,175.09	3,097.26
	b. Employee Benefits Expense	160.70	147.00	128.11	448.07	395.86	546.52
- 1	c. Finance Costs	577.00	400.00	467.07		V 1999	
	- Interest and Bank Charges	573.88	488.08	467.07	1,485.49	1,487.73	1,950.64
- 1	- Derivative Loss/(Gain) (net)	38.38 594.06	68.94	0.21	136.62	(42.76)	(137.50)
- 1	d. Depreciation and Amortisation Expense		461.82	429.67	1,510,55	1,230.73	1,680.28
	e. Foreign Exchange (Gain)/Loss (net) f. Other Expenses	(206.19) 181.51	(448.03)	145.38	(691.29)		1,626.38
	Total Expenses		154.12	153.05	523.58	459.56	663.90
3	Profit before share of profit/(loss) from joint	2,258.62	1,622.78	2,091.40	5,686.64	6,328.30	9,427.4B
٦ [ventures and associates, exceptional items	2,016.17	1,800.38	1,739.03	4,760.77	4,045.95	4,306.94
- 1	and tax (1-2)						
4	* *	(7.67)	(2.00)	(0.56)	(2.04)	(0.47)	
4	Share of profit/(loss) from joint ventures and	(3.67)	(2.86)	(0.16)	(7.81)	(0.13)	(4.39)
5	associates (net)	0.040.50	4	4			
	Profit before exceptional items and tax (3+4)	2,012.50	1,797.52	1,738.87	4,752.96	4,045.82	4,302.55
6	Exceptional items (refer note 14)	34	*	S#0	*	(58.63)	(58.63
7	Profit before tax (5+6)	2,012.50	1,797.52	1,738.87	4,752.96	3,987.19	4,243.92
8	Tax Expense/(Credit) (net) (refer note 7)	435.97	403.83	382.44	1,024.91	542.87	459.39
	- Current Tax	394.87	441.52	270.36	1,030.67	776.99	707.49
- 1	- Deferred Tax	50.14	(0.02)	134.26	69.20	(156.00)	(144.60)
_	- Tax (credit) under Minimum Alternate Tax (MAT)	(9.04)	(37.67)	(22.18)	(74.96)	(78.12)	(103.50
9	Profit for the period/year (7-8)	1,576.53	1,393.69	1,356.43	3,728.05	3,444.32	3,784.53
	Attributable to:						
- 1	Equity holders of the parent	1,561.47	1,387.00	1,352.17	3,706.49	3,428.74	3,763.13
	Non-controlling interests	15.06	6.69	4.26	21.56	15.58	21.40
10	Other Comprehensive Income						
	Items that will not be reclassified to profit or loss	(4.67)	()	4			
	- Re-measurement (loss)/gain on defined benefit	(1.67)	(2.71)	(0.71)	(4.94)	(1.92)	(2.46
	plans (net of tax)						
- 1	- Net Gain on FVTOCI Equity Securities (net of tax)	(18.33)	\$1	5	(18.33)		10.51
	Items that will be reclassified to profit or loss						
	- Exchange differences on translation of foreign	0.76	17.01	16.37	26.84	11.93	40,69
	operations						
- 1	- Effective portion of gain and loss on	€	ş:	16.18	20	5	
- 1	designated portion of hedging instruments in a			140,4	-	200	2000
	cash flow hedge					· .	
	- Share in other comprehensive income of joint	3.43	0.74		(8.29)		(12.12
	venture (net of tax)	5.45	0.74	472	(0.23)		(12:12
- 1	Total Other Comprehensive Income (net of tax)	(15.81)	15.04	71.04	(4.70)	40.04	
- 1	Attributable to:	(15.01)	15.04	31.84	(4.72)	10.01	36.62
		(15.04)	15.04	74.04	(4.70)		
- 1	Equity holders of the parent	(15.81)	15.04	31.84	(4.72)	10.01	37.06
	Non-controlling interests		*		*3	i.e.	(0.44
11	Total Comprehensive Income for the period/year	1,560.72	1,408.73	1,388.27	3,723.33	3,454.33	3,821.15
	Attributable to:						
	Equity holders of the parent	1,545.66	1,402.04	1,384.01	3,701.77	3,438.75	3,800.19
	Non-controlling interests	15.06	6.69	4.26	21.56	15.58	20.96
2 1	Paid-up Equity Share Capital (Face value of ₹ 2 each)	406.35	406.35	406.35	406.35		
	Other Equity excluding Revaluation Reserves as at	400,55	400,35	400.33	400.35	406,35	406.35
	March 31						25,217.14
- 11	Earnings per Share - (Face value of ₹ 2 each)	7.50	6.03		40.04	40.00	
		7.69	6.83	6.66	18.24	16.66	18.35
	Basic and Diluted (in ₹) (Not Annualised for the		1				







Notes

- 1 The aforesaid consolidated financial results have been reviewed by the Audit Committee and approved by the Board of Directors at their meetings held on February 09, 2021.
- 2 The Statutory Auditors have carried out limited review of Consolidated Financial Results of the Company for the quarter and nine months ended December 31, 2020
- 3 The listed Non-Convertible Debentures of the Company aggregating to ₹ 8,156 crore as on December 31, 2020 (₹ 5,166 crore as on March 31, 2020) are secured by way of first pari passu charge on certain identified property, plant and equipment and intangible assets of the Company and its certain subsidiaries whereby value of underlying assets exceeds hundred percent of the principal amount of the said debentures.
- 4 The Group's management has made assessment of likely impact from the COVID-19 pandemic on business and financial risks based on internal and external sources. The Group has also considered the possible effects of COVID-19 on the carrying amounts of its assets and debt covenants using reasonably available information, estimates and judgments and has determined that none of these balances require a material adjustment to their carrying values.
 - Other Expenses for the nine months ended December 31, 2020 includes contributions of ₹ 80 crore towards COVID-19 pandemic.
- 5 Consolidated Segment wise Revenue, Results, Assets and Liabilities :

(₹ in crore)

		Quarter Ended		Nine Months Ended		Year Ended	
Sr.	Particulars	December 31,	September 30,	December 31,	December 31,	December 31,	March 31,
No.	Politiculais	2020	2020	2019	2020	2019	2020
			Unaudited		Unaudited		Audited
1	Segment Income						
	a. Port and SEZ activities	3,475.21	2,645.07	3,082.37	8,182.89	8,130.10	10,741.32
	b. Others	326,28	297.43	283.56	883.29	927.24	1,270.14
	Sub-Total	3,801.49	2,942.50	3,365.93	9,066.18	9,057.34	12,011.46
	Less: Inter Segment Revenue	55.00	39.98	29.68	124.48	105.46	138,39
	Total	3,746.49	2,902.52	3,336.25	8,941.70	8,951.88	11,873.07
ii	Segment Results						
	a. Port and SEZ activities	1,911.54	1,408.90	1,898.98	4,310.74	4,608.08	5,819.89
	b. Others	4.02	(8.95)	(13.89)	(10.30)	108.31	97.98
	Sub-Total	1,915.56	1,399.95	1,885.09	4,300.44	4,716.39	5,917.87
	Less: Finance Costs	612.26	557.02	467.28	1,622.11	1,444.97	1,813,14
	Add: Interest Income	412.84	474.70	444.89	1,319.17	1,293.66	1,669.74
	Add: Other unallocable Income / (Expenditure) (Net)	296.36	479.89	(123.83)	755.46	(577.89)	(1,530.55
	Profit Before Tax	2,012.50	1,797.52	1,738.87	4,752.96	3,987.19	4,243.92
iii	Segment Assets						
	a. Port and SEZ activities	57,096.60	60,159.96	45,635.32	57,096.60	45,635.32	52,112,35
	b. Others	3,761.07	3,744.55	3,620.49	3,761.07	3,620.49	3,738.55
	Sub-Total	60,857.67	63,904.51	49,255.81	60,857.67	49,255.81	55,850.90
	c. Unallocable	21,036.28	7,559.85	17,073.22	21,036.28	17,073.22	6,352.77
	Total Assets	81,893.95	71,464.36	66,329.03	81,893.95	66,329.03	62,203.67
iv	Segment Liabilities						
	a. Port and SEZ activities	5,406.98	5,115.38	4,069.87	5,406,98	4,069.87	5,324,47
	b. Others	320.92	309.98	340.10	320.92	340.10	323.81
	Sub-Total	5,727.90	5,425.36	4,409.97	5,727.90	4,409.97	5,648.28
	c. Unallocable	45,658.27	38,033.30	35,665.56	45,658.27	35,665.56	30,712.31
	Total Liabilities	51,386.17	43,458.66	40,075.53	51,386.17	40,075.53	36,360.59

- a. Port and SEZ activities includes developing, operating and maintaining the Ports services, Ports related Infrastructure development activities and development of infrastructure at contiguous Special Economic Zone.
- b. Others in the segment information represents mainly logistics, transportation and utility business.
- The Company had entered into preliminary agreement dated September 30, 2014 with a party for development and maintenance of Liquefied Natural Gas ("LNG") terminal infrastructure facilities at Mundra ("the LNG Project").

 During the previous year ended March 31, 2020, due to the disputes between the Company and Customer with respect to construction, operation and maintenance of the LNG Project, Interim Settlement and Arbitration Agreement dated December 24, 2019 was executed. Pursuant thereto, ₹ 666 crore has been received and arbitration has been invoked by the Company. On July 08, 2020, the Company has filed its claim before Arbitral Tribunal. During the current quarter, on October 07, 2020, the customer has also filed counter claim before Arbitral Tribunal. Pending further developments, no revenue or expenses have been recorded till December 31, 2020.
- 7 During the previous year, pursuant to the Taxation Law (Amendment) Act, 2019 passed by Government of India, the Group re-measured the outstanding deferred tax liability that is expected to be reversed in the future at 22% plus applicable surcharge and cess. Accordingly, an amount of ₹ 304.32 crore and ₹ 14.82 crore was written back in the Consolidated Statement of Profit and Loss and Other Equity in nine months ended December 31, 2019 and year ended March 31, 2020.
- The management has carried out detailed cash flow projections over the period of the concession agreement in determining the recoverable value of the Property, Plant and Equipment and Intangible Assets comprising of service concession rights in accordance with Ind AS 36, Impairment of Assets in case of Adani Kandla Bulk Terminal Private Limited ("AKBTPL") and Adani Murmugao Port Terminal Private Limited ("AMPTPL"). AKBTPL has received relaxation in the form of rationalisation on revenue share on storage Income from the authorities in accordance with guidelines from Ministry of Shipping ("MoS"). AMPTPL has received relief in terms of rationalised tariff on storage charges from authorities for financial year 2019-20. In developing cash flow projections, the management has considered the benefit arising from the relaxation received / expected to be received from the authorities in form of rationalisation of revenue share from storage income in accordance with guidelines issued by Ministry Of Shipping in Financial Year 2019-20. The Management has made various estimates relating to cargo traffic, port tariffs, inflation, discount rates, revenue share on income etc. which are reasonable over the entire concession period. On a careful evaluation of the aforesaid factors, the Management of the Company has concluded that the recoverable amount of Property, Plant and Equipment and Intangible Assets is higher than their carrying amounts as at December 31, 2020. Hence, no provision for impairment is considered necessary at this stage. The eventual outcome of the impact of the global health pandemic as well as the actual cargo traffic and port tariffs, considering the long period, may be different from those estimated as on the date of approval of these financial results.



ma



Adani Vizhinjam Port Private Limited ("AVPPL"), a wholly owned subsidiary of the Company was awarded Concession Agreement ("CA") dated August 17, 2015 by Government of Kerala for development of Vizhinjam International Deepwater Multipurpose Seaport ("the Project"). In terms of the CA, the scheduled Commercial Operation Date ("COD") of the Project was December 03, 2019 extendable to August 30, 2020 with certain conditions. As at reporting date, the Project development is still in progress although COD date is past due in terms of CA. AVPPL has made several representations to Vizhinjam International Sea Port Limited ("VISL", the Implementing Agency on behalf of the Government) and Department of Ports, Government of Kerala in respect of difficulties faced by the AVPPL during past two years including reasons attributable to the government authorities and Force Majeure events such as Okhi Cyclone, High Waves National Green Tribunal Order and COVID 19 pandemic etc. which led to delay in development of the project and AVPPL not achieving COD.

Considering the above reasons and authorities' rights to terminate the CA on completion of extendable COD date, AVPPL issued a Notice of Disputes to Secretary and Principle Secretary of Ports, Government of Kerala under Clause 45.1 of the CA on July 26, 2020 followed by a Notice of Conciliation on August 04, 2020 under Clause 45.2 of the CA. Pending outcome of said Notices to the authorities, AVPPL then issued a Notice of Arbitration on November 07, 2020 in terms of Clause 45.3 of the CA. As at reporting date, on AVPPL's representation to International Centre for Alternative Dispute Resolution (ICADR), on February 05, 2021, the Government of Kerala has appointed arbitrator on behalf of the Authority in the arbitration case related to the Project in terms of Clause 45.3 of the CA and the matter is presently subjudice.

Pending resolution of disputes with the authorities, the Authority has right to take certain adverse action including termination of the Concession Agreement and levying liquidated damages at a rate of 0.1% of the amount of performance security for each day of delay in project completion in terms of the CA, AVPPL has been continuing to develop the Project. Management is of the opinion that AVPPL is committed to continue to develop the Project and matters stated above will get resolved following appropriate course of action in terms of the dispute resolution mechanism stated in the CA, accordingly for the reasons stated above, presently there is no impact of the disputes which is required to be considered in the financial results.

- 10 As on March 31, 2020. Adami Logistics Limited ("ALL"), a wholly owned subsidiary of Adami Ports and Special Economic Zone Limited ("APSEZL") held 26% shareholding in Snowman Logistics Limited ("Snowman") and was accounted as Associate. During the quarter ended on December 2020, ALL disposed off 22.09% shareholding in Snowman. Accordingly, Snowman ceased to be an associate entity of the Group. The balance investments in Snowman as at December 31, 2020 is accounted for at FVTOCI in accordance with the applicable Accounting Standards.
- 11 The Code on Wages, 2019 and Code of Social Security, 2020 ("the Codes") relating to employee compensation and post-employment benefits that received Presidential assent and the related rules thereof for quantifying the financial impact have not been notified. The Group will assess the impact of the Codes when the rules are notified and will record any related impact in the period the Codes become effective.
- 12 During current quarter, the group has completed the acquisition of 75% stake In Adam Krishnapatnam Port Limited ("AKPL") (Formerly known as Krishnapatnam Port Company Limited) and obtained the control on October 01, 2020 from its erstwhile promoters with equity consideration of ₹ 3,395 crore. The combined enterprise value of AKPL including business assets is ₹ 12,000 crore. Further, Group is in the process of making a final determination of fair values of the identified assets and liabilities for the purpose of purchase price allocation. Pending this, the business combination has been accounted based on provisional fair valuation report. The results of the current quarter and nine months ended on December 31, 2020 are not comparable with those of the corresponding periods included in the aforesaid statement due to the said acquisition.
- 13 During the quarter and nine months ended on December 31, 2019, on fulfilment of condition precedent of the agreement dated April 29, 2019 between Total Holdings SAS and the Group; the Group has recorded fair value gain of ₹ 434.30 crore, arising from infrastructure development of Port and LNG infrastructure at Dhamra, from erstwhile subsidiary Dhamra LNG Terminal Private Limited.
- 14 During the previous year, Adani Murmugao Port Terminal Private Limited ("AMPTPL") had provided ₹ 58.63 crore as provision for revenue share on deemed storage income based on our best estimates, pending conclusion of AMPTPL's arbitration with Murmugao Port Trust ("MPT") for recovery of revenue share on deemed storage income. The same is shown under exceptional item in the nine months ended December 31, 2019 and previous year ended March 31, 2020.
- During the current quarter, the group has received notice from one of the port trust authority, relating to royalty on deemed storage income for ₹ 41.40 crore. The Group is in the process of requesting to extend the relief of rationalised tariff retrospectively, available under guidelines issued by Ministry of Shipping dated July 11, 2018. Considering such rationalisation request and contractual recourse from customer, no additional provision has been considered necessary.
- During the previous quarter, Adani Ennore Container Terminal Private Limited ("AECTPL" or the subsidiary company) has received notice from Kamarajar Port Limited ("KPL") relating to delay in completion of a milestone of Phase II, levying liquidated damages of ₹ 29.60 crore. AECTPL sought for injunction from Hon'ble High Court of Madras and per its direction, initiated arbitration and deposited ₹ 10 crore without prejudice and subject to outcome of mediation and other such remedies available in the concession agreement. The matter is under arbitration and both parties have appointed arbitrators as well as the presiding arbitrator as referred by the Hon'ble High Court of Madras. The management is confident that there should be no such levy and has contested the same attributing the delay in Phase II commencement were due to reasons beyond control of AECTPL including but not limited to delays in Phase I Project (including Force Majeure events of Cyclone Vardha), delay by the Concessioning Authority in appointing an Independent Engineer for Phase II Project, allocation of land, issuance of Phase I completion certificate, etc. Considering above, no provision of the liquidated damages claimed by KPL has been considered necessary at this stage. Both the partles have filled the claim with arbitrators and the matter is sub judice.
- Adani Vizag Coal Terminal Private Limited ("AVCTPL"), a subsidiary of the Company is engaged in Port services under concession from one of the port trust authorities of the Government of India. During the current quarter, on October 03, 2020, AVCTPL has received the consultation notice for shortfall in Minimum Guarantee Cargo (MGC) from Visakhapatnam Port Trust ("VPT"). In response to the said letter, AVCTPL contested the said consultation notice on the grounds that the consultation notice is not valid since notified force majeure event due to COVID-19 pandemic was still under continuances. Also since the force majeure event has exceeded 120 days, AVCTPL has initiated termination on mutual consent as per right under the concession agreement. VPT has also issued the counter termination and the matter is under arbitration.
- 18 Subsequent to the reporting date, the Company has issued USD 500 million US Dollars Note with fixed interest of 3.10% p.a. payable half yearly and due for repayment in February 2031, to fund the Tender Offer for purchase and redemption of Notes due in January 2022.



m



19 Key Numbers of Standalone Financial Results of the Company are as under : (₹ in crore) Quarter Ended Nine Months Ended Year Ended Sr. December 31, December 31, September 30, December 31, December 31, March 31, **Particulars** No. 2020 2020 2019 2020 2019 2020 Unaudited Unaudited Audited Revenue from Operations 1,305.18 1,081.96 1,182.76 3,458.23 3,184.86 4,643.28 ii Profit Before Tax 944.24 1,058.35 661.50 2,434.33 1,636.20 2,031.73 iii Profit After Tax 622.55 695.72 458.93 1,604.85 1,433.96 1,934.25

The Standalone Financial results are available at the Company's website www.adaniports.com and on the website of the stock exchanges

www.bseindia.com and www.nseindia.com.

Cation Pur

Place: Ahmedabad Date: February 09, 2021 SWOZ SWOZOW SON SWOOD SW

For and on behalf of the Board of Directors

Chairman & Managing Director

mo

Chartered Accountants 19th floor, Shapath-V S.G. Highway Ahmedabad-380 015 Gujarat, India

Tel: +91 79 6682 7300 Fax: +91 79 6682 7400

INDEPENDENT AUDITOR'S REVIEW REPORT ON REVIEW OF INTERIM STANDALONE FINANCIAL RESULTS

TO THE BOARD OF DIRECTORS OF ADANI PORTS AND SPECIAL ECONOMIC ZONE LIMITED

- We have reviewed the accompanying Statement of Standalone Unaudited Financial Results of ADANI PORTS AND SPECIAL ECONOMIC ZONE LIMITED ("the Company"), for the quarter and nine months ended December 31, 2020 ("the Statement"), being submitted by the Company pursuant to the requirement of Regulation 33 of the SEBI (Listing Obligations and Disclosure Requirements) Regulations, 2015, as amended.
- 2. This Statement, which is the responsibility of the Company's Management and approved by the Company's Board of Directors, has been prepared in accordance with the recognition and measurement principles laid down in the Indian Accounting Standard 34 "Interim Financial Reporting" ("Ind AS 34"), prescribed under Section 133 of the Companies Act, 2013 read with relevant rules issued thereunder and other accounting principles generally accepted in India. Our responsibility is to express a conclusion on the Statement based on our review.
- 3. We conducted our review of the Statement in accordance with the Standard on Review Engagements (SRE) 2410 'Review of Interim Financial Information Performed by the Independent Auditor of the Entity', issued by the Institute of Chartered Accountants of India (ICAI). A review of interim financial information consists of making inquiries, primarily of the Company's personnel responsible for financial and accounting matters, and applying analytical and other review procedures. A review is substantially less in scope than an audit conducted in accordance with Standards on Auditing specified under section 143(10) of the Companies Act, 2013 and consequently does not enable us to obtain assurance that we would become aware of all significant matters that might be identified in an audit. Accordingly, we do not express an audit opinion.
- 4. Based on our review conducted as stated in paragraph 3 above, nothing has come to our attention that causes us to believe that the accompanying Statement, prepared in accordance with the recognition and measurement principles laid down in the aforesaid Indian Accounting Standard and other accounting principles generally accepted in India, has not disclosed the information required to be disclosed in terms of Regulation 33 of the SEBI (Listing Obligations and Disclosure Requirements) Regulations, 2015, as amended, including the manner in which it is to be disclosed, or that it contains any material misstatement.

5. We draw attention to:

(i) Note 8 to the Statement regarding the management's assessment of its investment of Rs. 115.89 crores and outstanding loans aggregating Rs. 427.22 crores (including accrued interest of Rs. 21.21 crore) in Adani Murmugao Port Terminal Private Limited ("AMPTPL") and investment of Rs. 120.05 crores and outstanding loans aggregating Rs. 1,330.09 crores (including interest accrued Rs. 66.07 Crores) in Adani Kandla Bulk Terminal Private Limited ("AKBTPL"), as at December 31, 2020, subsidiaries of the Company, being considered



recoverable based on the various judgements and estimates related to cargo traffic, port tariffs, inflation, discount rates, implications expected to arise from COVID-19 pandemic, and operational benefits over the balance concession period to determine the cashflows for AMPTPL and AKBTPL and receipt of future relaxation of revenue share in case of AMPTPL. Accordingly, for the reasons stated in the said Note, no provision towards impairment of carrying values of the aforesaid investments and loans is considered necessary at this stage.

(ii) Note 9 of the Statement which describes a matter relating to delay in achievement of scheduled Commercial Operational Date ("COD" i.e. December 03, 2019) in terms of the Concession Agreement for the development of international deep-water multipurpose seaport being constructed by a wholly owned subsidiary, Adani Vizhinjam Port Private Limited ("AVPPL"), at Vizhinjam, Kerala and status of notices issued by AVPPL to Government authorities to resolve disputes, difference thereof which led to delay in achieving scheduled COD, including notices to appoint arbitrator to resolve disputes through arbitration process, as at reporting date, detailed in the said note.

Our conclusion on the Statement is not modified in respect of these matters.

SKINS

For **DELOITTE HASKINS & SELLS LLP**

Chartered Accountants

(Firm's Registration No. 117366W/W-100018)

Kartikeya Karal

Kartikeya Raval (Partner)

(Membership No. 106189) UDIN: 21106189AAAABU6710

Ahmedabad, February 9, 2021

ADANI PORTS AND SPECIAL ECONOMIC ZONE LIMITED

Registered Office : Adani Corporate House, Shantigram, Near Vaishno Devi Circle, S.G.Highway, Khodiyar, Ahmedabad-382421







19,458.82

9.43

6.97

STANDALONE UNAUDITED FINANCIAL RESULTS FOR THE QUARTER AND NINE MONTHS ENDED DECEMBER 31, 2020

(₹ in crore) Quarter Ended Nine Months Ended Year Ended Sr December 31, September 30. December 31. December 31, December 31. March 31, **Particulars** Nο 2020 2020 2019 2020 2019 2020 Unaudited Unaudited Audited Income Revenue from Operations 1.305.18 1,081.96 1.182.76 3 184 86 3.458.23 4,643.28 b. Other Income 611.77 597.67 559.26 1.787.98 1,703.76 2,902.97 Total Income 1.916.95 1.679.63 1,742.02 4.972.84 5,161.99 7,546.25 2 Expenses a. Operating Expenses 274 74 230.62 254.19 681.26 741.08 1,067.44 b. Employee Benefits Expense 60.92 60.20 53.40 179.50 169.98 224.61 c. Finance Costs - Interest and Bank Charges 575.83 494.95 449.80 1,529.63 1.412.80 1.878.55 - Derivative Loss / (Gain) (net) 38.37 68.95 0.39 136.19 (32.26)(126.67)d. Depreciation and Amortisation Expense 155.92 155,70 137.45 465.91 397.18 553.29 e. Foreign Exchange (Gain) / Loss (net) (214.83)(464.30)123.04 (730.47)605.56 1,581.71 f. Other Expenses 81.76 75.16 62.25 276.49 231.45 335.59 Total Expenses 972.71 621.28 1.080.52 2,538,51 3,525.79 5.514.52 Profit before Tax (1-2) 944,24 1.058.35 661.50 2,434.33 1,636.20 2,031.73 Tax Expense (net) 4 321.69 362.63 202.57 829.48 202,24 97.48 - Current Tax 311.29 358.81 181.63 802.42 495.84 367.25 - Deferred Tax (refer note 7) 10.40 3.82 20.94 27.06 (293.60)(269.77)Profit for the period / year (3-4) 622.55 695.72 458.93 1,604.85 1,433.96 1.934.25 Other Comprehensive Income ltems that will not be reclassified to profit or loss: -Re-measurement loss on defined benefit plans (1.08)(1.91)(0.23)(3.23)(0.66)(0.93)(net of tax) -Net Gains on FVTOCI Equity Securities 12.24 (net of tax) Total Other Comprehensive Income (net of tax) (1.08)(1.91)(0.23)(3.23)(0.66)11,31 Total Comprehensive Income for the period / 621.47 693.81 458.70 1.601.62 1,433.30 1,945.56 year (5+6) 8 Paid-up Equity Share Capital (Face Value of ₹ 2 406.35 406.35 406.35 406.35 406.35 406.35

Notes

each)

March 31st

quarter and nine months)

9

10

1 The aforesaid standalone results have been reviewed by the Audit Committee and approved by the Board of Directors at their meeting held on February 09, 2021.

3.42

2.26

7.90

- 2 The Statutory Auditors have carried out limited review of Standalone Financial Results of the Company for the quarter and nine months ended December 31, 2020.
- 3 The listed Non-Convertible Debentures of the Company aggregating to ₹ 8,156 crore as on December 31, 2020 (₹ 5,166 crore as on March 31, 2020) are secured by way of first pari passu charge on certain identified property, plant and equipment and intangible assets of the Company and its certain subsidiaries whereby value of underlying assets exceeds hundred percent of the principal amount of the said debentures.
- 4 The Company's management has made assessment of likely impact from the COVID-19 pandemic on business and financial risks based on internal and external sources. The Company has also considered the possible effects of COVID-19 on the carrying amounts of its assets and debt covenants using reasonably available information, estimates and judgments and has determined that none of these balances require a material adjustment to their carrying values.
 - Other Expenses for the nine months ended December 31, 2020 includes contributions of ₹ 60 crore towards COVID-19 pandemic.

3.06

5 The Company is primarily engaged in one business segment, namely developing, operating and maintaining the Ports Services and Ports related Infrastructure development activities at Special Economic Zone at Mundra, as determined by the chief operating decision maker in accordance with Ind-AS 108 "Operating Segments".



Other Equity excluding revaluation reserve as at

Basic and Diluted (in ₹) (Not Annualised for the

Earnings per Share (Face Value of ₹ 2 each)





- 6 The Company had entered into preliminary agreement dated September 30, 2014 with a party for development and maintenance of Liquefied Natural Gas ("LNG") terminal infrastructure facilities at Mundra ("the LNG Project").
 - During the previous year ended March 31, 2020, due to the disputes between the Company and Customer with respect to construction, operation and maintenance of the LNG Project, Interim settlement and Arbitration Agreement dated December 24, 2019 was executed. Pursuant thereto, ₹ 666 crore has been received and arbitration has been invoked by the Company. On July 08, 2020, the Company has filed its claim before Arbitral Tribunal. During the current quarter, on October 07, 2020, the customer has also filed counter claim before Arbitral Tribunal. Pending further developments, no revenue or expenses has been recorded till December 2020.
- 7 During the previous year, pursuant to the Taxation Law (Amendment) Act, 2019 passed by Government of India, the Company re-measured the outstanding deferred tax liability that is expected to be reversed in future at 22% plus applicable surcharge and cess. Accordingly, an amount of ₹ 318.60 crore and ₹ 14.82 crore was written back in the Statement of Profit and Loss and Other Equity respectively in nine months ended December 31, 2019 and year ended March 31, 2020.
- 8 The carrying amounts of long-term investments in equity shares of wholly owned subsidiary companies viz. Adani Kandla Bulk Terminal Private Limited ("AKBTPL") and Adani Murmugao Port Terminal Private Limited ("AMPTPL") aggregates to ₹ 235.94 crore as at December 31, 2020 and long term loans include loans given to AKBTPL and AMPTPL aggregating to ₹ 1757.31 crore (including interest accrued ₹ 87.28 crore) as at December 31, 2020. The said individual subsidiary companies have incurred losses in the recent years and individually have negative net worth which aggregate ₹ 782.75 crore as at December 31, 2020. The Company has been providing financial support to these entities to meet its financial obligations, as and when required in the form of loans, which are recoverable at the end of the concession period associated with these subsidiaries. AKBTPL has received relaxation in the form of rationalisation on revenue share on storage income from the Port Trust in accordance with guidelines from Ministry of Shipping ("MoS") in financial year 2018-19. During current year, AMPTPL has also received similar relief in terms of rationalised tariff on storage charges from the authorities for financial year 2019-20.

The Company has determined the recoverable amounts of its investments and loans in these subsidiaries as at December 31, 2020 by considering a discounted cash flow model. Such determination is based on significant estimates 8 judgements to be made by the management as regards the benefits of the rationalisation of revenue share on storage income received / expected to be received, cargo traffic, port tariffs, inflation, discount rates which have been considered over the remaining concession period and are considered reasonable by the Management. On a careful evaluation of the aforesaid factors, the Company's management has concluded that no provision for impairment in respect of such investments and loans is considered necessary at this stage.

Adani Vizhinjam Port Private Limited ("AVPPL"), a wholly owned subsidiary of the Company was awarded Concession Agreement ("CA") dated August 17, 2015 by Government of Kerala for development of Vizhinjam International Deepwater Multipurpose Seaport ("the Project"). In terms of the CA, the scheduled Commercial Operation Date ("COD") of the Project was December 03, 2019 extendable to August 30, 2020 with certain conditions. As at reporting date, the Project development is still in progress although COD date is past due in terms of CA, AVPPL has made several representations to Vizhinjam International Sea Port Limited ("VISL", the Implementing Agency on behalf of the Government) and Department of Ports, Government of Kerala in respect of difficulties faced by AVPPL during past two years including reasons attributable to the government authorities and Force Majeure events such as Okhi Cyclone, High Waves National Green Tribunal Order and COVID 19 pandemic etc. which led to delay in development of the project and AVPPL not achieving COD.

Considering the above reasons and authorities' rights to terminate the CA on completion of extendable COD date, AVPPL issued a Notice of Disputes to Secretary and Principle Secretary of Ports, Government of Kerala under Clause 45.1 of the CA on July 26, 2020 followed by a Notice of Conciliation on August 04, 2020 under Clause 45.2 of the CA. Pending outcome of said Notices to the authorities, AVPPL then issued a Notice of Arbitration on November 07, 2020 in terms of Clause 45.3 of the CA. As at reporting date, on AVPPL's representation to International Centre for Alternative Dispute Resolution (ICADR), on February 05, 2021, the Government of Kerala has appointed arbitrator on behalf of the Authority in the arbitration case related to the Project in terms of Clause 45.3 of the CA and the matter is presently subjudice.

Pending resolution of disputes with the authorities, the Authority has right to take certain adverse action including termination of the Concession Agreement and levying liquidated damages at a rate of 0.1% of the amount of performance security for each day of delay in project completion in terms of the CA, AVPPL has been continuing to develop the Project. Management is of the opinion that AVPPL is committed to continue to develop the Project and matters stated above will get resolved following appropriate course of action in terms of the dispute resolution mechanism stated in the CA, accordingly for the reasons stated above, presently there is no impact of the disputes which is required to be considered in the financial results.

- 10 The Code on Wages, 2019 and Code of Social Security, 2020 ("the Codes") relating to employee compensation and post-employment benefits that received Presidential assent and the related rules thereof for quantifying the financial impact have not been notified. The Company will assess the impact of the Codes when the rules are notified and will record any related impact in the period the Codes become effective.
- During current quarter, the Company has completed the acquisition of 75% stake in Adani Krishnapatnam Port Limited ("AKPL"), (Formerly known as Krishnapatnam Port Company Limited) and obtained the control on October 01, 2020 from its erstwhile promoters with equity consideration of ₹ 3,395 crore. The combined enterprise value of AKPL including business assets is ₹ 12,000 crore.
- 12 Subsequent to the reporting date, the Company has issued USD 500 million, US Dollars Note with fixed interest of 3.10% p.a. payable half yearly and due for repayment in February 2031, to fund the Tender Offer for purchase and redemption of Notes due in January 2022.

Place : Ahmedabad Date : February 09, 2021 TO ALL MANAGEMENT OF THE PROPERTY OF THE PROPE

ONE STANDARD TO THE STANDARD T

For and on behalf of the Board of Directors

Gautam S Adani Chairman & Managing Director

Chan



Adani Ports and SEZ Limited

Operational and Financial Highlights

Q3 FY21

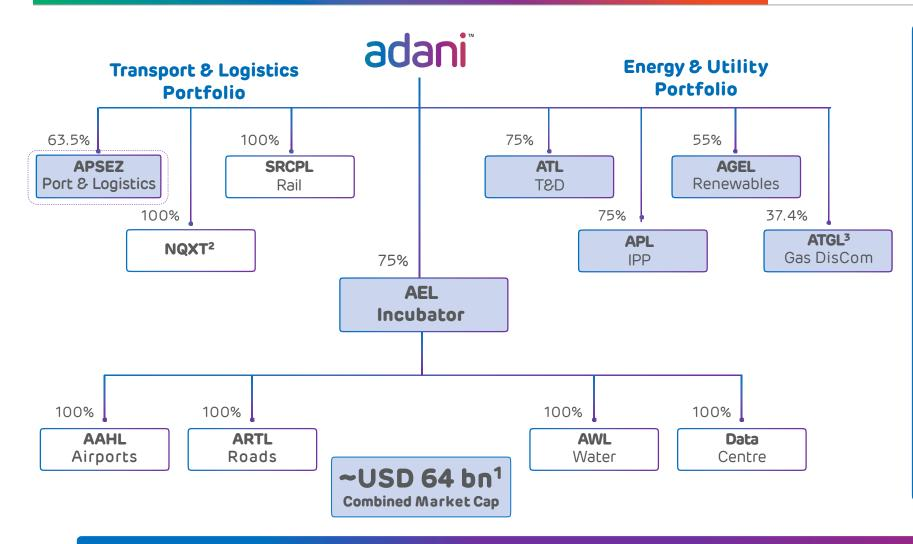
Contents



- Group profile
- Company profile
- Operational highlights
- Financial highlights
- **■** ESG, CSR
- Outlook
- **G** Annexures

Adani Group: A world class infrastructure & utility portfolio





Adani

- Marked shift from B2B to B2C businesses -
 - ATGL Gas distribution network to serve key geographies across India
 - AEML Electricity distribution network that powers the financial capital of India
 - Adani Airports To operate, manage and develop eight airports in the country
- Locked in Growth 2025
 - Transport & Logistics -Airports and Roads
 - Energy & Utility –
 Water and Data Centre

Opportunity identification, development and beneficiation is intrinsic to diversification and growth of the group.

^{1.} As on Feb 05, 2021, USD/INR - 73 | Note - Percentages denote promoter holding

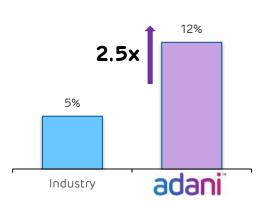
^{2.} NQXT – North Queensland Export Terminal | Light blue color represent public traded listed verticals

^{3.} ATGL – Adani Total Gas Ltd

Adani Group: Decades long track record of industry best growth rates across sectors



Port Cargo Throughput (MT)



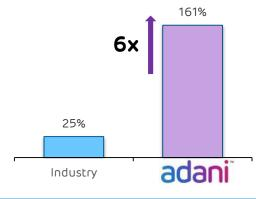
2014	972 MT	113 MT
2020	1,339 MT	223 MT



Highest Margin among
Peers globally
EBITDA margin: 70%^{1,2}

Next best peer margin: 55%

Renewable Capacity (GW)

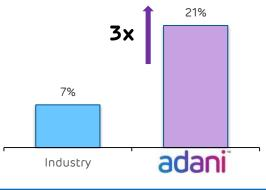


2016	46 GW	0.3 GW
2020	114 GW	14.2 GW ⁶



Worlds largest		
developer		
EBITDA margin:89% ^{1,4}		
Next best peer margin: 53%		

Transmission Network (ckm)

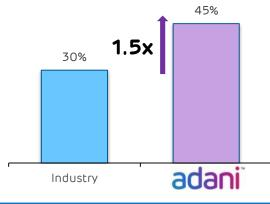


2016	320,000 ckm	6,950 ckm
2020	423,000 ckm	14,837 ckm



Highest availability among Peers **EBITDA margin: 92%^{1,3,5}** Next best peer margin: 89%

CGD⁷ (GAs⁸ covered)



2015	62 GAs	6 GAs
2020	228 GAs	38 GAs



India's Largest private CGD business

ATGL

EBITDA margin: 31%¹

Among the best in industry

Transformative model driving scale, growth and free cashflow

Adani Group: Repeatable, robust & proven transformative model of investment



Phase

Development



Operations



Post Operations

Activity

- Analysis & market intelligence
- Viability analysis

Origination

Strategic value

- Site Development
- Site acquisition
- · Concessions and regulatory agreements
- Investment case development

Engineering & design

Construction

- Sourcing & quality levels
- Equity & debt funding at project
- Life cycle O&M planning
- Asset Management plan

Operation

 Redesigning the capital structure of the asset

Capital Mgmt

 Operational phase funding consistent with asset life

Performanc

India's Largest Commercial Port (at Mundra)

Highest Margin among Peers

Longest Private HVDC Line in Asia (Mundra - Mohindergarh)

> Highest line availability

Largest Single Location Private Thermal IPP (at Mundra)

High declared capacity of 89%1 648 MW Ultra Mega Solar Power Plant (at Kamuthi, Tamil Nadu)

Constructed and Commissioned in nine months

In FY20 issued seven international bonds across the yield curve totalling~USD4Bn

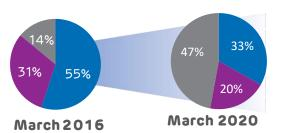
All listed entities maintain liquidity cover of 1.2x-2x as a matter of policy.











PSU ● Pvt. Banks ● Bonds

APSEZ: Transformational journey



Industry

- 2.5x growth compared to market achieved without dilution in equity.
- Growing responsibly with a sustainable approach.
- Integrated logistics solution to customers through a single window mechanism.
- Driving efficiency through introducing mechanization at large scale.

Business

- From a single port single commodity to an integrated logistics platform.
- 90% of economic hinterland coverage.
- Business transformation from a port operator to a transport and logistics utility.
- · Strategic partnerships to unlock value.

M & 0

- Digitization of the platform through technology solutions (e.g. remote operating nerve center)
- Out performed market by providing best in class efficiency - TAT of Mundra is better by 3x that of its peers (1)
- In sourced operations (e.g. in house dredging and marine operations) leading to efficiency and cost reduction.

ESG

- Formation of Corporate Responsibility committee
- Independent board
- Risk management through application of COSO⁽²⁾ principles
- Achieving COP21 targets by 2025
- Disclosures as per CDP, TCFD and SBTi.

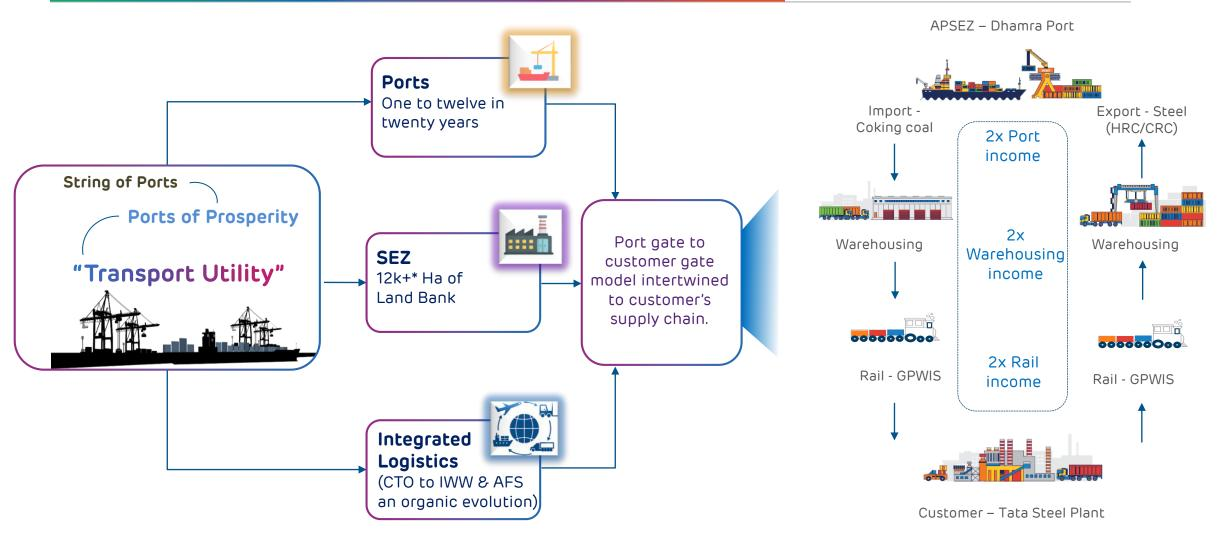
Double digit CAGR in cargo volume in last ten years and 38% CAGR of non Mundra ports in last six years



Company Profile

APSEZ: Largest private transport utility



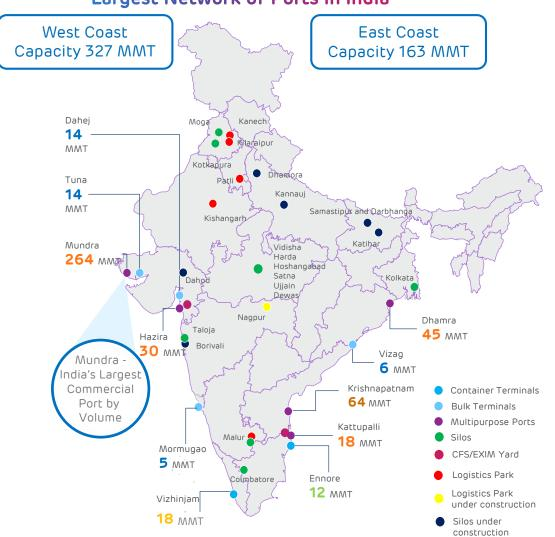


An integrated approach through Ports, SEZ and Logistics creating a multiplier effect

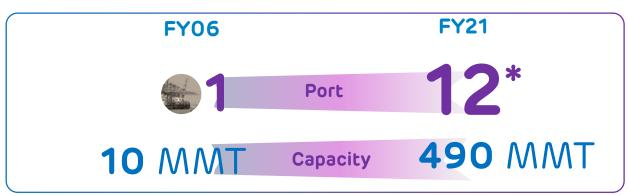
APSEZ: Largest private transport utility - Presence across Ports, Logistics and SEZ

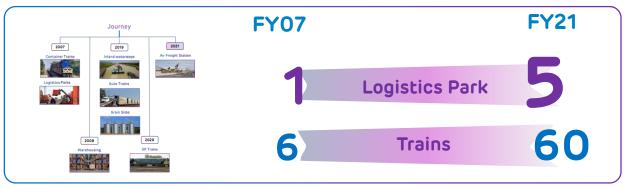


Largest Network of Ports in India



Evolution of APSEZ





Value creation in SEZ & port development strategy

- Total land bank of ~12k Hectare
- Bringing customer inside Port gate
- Twin advantage of availability of large contiguous land and multi modal connectivity as created by ports.
- Entrenching into customer's supply chain.

12 ports serving vast economic hinterland of the country



Operational and Financial Highlights



Highest ever quarterly cargo volume of 76 MMT

37%

Volume excluding Krishnapatnam Port was 67 MMT

20%

APSEZ's Market share in cargo volume at 28%.

630 bps

APSEZ's market share in container segment at 43%.

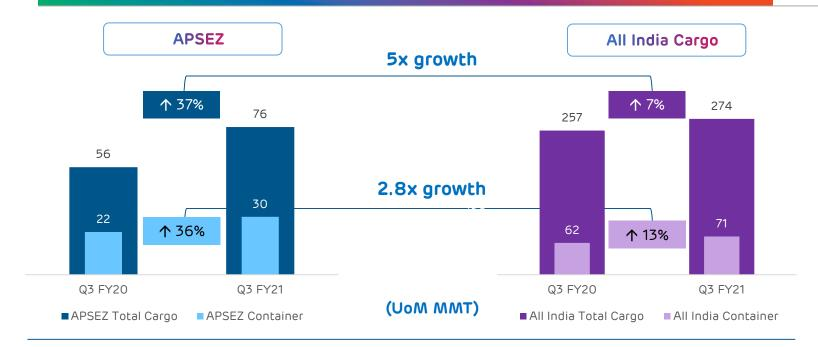
700 tops

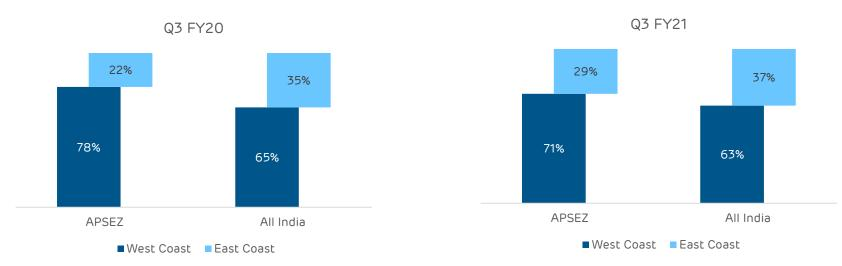
- Double-digit growth in all types of cargo.
- Dry bulk grew by 42%, container by 36% and liquid cargo including crude by 24%.
- Double digit growth : Mundra 25%, Dahej 29%, Hazira 14% and Dhamra 10%.
- Mundra for third consecutive quarter surpassed volume handled by JNPT (handled 1.59 mn TEUs compared to 1.29 mn TEUs handled by JNPT).
- Market share Mundra in all India container volume increased to 33%.
- LPG and LNG volume registered growth of 50% and 10% respectively over Q2 FY21.
- Five new container services added across Mundra, Hazira and Kattupalli will add 340,000 TEUs annually.

APSEZ: Cargo volume comparison - Q3 FY21



(YoY)

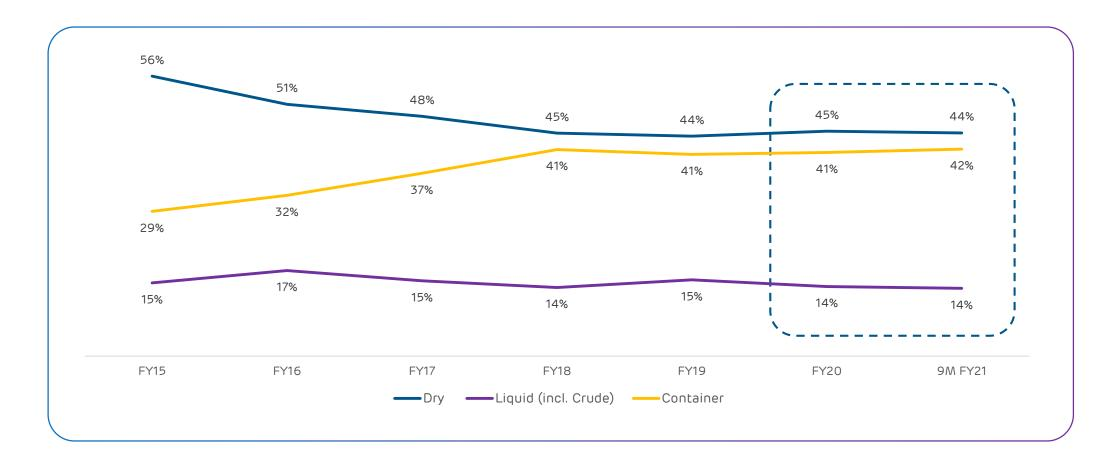




- Higher cargo volume growth compared to all India due to :
 - higher growth in container of 36% and liquid (incl. crude) of 24%
 - Also aided by sticky cargo of ~54%.
 - Enhanced capacity and acquisition of Krishnapatnam port.
- East coast west coast parity improved (to 29 : 71 from 20 : 80).

APSEZ: Balanced cargo composition





Balance in cargo mix underscores our ability to handle all types of cargo

APSEZ: Financials highlights - Q3 FY21



Operating revenue at Rs.3,746 cr. EBITDA* at Rs.2,488 cr.

12%1

9% 1

Port revenue at Rs.3,279 cr. Port EBITDA* at Rs.2.351 cr.

35%1

38%

Logistics revenue at Rs.259 cr. Logistics EBITDA at Rs.67 cr. 8% 1

16%

PBT at Rs.2,013 cr. PAT at Rs.1,577 cr.

16%1

16%

Nine month FCF[^] at Rs.4,238 cr.

227%

P&L (YoY)

- On the back of 37% growth of cargo volume, Port revenue grew by 35% and port EBITDA by 38%.
- Optimal utilization of resources helped in improving Port EBITDA margin by 140 bps to 71.7%.
- Logistics EBITDA margin improved by 160 bps to 26%.
- EPS at Rs.7.69.

ESG & Awards

- APSEZ ranked 14th globally out of 102 companies in the transportation and transportation infrastructure sector by Dow Jones Sustainability Emerging Markets Index.
- Dhamra port received "Winner Award" in 20th Greentech Environment Awards 2020.

APSEZ: Financials - Q3 FY21

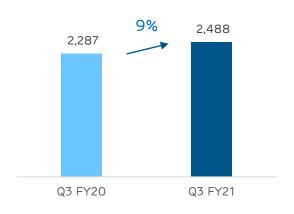
(YoY - Rs. in cr.)



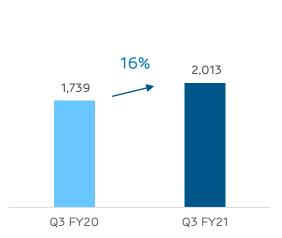




Operating EBITDA*



Profit before tax



Profit after tax

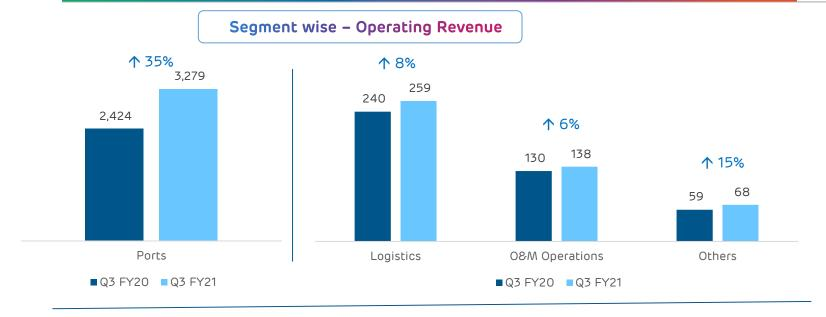


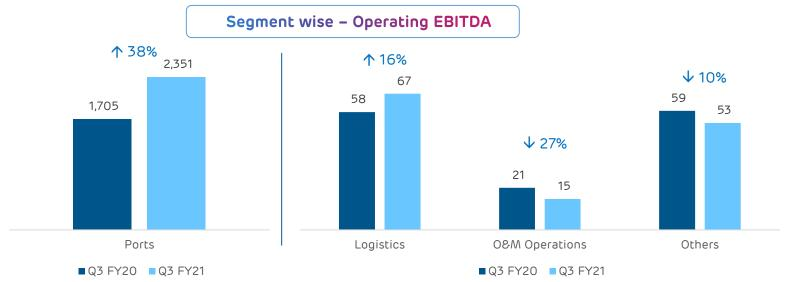
- Operating Revenue and EBITDA grew on the back of growth in port revenue of 35% and growth in logistics revenue of 8%
- EBITDA growth lower than revenue growth due to lower SEZ income^.
- PBT and PAT growth higher due to higher EBITDA and forex gain.

APSEZ: Segment wise Operating Revenue & EBITDA* - Q3 FY21



(YoY - Rs. in cr.)





- Port revenue growth was on account of 37% growth in cargo volume.
- Growth in port revenue is lower than cargo volume growth due to higher cargo handled at JV terminals which is not consolidated.
- Port EBITDA growth due to change in cargo composition.
- Port EBITDA margin expanded by 140 bps to 71.7% due to operational efficiencies and better cargo mix.
- Logistics margin improved by 160 bps to 26%.
- Increase in logistics revenue and EBITDA due to high realization, high margin new routes and discontinuation of low realization, low margin routes.



Environment Social & Governance and CSR

Focus Areas

- Committed to reduce carbon emission and become carbon neutral by 2025.
- Efficient use of water and energy from cleaner sources
- Reduction of emission levels
- Zero tolerance for fatalities at ports

APSEZ: ESG update Q3 FY21



Quarterly Performance



Energy Intensity*

3 % ↑

186 GJ/Revenue



Emission Intensity*

2%

24 tCO2e/Revenue



Water Intensity*

0.32 ML/Revenue



Waste Management*

97%

Managed through 5R

Initiatives till date



Wind Energy #





Solar Energy#

14 MW



Terrestrial Plantation

1.1 Million

Trees Planted



Mangrove

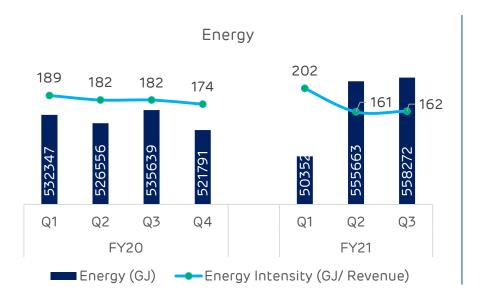
2889 Ha - Afforestation 2340 Ha - Conservation

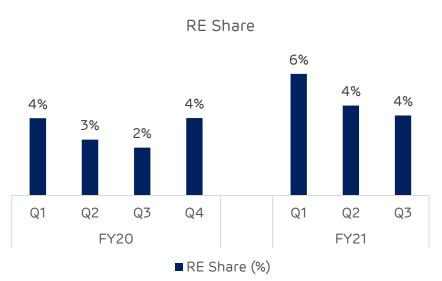
Current ESG Rating

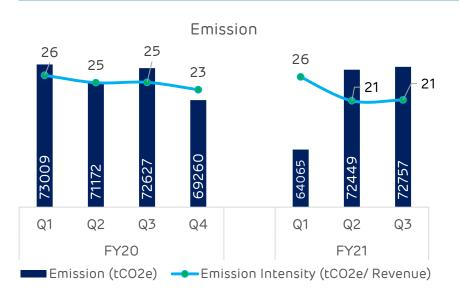
- DJSI ESG Score improved to 64/100 from 25/100 in 2019
- CDP Climate Change Score improved to "B-" from "C+" in 2019
- CDP Obtained an initial Water Security Score "B", which is same as Asia regional average
- Sustainalytics ESG Risk Rating improved to "Low" from "Medium" in 2019
- MSCI ESG Rating 'CCC'

APSEZ: ESG performance trend









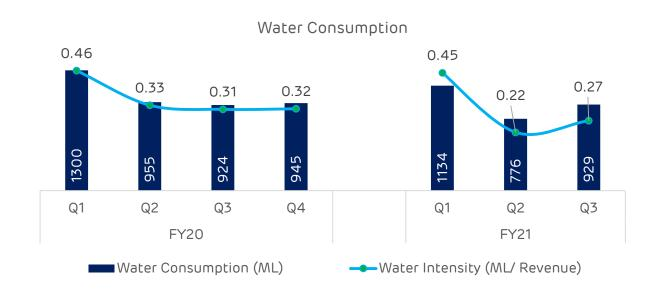


Q3 FY21 (YoY basis)

- 69% increase in renewables share in total energy led to 2% decrease in emission Intensity.
- Energy Intensity increased by 3% as growth in revenue was lower than cargo volume growth.
- Safety No fatalities. Lost time injuries of 4 contracted work force.

APSEZ: ESG performance







Q3 FY21 (YoY basis)


- 162 ML of treated wastewater reused by horticulture team for gardening.
- Water intensity has increased marginally by 0.5% due to increased cargo volume.

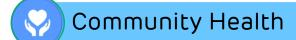
APSEZ: CSR activities enabling social transformation

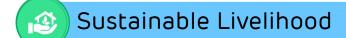




Social Initiatives through Adani Foundation¹: Core Areas









Inclusive Growth, Safety & Other Initiatives at APSEZ

- Hiring a diversified pool of talent with due representation of local population
- Inclusive growth of employees/ workers along with the organization
- Ensuring safety and well-being of employees/ workers
 - 10204 safety trainings arranged over 250389 man hours in 9M FY21
- Barren/Non-cultivated land used for plants preventing impact on farmers' livelihood
- Land beneficiaries compensated at market determined rates

APSEZ: Outlook FY21



Volume

- ❖ In the range of 225 MMT 230 MMT excluding KPCL.
- ❖ KPCL volume in H2 FY21 to be around 20 MMT.
- ♦ Mundra ~142, Hazira ~22, Dhamra ~32 and Kattupalli ~ 9 to 10 MMT.

Revenue

- Consolidated revenue expected to be around Rs.12,700 cr.
- Port revenue to be around Rs.10,800 cr.
- Logistics revenue to be around Rs.1,000 cr.

EBITDA

- EBITDA expected to be around Rs.8,200 cr.
- Port EBITDA margin to continue around 71%.

Capex

Capex to be around Rs.2000 cr. (incl. maintenance Capex of around Rs.500 cr.)

Cash Flow

Free cash from operations (after adjusting for working capital changes, Capex and net interest cost) to be around ~Rs.5,600 cr.

Net Debt to EBITDA

Expected to be in our target range by FY21.



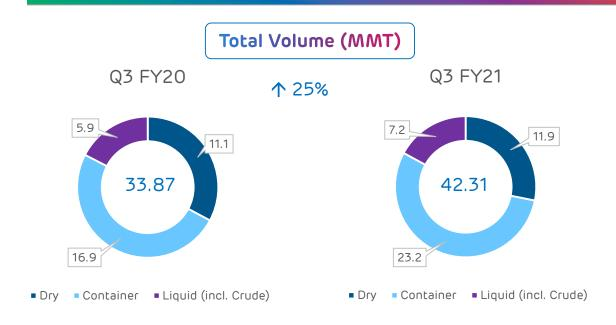
Annexures

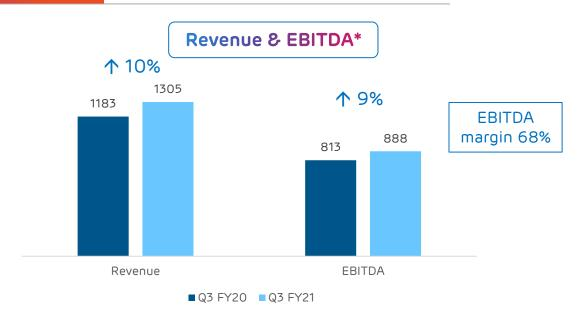
- Port wise cargo and financial details
- Operational and Financial highlights 9M FY21
- ESG philosophy
- Results SEBI Format
- Annexed File Cargo and Financial Details

ASPEZ: Mundra port cargo volume - Q3 FY21

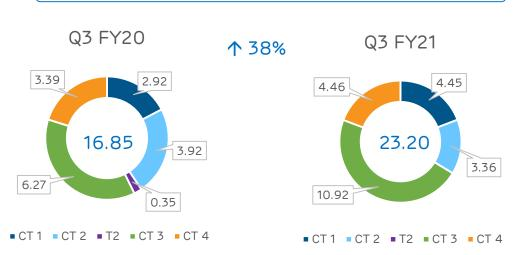


(YoY - Rs. in cr.)





Container Volume Break up (MMT)

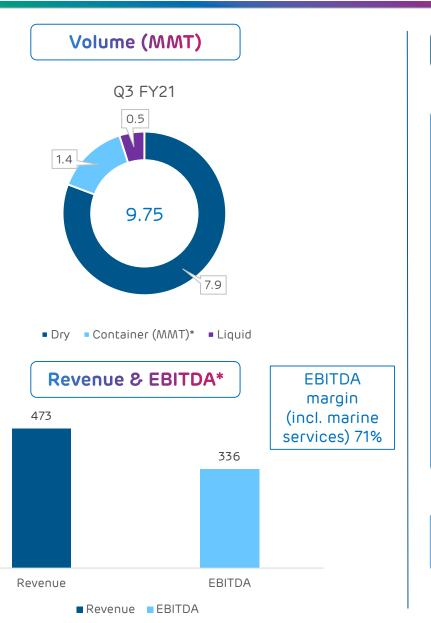


- Continues to be the largest container handling port in India (handled 1.59 mn TEUs vs. 1.29 mn TEUs by JNPT).
- New container service added INGWE and New FALCON (to add 181,000 TEUs p.a.)
- Growth in Revenue and EBITDA lower than cargo volume growth due to higher volume handled by JVs, up by 7% of overall cargo and 9% of container.

APSEZ: Krishnapatnam port - volume and financials Q3 FY21



(Rs. in cr.)



EBITDA margin expanded from 54% in Jan '20 to 71% in Dec '20,

De-bottlenecking of current capacities and better utilization results in improvement in realization through -

- Operational process re-engineering
- Higher revenue generation by redefining customer process

Drive to re orient the operational contracts and costs in line with APSEZ, resulted in higher efficiencies and cost control through -

Redefining vendor contracting process

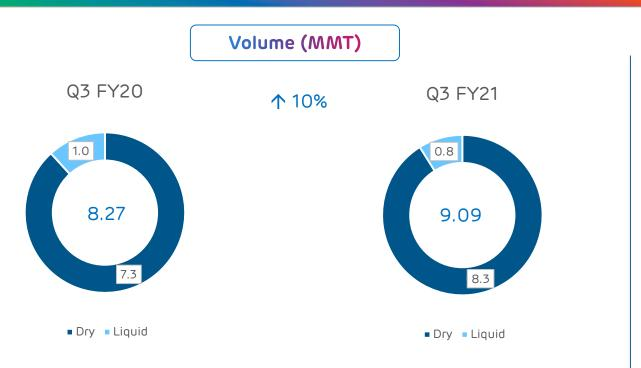
Rationalization of overheads -

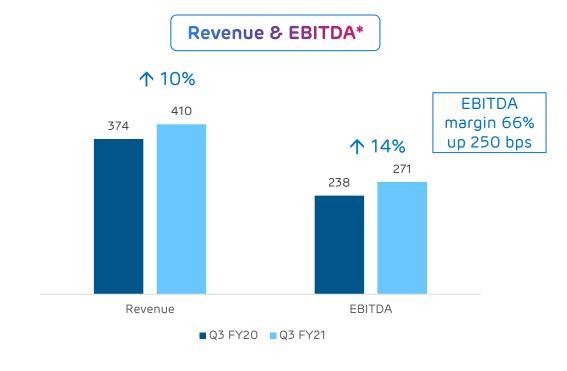
- Benchmarking to APSEZ standards
- Identifying and eliminating redundancies

Resulted in consistent EBITDA improvement of ~Rs.300 cr. p.a. without incremental Capex

APSEZ: Dhamra port - volume and financials Q3 FY21



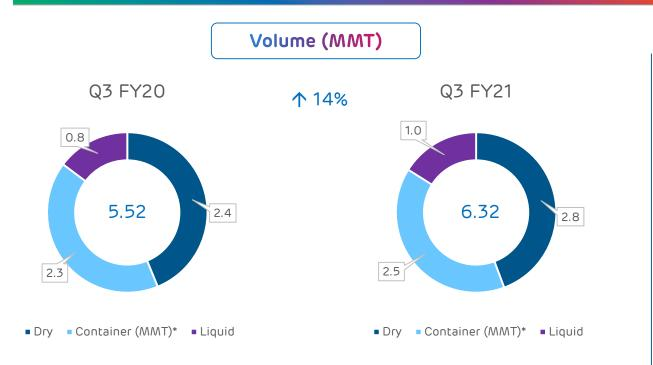


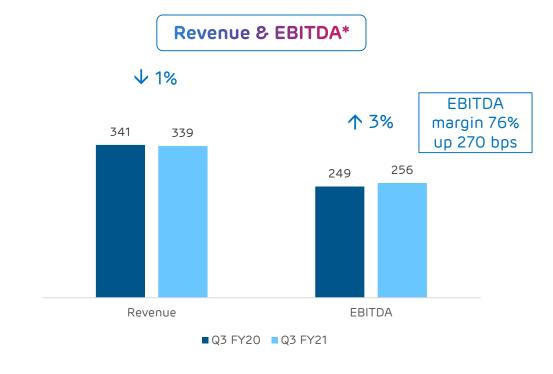


- Highest ever cargo volume in a quarter.
- EBITDA growth of 14% in line with cargo growth.
- EBITDA margin increased by 250 bps to 66% due to operational efficiencies.
- Five new contracts signed for handling products like IOF, IOP, Slag and Gypsum amounting to a total volume of ~9 MMT p.a.

APSEZ: Hazira port - volume and financials Q3 FY21



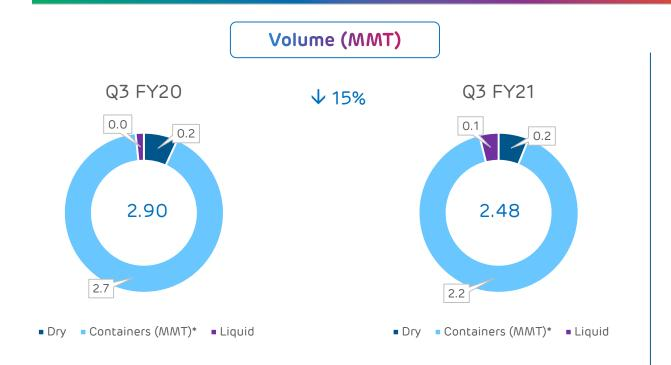


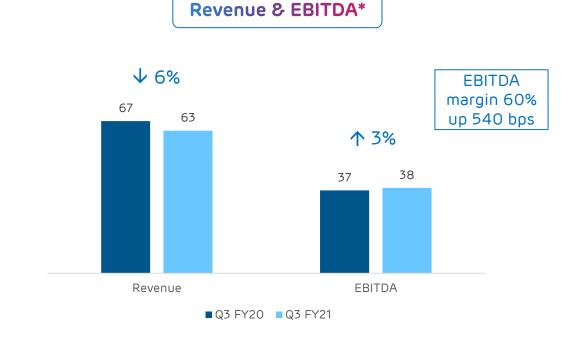


- Growth in Liquid cargo of 24%, Dry cargo of 18%, and Container of 9%.
- New services Blue Nile and Arabian Star (138,000 TEUs on an annual basis).
- Revenue growth not in line with cargo growth as Q3 FY20 revenue had a one time component of Rs.18 cr. of MGT^ and change in realization due to change in cargo mix in Q3 FY21.
- EBITDA margin improved due to :
 - operational efficiencies, strict control over cost and lower maintenance dredging of Rs.7 cr.,
 - higher apportionment of fixed cost and lower donation of Rs.8 cr.

APSEZ: Kattupalli port - volume and financials Q3 FY21



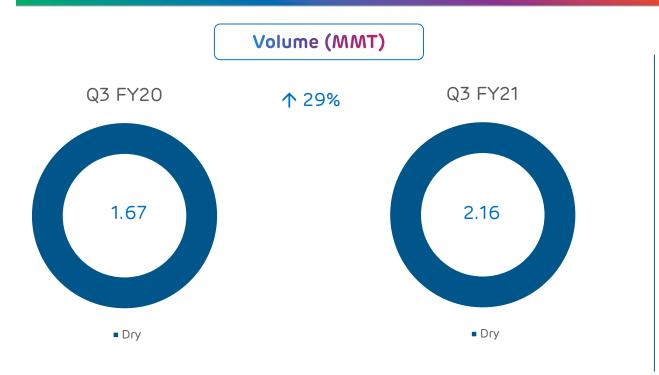


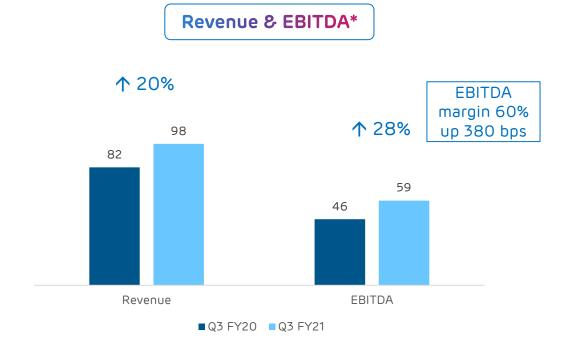


- Cargo volume was lower by 15% due to continued impact of COVID19 in the Chennai cluster.
- However, cargo volume recovered by 9% on QoQ basis.
- Decline in Revenue was lower than decline in cargo due to handling of higher liquid cargo and better realization in containers.
- EBITDA margin improved by 540 bps to 60% on account of better cargo mix and higher liquid cargo handling.







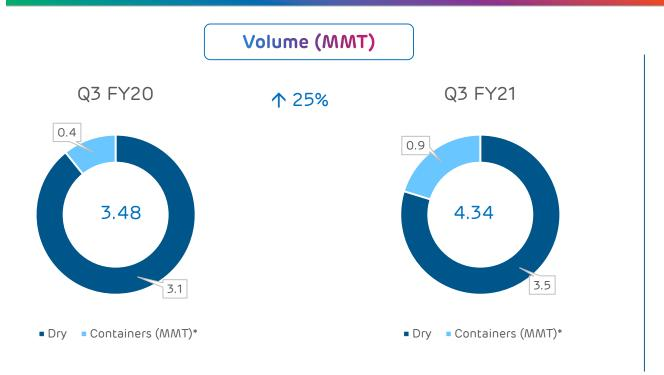


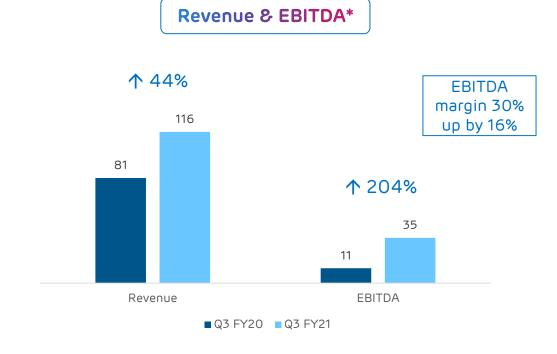
- Growth in revenue is lower due to increase in low realization trading coal volume.
- EBITDA growth higher than revenue growth on account of operating efficiency.
- EBITDA margin up 380 bps to 60% due to savings in operating costs and operating leverage.

APSEZ: Terminals at major ports - volume and financials Q3 FY21



(YoY - Rs. in cr.)





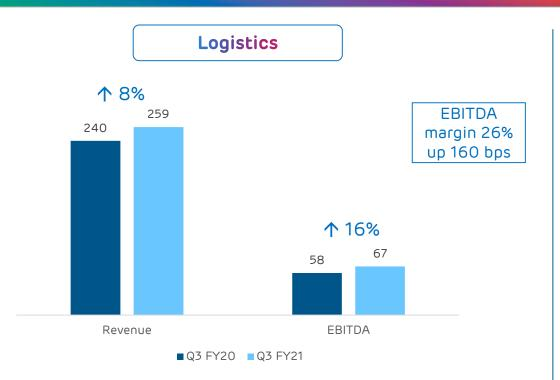
- Higher container volume at Ennore and higher dry cargo at Tuna.
- · Revenue growth aided by higher container volume.
- EBITDA grew by 204% due to higher volume, higher realization and lower cost.
- EBITDA margin increased from 14% to 30% due to change in cargo mix.

Higher volume led to significant EBITDA increase

APSEZ: Adani Logistics and Harbour services - financials Q3 FY21

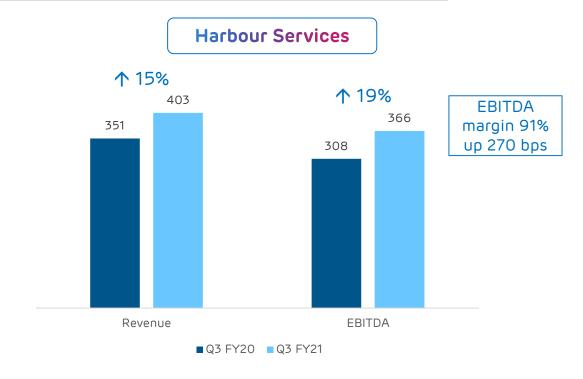


(YoY - Rs. in cr.)





• Margin improved by 160 bps to 26% due to higher logistics income with better realization.



 Revenue and EBITDA does not include income from marine operations at Krishnapatnam port.

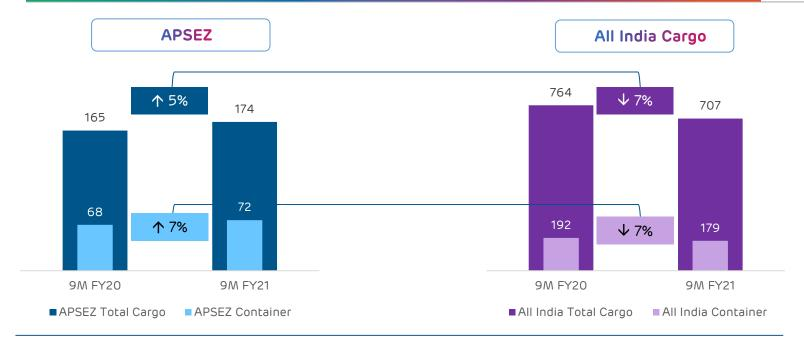
9M FY21 Financials

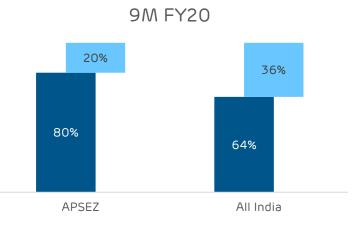


APSEZ: Cargo volume comparison - 9M FY21



(MMT)





■ West Coast ■ East Coast



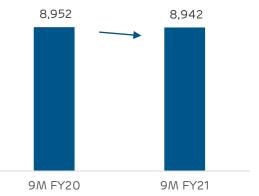
■ West Coast ■ East Coast

- APSEZ registered a growth while all India cargo continues to have a degrowth.
- APSEZ's cargo volume growth was on account of:
 - Higher growth in Q2 and Q3 at our larger ports
 - Addition of KPCL
 - Above growth is also aided by ~57% sticky cargo
- Growth is led by Container which grew by 7% and Liquid incl. crude grew by 8%.
- East coast west coast parity improved (to 24 : 76 from 20 : 80).

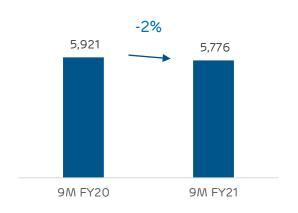
(YoY - Rs. in cr.)



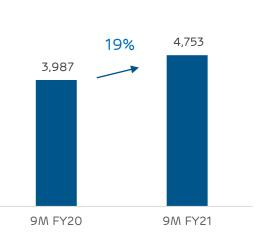




Operating EBITDA*



Profit before tax



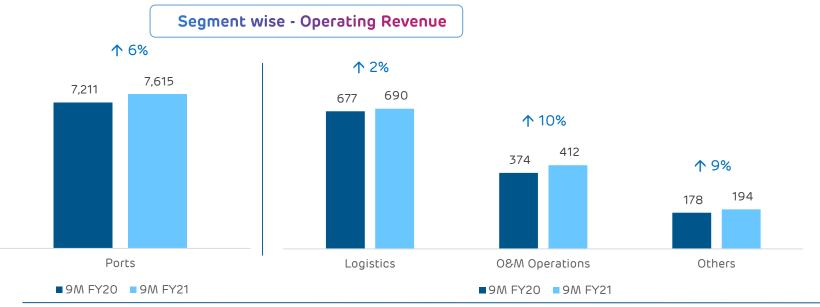
Profit after tax

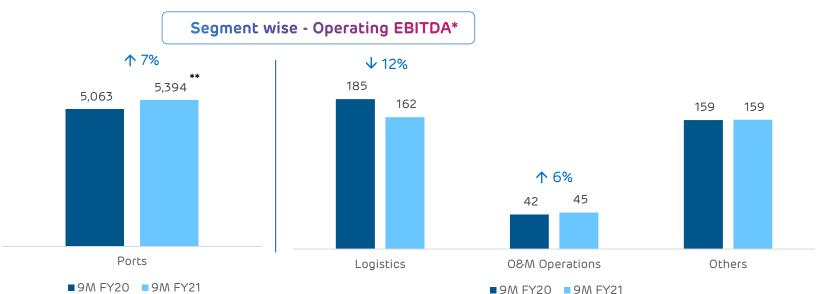


- Revenue and EBITDA at similar levels of FY20 in spite of lower SEZ income^.
- PBT and PAT growth was higher due to forex gain (gain of Rs.691 cr. in 9M FY21 vs loss of Rs.622 cr. in 9M FY20.

APSEZ: Segment wise Revenue & EBITDA* - 9M FY21







- Growth in port revenue and EBITDA is in line with cargo volume growth.
- Increase in logistics revenue due to high realization, new routes and discontinuation of low realization routes.

APSEZ: ESG philosophy



Environment

- ➤ Adherence to global environment guidelines like Disclosure in CDP Climate Change and Water Security, SBTi; Supporter of TCFD, Member of IUCN
- ➤ All port certified with Integrated Management System (ISO 9001, 14001 & 45001) and 4 ports with Energy Management System (ISO 50001).

Social

- Focus on Employee/ Contractor Worker's Safety
 - > Safety trainings 406920 hours In FY20
- ➤ Local procurement is 95% form India in FY20
- ➤ Low Employee Turnover 4%

Governance

- > APSEZ has board independence at listed company level
- ➤ Rigorous audit process followed Regular assurance by third part conducted as per GRI standards across all subsidiaries
- > Related party transactions policy Strict Implementation of the policy





							(`in crore)
Sr.			Quarter Ended		Nine Mor	nth Ended	Year Ended
No	Particulars	December 31,	• •	December 31,	December 31,	-	March 31,
	1 01000010	2020	2020	2019	2020	2019	2020
Ļ			Unaudited		Unau	dited	Audited
1	Income	7746 40	0.000.50	0.004.05	0 0 44 70	0.547.50	44 470 77
l	a. Revenue from Operations	3,746.49	2,902.52	2,901.95	8,941.70	8,517.58	11,438.77
l	b. Gain arising from infrastructure development			434.30	-	434.30	434.30
	at	7 746 40	2.002.52	7 776 25	0.041.70	0.051.00	11 077 07
l	Total c. Other Income	3,746.49 528.30	2,902.52 520.64	3,336.25 494.18	8,941.70 1,505.71	8,951.88 1,422.37	11,873.07 1,861.35
l	Total Income	4,274.79	3,423.16	3.830.43	10,447.41	10,374.25	13,734.42
_		4,2,4.73	3,423.10	3,050.45	10,447.41	10,574.25	13,734.42
2	Expenses	916.28	750.85	767.91	2 273 62	2,175.09	3,097.26
	a. Operating Expenses b. Employee Benefits Expense	160.70	147.00	128.11	2,273.62 448.07	395.86	546.52
	c. Finance Costs	100.70	147.00	120.11	448.07	393.00	540.52
	- Interest and Bank Charges	573.88	488.08	467.07	1,485.49	1,487.73	1,950.64
l	- Derivative Loss/(Gain) (net)	38.38	68.94	0.21	136.62	(42.76)	(137.50)
	d. Depreciation and Amortisation Expense	594.06	461.82	429.67	1,510.55	1,230.73	1,680.28
l	e. Foreign Exchange (Gain)/Loss (net)	(206.19)	(448.03)	145.38	(691.29)	622.09	1,626.38
l	f. Other Expenses	181.50	154.12	153.05	523.57	459.56	663.90
l	Total Expenses	2,258.61	1,622.78	2,091.40	5,686.63	6,328.30	9,427.48
3	Profit before share of profit/(loss) from joint	2,016.18	1,800.38	1,739.03	4,760.78	4,045.95	4,306.94
l	ventures and associates, exceptional items						
	and tax (1-2)						
4	Share of profit/(loss) from joint ventures and	(3.67)	(2.86)	(0.16)	(7.81)	(0.13)	(4.39)
l _	associates (net)						
5	Profit before exceptional items and tax (3+4)	2,012.51	1,797.52	1,738.87	4,752.97	4,045.82	4,302.55
6	Exceptional items (refer note 15)	-	-	-	-	(58.63)	
7	Profit before tax (5+6)	2,012.51	1,797.52	1,738.87	4,752.97	3,987.19	4,243.92
8	Tax Expense/(Credit) (net) (refer note 7)	435.97	403.83	382.44	1,024.91	542.87	459.39
l	- Current Tax	394.87	441.52	270.36	1,030.67	776.99	707.49
	- Deferred Tax	50.14	(0.02)	134.26	69.20	(156.00)	(144.60)
	- Tax (credit) under Minimum Alternate Tax	(9.04)	(37.67)	(22.18)	(74.96)	(78.12)	(103.50)
9	Profit for the period/year (7-8)	1,576.54	1,393.69	1,356.43	3,728.06	3,444.32	3,784.53
	Attributable to:	1 561 40	170700	1 7 5 2 1 7	7 706 F0	7 420 74	7 767 17
	Equity holders of the parent	1,561.48 15.06	1,387.00 6.69	1,352.17 4.26	3,706.50 21.56	3,428.74 15.58	3,763.13 21.40
11	Non-controlling interests Total Comprehensive Income for the period/year	1,560.72	1,408.73	4.20 1,388.27	21.56 3,723.33	3,454.33	3,821.15
l ''	Attributable to:	1,500.72	1,408.73		3,123,33	3,434,33	
	Equity holders of the parent	1,545.66	1,402.04	1,384.01	3,701.77	3,438.75	3,800.19
	Non-controlling interests	15.06	6.69	4.26	21.56	15.58	20.96



APSEZ – Details Annexed in Linked File

- 1. Port-wise Cargo Volume Q3 and 9M FY21
- 2. Ports and Logistics Vertical Key Financial Performance Q3 FY21 and 9M FY21

Please double click on the icon to open -



Disclaimer



Certain statements made in this presentation may not be based on historical information or facts and may be "forward-looking statements," including those relating to general business plans and strategy of Adani Ports and Special Economic Zone Limited ("APSEZL"), the future outlook and growth prospects, and future developments of the business and the competitive and regulatory environment, and statements which contain words or phrases such as 'will', 'expected to', etc., or similar expressions or variations of such expressions. Actual results may differ materially from these forward-looking statements due to a number of factors, including future changes or developments in their business, their competitive environment, their ability to implement their strategies and initiatives and respond to technological changes and political, economic, regulatory and social conditions in India. This presentation does not constitute a prospectus, offering circular or offering memorandum or an offer, or a solicitation of any offer, to purchase or sell, any shares and should not be considered as a recommendation that any investor should subscribe for or purchase any of APSEZL's shares. Neither this presentation nor any other documentation or information (or any part thereof) delivered or supplied under or in relation to the shares shall be deemed to constitute an offer of or an invitation by or on behalf of APSEZL.

APSEZL, as such, makes no representation or warranty, express or implied, as to, and does not accept any responsibility or liability with respect to, the fairness, accuracy, completeness or correctness of any information or opinions contained herein. The information contained in this presentation, unless otherwise specified is only current as of the date of this presentation. APSEZL assumes no responsibility to publicly amend, modify or revise any forward-looking statements, on the basis of any subsequent development, information or events, or otherwise. Unless otherwise stated in this document, the information contained herein is based on management information and estimates. The information contained herein is subject to change without notice and past performance is not indicative of future results. APSEZL may alter, modify or otherwise change in any manner the content of this presentation, without obligation to notify any person of such revision or changes.

No person is authorised to give any information or to make any representation not contained in and not consistent with this presentation and, if given or made, such information or representation must not be relied upon as having been authorised by or on behalf of APSEZL.

This presentation does not constitute an offer or invitation to purchase or subscribe for any securities in any jurisdiction, including the United States. No part of its should form the basis of or be relied upon in connection with any investment decision or any contract or commitment to purchase or subscribe for any securities. None of our securities may be offered or sold in the United States, without registration under the U.S. Securities Act of 1933, as amended, or pursuant to an exemption from registration therefrom.

Investor Relations Team:

MR. D. BALASUBRAMANYAM

Group Head - Investor Relations

≥ d.balasubramanyam@adani.com

(2+91 79 2555 9332

MR. SATYA PRAKASH MISHRA

Senior Manager - Investor Relations

≥ satyaprakash.mishra@adani.com

1+91 79 2555 6016

MR. ATHARVATRE

Assistant Manager - Investor Relations

\(\) +91 79 2555 7730



Media Release -Q3 FY21 Results

PAT increased to Rs.1,577 cr., Cargo volume up 37% & Port Revenue up 35%

Q3 FY21 (Y o Y)

- ✓ APSEZ's Market share in cargo volume up by 6% to 28%
- ✓ Port Revenue and EBIDTA registers a growth of 35% and 38% respectively
- ✓ Port EBIDTA Margin at 71.7%, up 140 bps
- ✓ PBT at Rs.2,013 cr. up 16% and PAT at Rs.1,577 cr. up 16%

Ahmedabad, February 9th, 2021: Adani Ports and Special Economic Zone Limited ("APSEZ"), the largest transport utility in India, a part of globally diversified Adani Group today announced its operational and financial performance for the third quarter and nine months ended 31st December 2020.

Financial Highlights:-

	Q3	Q3	Growth
Particulars (Amount in Rs. cr.)	FY21	FY20	(Y o Y)
Cargo (in MMT)	76*	56	37%
Operating Revenue	3,746	3,336	12%
Consolidated Operating EBITDA#	2,488	2,287	9%
Port Revenue	3,279	2,424	35%
Port EBITDA*	2,351	1,705	38%
Port EBIDTA Margin	71.7%	70.3%	-
Forex mark to market -Loss/(Gain)	(206)	145	
PBT	2,013	1,739	16%
PAT	1,577	1,356	16%

^{*}Overall cargo volume handled by APSEZ excluding Krishnapatnam Port which was acquired in October 2020 was 67 MMT, a growth of 20% on a Y o Y basis.

APSEZ acquired Krishnapatnam Port in October, 2020, which is now consolidated, hence the financial numbers of Q3 FY21 are not comparable to Q3 FY20.

In Q3 FY21, Krishnapatnam Port handled a cargo volume of 10 MMT. Revenue and EBIDTA in Q3 FY21 was Rs.473 cr. and Rs.336 cr. with an EBIDTA margin of 71%.

[#]Consolidated EBITDA excluding forex mark to market loss/(Gain).



Financial Highlights (Y o Y): -

Operating & Port Revenue: -

Total Operating Revenue grew by 12% from Rs.3,336 cr. in Q3 FY20 to Rs.3,746 cr. in Q3 FY21. Port revenue has increased by 35% and revenue from logistics business increased by 8%.

Port EBITDA*: -

Increased cargo volume and balanced cargo mix enabled Port EBITDA to grow by 38% from Rs.1,705 cr. in Q3 FY20 to Rs.2,351 cr. in Q3 FY21. Port EBITDA margin for Q3 FY21 increased by 140 bps to 71.7%.

Logistics business has reported an EBIDTA of Rs. 67 cr. in Q3 FY21 compared to Rs. 58 cr. in Q3 FY20 an increase of 16%.

Operational Highlights: -

Q3 FY21 (Y o Y)

- Ports across all three regions registered strong growth western ports grew by 25% and eastern ports grew by 10%.
- Mundra port registered a growth of 25% during the quarter led by container and liquid cargo including crude. While container grew by 38%, liquid cargo including crude grew by 22%.
- Mundra port continues to be the largest container handling port in India for the third consecutive quarters and has handled 1.59 Mn TEUs during the quarter.
- Mundra port handled 213,000 MT of LPG and 567,000 MT of LNG, which is a growth of 50% and 10% respectively over Q2 FY21.
- Other western ports of Dahej and Hazira grew by 29% and 14% respectively while Dhamra port on the east coast registered a growth of 10%.
- Five new container services were added, two at Mundra, two services at Hazira, and one at Kattupalli. The incremental container volume on account of these additional services will be approximately 340,000 TEUs on an annual basis.
- Our logistics operations remain resilient. In Q3 FY21 it handled rail volume of 81,061 TEUs vs 89,433 TEUs in Q3 FY20.



Awards: -

• Dhamra Port received the "Winner Award" in the 20th Greentech Environment Award 2020.

Mr. Karan Adani, Chief Executive Officer and Whole Time Director of APSEZ said,

"The strong and lasting recovery at APSEZ has been the cornerstone of our journey in the recent past. It's a proven certitude that our business now operates closer to a pure-play utility. Our portfolio of assets, increasing market share in India, and pre-eminence of our network with leadership positions have an unparalleled value proposition.

Our team at APSEZ continues to innovate and establish operational excellence as the key differentiator, thus improving margins. For instance, at KPCL, which was acquired in October, we have improved the EBIDTA margin from 55% to 71%.

APSEZ is well on course to achieve 500 MMT of cargo throughput by FY25. APSEZ will be investing in the logistics and warehousing business with increased investment in Tracks, Rakes as well as land for developing multimodal logistics parks and warehousing facility.

Our businesses and future investments are aligned to sustainable growth with a focus on preserving the environment. We continuously recognize and sponsor more sustainable options in an effort to manage and reduce the effect on the environment. Our environmental footprint strategy seeks to address greenhouse gas emissions and waste throughout the entire operation as we strive to continually strengthen our environmental practices and become carbon neutral by 2025."

About Adani Ports and Special Economic Zone

Adani Ports and Special Economic Zone (APSEZ), a part of globally diversified Adani Group has evolved from a port company to Ports and Logistics Platform for India. It is the largest port developer and operator in India with 12 strategically located ports and terminals — Mundra, Dahej, Kandla and Hazira in Gujarat, Dhamra in Odisha, Mormugao in Goa, Visakhapatnam in Andhra Pradesh, and Kattupalli and Ennore in Chennai and Krishnapatnam in Andhra Pradesh — represent 24% of the country's total port capacity, handling vast amounts of cargo from both coastal areas and the vast hinterland. The company is also developing a transhipment port at Vizhinjam, Kerala and a container Terminal at Myanmar. Our "Ports to Logistics Platform" comprising our port facilities, integrated logistics capabilities, and industrial economic zones, puts us in a unique position to benefit as India stands to benefit from an impending overhaul in global supply chains. Our vision is to be the largest ports and logistics platform in the world in the next decade. With a vision to turn carbon neutral by 2025, APSEZ was the first Indian



port and third in the world to sign up for the Science-Based Targets Initiative (SBTi) committing to emission reduction targets to control global warming at 1.5°C above pre-industrial levels.

For more information please visit Website - www.adaniports.com

Follow us



on: \AdaniOnline

For further information on this release, please contact:

Roy Paul	Swagat Lakku
Adani Group, Corporate	MSL Group
Communication	
Tel: +91 7925556628	Tel: +919820386368
roy.paul@adani.com	swagat.lakku@mslgroup.com
media@adani.com	

For Investor Relations, please contact:

D.Balasubramanyam	Satya Prakash Mishra
Group Head – IR - Adani Group	Senior Manager – IR - APSEZ
Tel: 91-79-25559332	Tel: 91-79-25556016