

27<sup>th</sup> May, 2021

**BSE Limited** 

Corporate Relations Department P J Towers Dalal Street **Mumbai - 400 001** 

**Scrip Code: 532300** 

National Stock Exchange of India Limited

Exchange Plaza Bandra-Kurla Complex Bandra (E)

Mumbai - 400 051

**NSE Symbol: WOCKPHARMA** 

Dear Sir/ Madam,

#### **Sub: Outcome of the Board Meeting**

In continuation to our letter dated 19<sup>th</sup> May, 2021, we wish to inform you that the Board of Directors of the Company at its meeting held today i.e. 27<sup>th</sup> May, 2021, inter-alia, have:

- i. approved the Audited Financial Results (Standalone & Consolidated) for the quarter & year ended 31st March, 2021; and Audited Financial Statements (Standalone & Consolidated) for the year ended 31st March, 2021;
- ii. approved raising of funds by way of equity shares, equity linked securities, or other eligible securities or a combination of any of the aforementioned securities by way of one or more public and/or private offerings, Qualified Institutions Placement and/or any combination thereof or any other method as may be permitted under applicable laws for an amount not exceeding Rs. 1,500 crore subject to the Memorandum and Articles of Association of the Company and in such manner and on such price, terms and conditions as may be permitted under applicable laws. The Board of Directors have recommended to seek approval of the Shareholders for the said raising of funds at the ensuing AGM;

#### iii. recommended the

- appointment of Mr. Akhilesh Gupta (DIN: 00359325) as an Independent Director of the Company for a term upto 28<sup>th</sup> August, 2025, as his present term of appointment as an Additional Director is upto the date of ensuing AGM
- re-appointment of Mr. Vinesh Kumar Jairath (DIN: 00391684), Independent Director for a second term of 5 (five) consecutive years after the expiry of his present term of office i.e. with effect from 10<sup>th</sup> November, 2021 to 9<sup>th</sup> November, 2026;

Approval of the Shareholders of the Company for the above appointment/ re-appointments is being sought at the ensuing AGM. Brief profile of the above Directors is enclosed as Annexure I.

iv. decided to seek approval of the Shareholders by way of Special Resolutions for continuance of Mr. Aman Mehta [DIN: 00009364] as Non-Executive, Independent Director of the Company with effect from 1<sup>st</sup> September, 2021 (i.e. upon his attaining age of seventy five years) till the completion of his present term i.e. upto 31<sup>st</sup> March, 2024 .Brief profile of Mr. Mehta is enclosed as Annexure I.





Pursuant to Regulations 30 and 33 of SEBI (Listing Obligations and Disclosure Requirements) Regulations, 2015 ('Listing Regulations') read with Schedule III of Listing Regulations, we wish to enclose the following:

- 1. Audited Financial Results (Standalone & Consolidated) for the quarter and year ended 31<sup>st</sup> March, 2021; and Auditor's Report issued by B S R & Co. LLP., Statutory Auditors of the Company,
- 2. A copy of the Press Release proposed to be issued in respect of the said Financial Results; and
- 3. Declaration on Unmodified opinion on Audit Report
- 4. Extract of Audited Consolidated Financial Results for the quarter and year ended 31<sup>st</sup> March, 2021, being published in the Newspapers.

The meeting of the Board of Directors commenced at 11.35 a.m. and concluded at 1.40 p.m.

Kindly take the same on record please.

Thanking you,

For Wockhardt Limited

Manan

Gajanand Sahu Company Secretary

Encl: As above



#### Annexure I

#### Brief profile of Mr. Akhilesh Gupta

Mr. Akhilesh Gupta has been a director on the board of Wockhardt since August 2020. He holds an MBA degree from the Graduate School of Business, Stanford University and a B.Tech degree in Chemical Engineering from the Indian Institute of Technology, Delhi which conferred on him the Distinguished Alumni Award in 2004.

Mr. Gupta served as the Chairman of Blackstone India till December 2014. He also served as CEO - Corporate Development, for Reliance Industries Limited. He was associated with Strategic Planning Associates and ICF International in Washington D.C., where he became a partner at the firm, and then as Chief Financial Officer of two integrated retailers and manufacturers of furniture in California.

Mr. Gupta currently serves on the Advisory Council of the Graduate School of Business at Stanford University, on The Dean's Leadership Council at Harvard Divinity School, on the Advisory Board of Human Flourishing Initiative at Harvard University and on the Board of World Teach. He has been on the Boards of several Blackstone portfolio companies, Larsen & Toubro, and Reliance group companies. He is one of the founding members of Asia Society (India Chapter) and a Partner in The Acumen Fund.

Mr. Gupta is not related to any of the Director or Promoter of the Company.

#### **Brief profile of Mr. Vinesh Kumar Jairath**

Mr. Vinesh Kumar Jairath has been a Director on the Board of Wockhardt since November 2016. Mr. Jairath joined the Indian Administrative Service in 1982 and served in various important positions in Government of Maharashtra and Government of India till March 2008, when he took voluntary retirement. He has served as the Managing Director of SICOM and subsequently as Principal Secretary of Industries at Government of Maharashtra until 2008. He has over 25 years of experience in public administration, rural development, poverty alleviation, infrastructure planning and development and infrastructure financing, finance, industry, urban development, and environmental management, while occupying important positions in Government.

Mr. Jairath is not related to any of the Director or Promoter of the Company.

#### Brief profile of Mr. Aman Mehta

Mr. Aman Mehta has been a director of the Company since 2004. An Economics graduate, he has over 35 years of experience in various positions with the HSBC Group. He headed HSBC operations in the Middle East, America, Australia and Asia Pacific.

Mr. Mehta is not related to any of the Director or Promoter of the Company.



## BSR&Co.LLP

**Chartered Accountants** 

14th Floor, Central B Wing and North C Wing, Nesco IT Park 4, Nesco Center, Western Express Highway, Goregaon (East), Mumbai - 400 063 Telephone: +91 22 6257 1000 Fax: +91 22 6257 1010

## **Independent Auditors' Report**

# To the Board of Directors of Wockhardt Limited

## Report on the audit of the Standalone Annual Financial Results

## **Opinion**

We have audited the accompanying standalone annual financial results of Wockhardt Limited (hereinafter referred to as the "Company") for the year ended 31 March 2021, attached herewith, being submitted by the Company pursuant to the requirement of Regulation 33 of the SEBI (Listing Obligations and Disclosure Requirements) Regulations, 2015, as amended ('Listing Regulations').

In our opinion and to the best of our information and according to the explanations given to us, the aforesaid standalone annual financial results:

- a. are presented in accordance with the requirements of Regulation 33 of the Listing Regulations in this regard; and
- b. give a true and fair view in conformity with the recognition and measurement principles laid down in the applicable Indian Accounting Standards, and other accounting principles generally accepted in India, of the net profit and other comprehensive income and other financial information for the year ended 31 March 2021.


### **Basis for Opinion**

We conducted our audit in accordance with the Standards on Auditing ("SAs") specified under section 143(10) of the Companies Act, 2013 ("the Act"). Our responsibilities under those SAs are further described in the Auditor's Responsibilities for the Audit of the Standalone Annual Financial Results section of our report. We are independent of the Company, in accordance with the Code of Ethics issued by the Institute of Chartered Accountants of India together with the ethical requirements that are relevant to our audit of the financial statements under the provisions of the Act, and the Rules thereunder, and we have fulfilled our other ethical responsibilities in accordance with these requirements and the Code of Ethics. We believe that the audit evidence we have obtained, is sufficient and appropriate to provide a basis for our opinion on the Standalone annual financial results.

# Management's and Board of Directors' Responsibilities for the Standalone Annual Financial Results

These standalone annual financial results have been prepared on the basis of the standalone annual financial statements.

The Company's Management and the Board of Directors are responsible for the preparation and presentation of these standalone annual financial results that give a true and fair view of the net profit/loss and other comprehensive income and other financial information in accordance with the recognition and measurement principles laid down in Indian Accounting Standards prescribed under



## Wockhardt Limited

# Management's and Board of Directors' Responsibilities for the Standalone Annual Financial Results (Continued)

Section 133 of the Act and other accounting principles generally accepted in India and in compliance with Regulation 33 of the Listing Regulations. This responsibility also includes maintenance of adequate accounting records in accordance with the provisions of the Act for safeguarding of the assets of the Company and for preventing and detecting frauds and other irregularities; selection and application of appropriate accounting policies; making judgments and estimates that are reasonable and prudent; and the design, implementation and maintenance of adequate internal financial controls, that were operating effectively for ensuring accuracy and completeness of the accounting records, relevant to the preparation and presentation of the standalone annual financial results that give a true and fair view and are free from material misstatement, whether due to fraud or error.

In preparing the standalone annual financial results, the Management and the Board of Directors are responsible for assessing the Company's ability to continue as a going concern, disclosing, as applicable, matters related to going concern and using the going concern basis of accounting unless the Board of Directors either intends to liquidate the Company or to cease operations, or has no realistic alternative but to do so.

The Board of Directors is responsible for overseeing the Company's financial reporting process

## Auditor's Responsibilities for the Audit of the Standalone Annual Financial Results

Our objectives are to obtain reasonable assurance about whether the standalone annual financial results as a whole are free from material misstatement, whether due to fraud or error, and to issue an auditor's report that includes our opinion. Reasonable assurance is a high level of assurance, but is not a guarantee that an audit conducted in accordance with SAs will always detect a material misstatement when it exists. Misstatements can arise from fraud or error and are considered material if, individually or in the aggregate, they could reasonably be expected to influence the economic decisions of users taken on the basis of these standalone annual financial results.

As part of an audit in accordance with SAs, we exercise professional judgment and maintain professional skepticism throughout the audit. We also:

- Identify and assess the risks of material misstatement of the standalone annual financial results, whether due to fraud or error, design and perform audit procedures responsive to those risks, and obtain audit evidence that is sufficient and appropriate to provide a basis for our opinion. The risk of not detecting a material misstatement resulting from fraud is higher than for one resulting from error, as fraud may involve collusion, forgery, intentional omissions, misrepresentations, or the override of internal control.
- Obtain an understanding of internal control relevant to the audit in order to design audit procedures that are appropriate in the circumstances. Under Section 143(3) (i) of the Act, we are also responsible for expressing our opinion through a separate report on the complete set of standalone financial statements on whether the company has adequate internal financial controls with reference to financial statements in place and the operating effectiveness of such controls.
- Evaluate the appropriateness of accounting policies used and the reasonableness of accounting estimates and related disclosures in the standalone annual financial results made by the Management and Board of Directors.

# Independent Auditors' Report (Continued) Wockhardt Limited

# Auditor's Responsibilities for the Audit of the Standalone Annual Financial Results (Continued)

- Conclude on the appropriateness of the Management and Board of Directors use of the going concern basis of accounting and, based on the audit evidence obtained, whether a material uncertainty exists related to events or conditions that may cast significant doubt on the appropriateness of this assumption. If we conclude that a material uncertainty exists, we are required to draw attention in our auditor's report to the related disclosures in the standalone annual financial results or, if such disclosures are inadequate, to modify our opinion. Our conclusions are based on the audit evidence obtained up to the date of our auditor's report. However, future events or conditions may cause the Company to cease to continue as a going concern.
- Evaluate the overall presentation, structure and content of the standalone annual financial results, including the disclosures, and whether the standalone annual financial results represent the underlying transactions and events in a manner that achieves fair presentation.

We communicate with those charged with governance regarding, among other matters, the planned scope and timing of the audit and significant audit findings, including any significant deficiencies in internal control that we identify during our audit.

We also provide those charged with governance with a statement that we have complied with relevant ethical requirements regarding independence, and to communicate with them all relationships and other matters that may reasonably be thought to bear on our independence, and where applicable, related safeguards.

## **Other Matters**

The standalone annual financial results include the results for the quarter ended 31 March 2021 being the balancing figure between the audited figures in respect of the full financial year and the published unaudited year to date figures up to the third quarter of the current financial year which were subject to limited review by us.

For BSR & Co. LLP

Chartered Accountants
Firm's Registration No. 101248W/W-100022

Koosai Lehery

Partner

Membership No: 112399 ICAI UDIN:21112399AAAABO8692


Place: Mumbai Date: 27 May 2021

Registered Office: D-4 MIDC, Chikalthana, Aurangabad - 431 006

Global Headquarters: Wockhardt Towers, Bandra Kurla Complex, Bandra (East), Mumbai 400 051 CIN:L24230MH1999PLC120720

Tel: 91 22 2653 4444 ; Fax: 91 22 2652 3905; e-mail id : investorrelations@wockhardt.com; Website: www.wockhardt.com

	PARTICULARS	3 MONTHS ENDED 31/03/2021	3 MONTHS ENDED 31/12/2020	3 MONTHS ENDED 31/03/2020	YEAR ENDED 31/03/2021	YEAR ENDED 31/03/2020
	(Refer notes below)	Audited (Refer Note 6)	Unaudited	Audited (Refer Note 6)	Audited	Audited
	Income from Continuing Operations	(Holes Hole o)		(Refer Note 6)		
	(a) Revenue from Continuing operations	261.75	252.97	162.21	987.26	890.0
	(b) Other income	6.31	9.72	12.62	40.73	43.00
$\overline{}$	Total income	268.06	262.69	174.83	1,027.99	933.0
	Expenses from Continuing Operations					
	(a) Cost of materials consumed	59.02	77.07	65.32	253.10	236.7
	(b) Purchase of stock-in-trade	38.70	45.63	25.66	164.97	85.2
	(c) Changes in inventories of finished goods, work-in-progress					
	and stock-in-trade (d) Employee benefits expense	25.96	(35.78)	(32.26)	(1.78)	(8.6
	(e) Finance costs	58.25	77.44	70.71	293.36	325.4
-	(f) Depreciation and amortisation expense	45.46	49.20	58.05	200.24	220.1
	(g) Exchange fluctuation loss / (gain), net	52.31	42.72	44.48	184.08	173.3
_	(h) Other expenses	(1.95)	8.04	(30.82)	28.70	(42.8)
	Total expenses	103.55	88.63	123.93	386.61	427.2
_	Loss before exceptional items and tax from Continuing	381.30	352.95	325.07	1,509.28	1,416.7
	Operations (1-2)	(113.24)	(90.26)	(150.24)	(481.29)	(483.6
	Discontinued Operations					
	Profit before exceptional items and tax from Discontinued		-	30.43	13.87	145.3
_	Operations			DELEXANT NEWS		
	Exceptional items- credit/(charge)				CS-PAGE STATE	
	a) Continuing Operations- Refer note 3	-		-	(142.48)	-
	b) Discontinued Operations- Refer note 2			-	1,470.32	
	Total- Exceptional items	-		-	1,327.84	
1	Loss after exceptional items before tax from Continuing Operations (3 ± 5a)	(113.24)	(90.26)	(150.24)	(623.77)	(483.68
	Tax expense of continuing operations :					
	Current tax - credit	(28.36)	(22.16)	(10.65)	(136.80)	(50.80
	Tax pertaining to earlier years	-	-	-		3.69
	Deferred tax - (credit)/charge- (Net)	(37.83)	0.57	(41.33)	(94.93)	(110.89
	Net Loss from Continuing Operations (6 ± 7)	(47.05)	(68.67)	(98.26)	(392.04)	(325.68
	Profit after exceptional items before tax from Discontinued	-	-	30.43	1,484.19	145.36
10	Operations (4 ± 5b)					
0 7	ax expense of discontinued operations:				1500000	
	Current tax - charge			10.65	311.49	50.80
1	Deferred tax - charge - (Net)			10.00	187,37	50.80
	Profit from Discontinued Operations (9 ± 10)		-	19.78	985.33	94.56
2 P	Profit / (Loss) for the period (8 ±11)	(47.05)	(68.67)	(78.48)	593.29	(231.12
	) Other Comprehensive Income	1	(00.07)	(10.40)	353.23	(231.12
	Continuing Operations					
	Items that will not be reclassified to Profit or Loss -	(4.99)	1.51	7.28	(0.43)	6.02
(	charge)/credit (consisting of re-measurement of net defined				(0.10)	0.0.
b	enefit (liability)/asset)					
H)	Income tax relating to items that will not be reclassified to	1.73	(0.53)	(2.53)	0.14	72 40
P	Profit or Loss - credit/(charge)		(0.00)	(2.55)	0.14	(2.10
iii	Other Comprehensive Income (net of tax)	(3.26)	0.98	4.75	(0.29)	3.92
fr	rom continuing operations	( )		4.10	(0.20)	3.84
b	Other Comprehensive Income					
-	Discontinued Operations					
(i)	Items that will not be reclassified to Profit or Loss -			(0.04)	(0.00)	00.47
	charge)/credit (consisting of re-measurement of net defined			(0.04)	(0.04)	(0.17)
b	enefit (liability)/asset)					
in	Income tay relation to items that will and be seen to					
II)	Income tax relating to items that will not be reclassified to rofit or Loss - credit/(charge)	-	-	0.01	0.01	0.06
	Other Comprehensive Income (net of tax)	-	-	(0.03)	(0.03)	(0.11)
_	om discontinued operations					
T	otal Comprehensive Income [12 ± 13a(iii) ± 13b(iii)]	(50.31)	(67.69)	(73.76)	592.97	(227.31)
4 P	aid-up equity share capital (face value of Rs. 5/- each)	55.39	55.39	55.37	55.39	55.37
10	ther Equity excluding Revaluation Reserves as per balance		PERSONAL PROPERTY OF		1,550.37	939.25
_	heet					
E	arnings per share for continuing operations (face value of Rs.					
	(- each)					
	not annualised)					
	) Basic (Rs.)	(4.25)*	(6.20)*	(8.87)*	(35.40)	(29.42)
	) Diluted (Rs.)	(4.25)*	(6.20)*	(8.87)*	(35.40)	(29.42)
E	arnings per share for discontinued operations (face value of Rs.					
	- each)					
	not annualised)					
	) Basic (Rs.)		-	1.79*	88.97	8.54
	) Diluted (Rs.)	-	-	1.78*	88.58	8.50
E	armings per share for continuing and discontinued operations					0.50
(fe	ace value of Rs. 5/- each)					
("1	not annualised)					
(a)	) Basic (Rs.)	(4.25)*	(6.20)*	(7.08)*	53.57	(20.88)
100		1				2 2 1 3 1 3 N N N



### Notes To Standalone Results :-

- 1) The results were reviewed by the Audit Committee and approved by the Board of Directors at their meetings held on May 27, 2021. The Statutory Auditors have expressed an unmodified audit opinion with respect to the Audited Financial Results of the Company for the quarter/year ended March 31, 2021.
- The Board of Directors, in their meeting held on June 09, 2020, concluded the Business transfer agreement ("BTA") entered into between the Company and Dr. Reddy's Laboratories Limited ("Purchaser") dated February 12, 2020 read with amendments made time to time for the transfer of the business comprising 62 products and line extensions along with related assets and liabilities, contracts, permits, intellectual properties, employees, marketing, sales and distribution of the same in the Domestic Branded Division in India, Nepal, Bhutan, Sri Lanka and Maldives, and the manufacturing facility at Baddi, Himachal Pradesh, where some of the products which are being transferred were manufactured (together the "Business Undertaking"), to the Purchaser. The consideration for the above said transfer of Business Undertaking for Rs. 1,850 crore was structured as per following :
  - a) an amount equal to Rs. 1,550 crore (including a deposit of Rs. 67 crore in escrow account towards adjustments for, inter alia, Net working capital, employee liabilities and certain other contractual and statutory liabilities) to be paid on the Closing Date under the BTA. The said amount has been paid by the Purchaser to the Company during the year ended March 31, 2021 including release of Rs. 63 crore out of the original escrow account of Rs.67 crore
  - b) balance amount equal to Rs. 300 crore out of total consideration of Rs. 1,850 crore has been held back ("Holdback Amount"), by the Purchaser on the Closing Date (i.e., June 09, 2020) for assessment of the impact of the COVID-19 pandemic on the Business Undertaking and shall be released as equal to 2 (two) times the amount by which the revenue exceeds Rs. 480 crore from sales of the products forming part of the said Business Undertaking by the Purchaser during the 12 months post-closing date.

The profit from aforesaid Transfer of Business Undertaking (excluding the Holdback Amount of Rs. 300 crore) amounting to Rs. 1,470.32 crore has been shown as 'Exceptional Items - discontinued operations'.

- During the year ended March 31,2021, the Company reassessed the commercial prospects of the Nutrition Business and decided not to pursue it in near future and therefore, the Nutrition Business assets were classified as assets held for disposal and an impairment loss of Rs. 142.48 crore has been recognised under the head 'Exceptional items - continuing operations'.
- The Company continues to monitor the impact of COVID-19 on it businesses across the globe, its customers, vendors, employees, productions, supply chain and logistics etc. The Company has exercised due care in significant accounting judgements and estimates in relation to recoverability of receivables, investments and inventories based on the information available to date, both internal and external, while preparing the Company's financial results for the
- During the quarter ended March 31, 2021, the Company has allotted 4,200 (Year to date 46,150) Equity shares of face value of Rs. 5/- each pursuant to exercise of employee stock options.
- Figures for the quarter ended March 31, 2021 and March 31, 2020 are the balancing figures between the audited figures of the full financial year and the reviewed figures upto the third quarter of the relevant financial year.
- The Company is exclusively into Pharmaceutical business Segment.
- Previous period / year figures have been recast / re-grouped to conform to the current year's presentation.

FOR WOCKHARDT LIMITED

Invercent C

H F KHORAKIWALA

CHAIRMAN DIN: 00045608

Mumbai

Date: May 27, 2021

Registered Office: D-4 MtDC, Chikalthana, Aurangabad - 431 006 Global Headquarters: Wockhardt Towers, Bandra Kurla Complex, Bandra (East), Mumbai 400 051

## STATEMENT OF STANDALONE ASSETS AND LIABILITIES

(Rs. in Crore) **PARTICULARS** As at Year End As at Year End 31/03/2021 31/03/2020 Audited Audited ASSETS 1 Non- Current assets (a) Property, Plant and Equipment 1,057.04 (b) Right of use assets 1,439.07 (c) Capital work-in-progress 523.60 580.94 306.50 305.29 (d) Intangible assets (e) Intangible assets under development 103.02 24.34 409.20 (f) Financial assets (i) Investments in subsidiaries 296.82 (ii) Other Investments 296.82 0.45 0.45 (iii) Loans 40.62 (iv) Other non-current financial assets 38.16 (g) Non-current tax assets (Net) 0.84 56.63 (h) Deferred tax assets (Net) 96.26 96.26 155.11 (i) Other non-current assets 247.40 66,47 67.60 Sub-total- Non-current assets 3,055.93 3,152.96 2 Current assets (a) Inventories 347.47 (b) Financial assets 314.93 (i) Trade receivables 954.77 (ii) Cash and cash equivalents 939.66 (iii) Bank balances (other than Cash and cash equivalents) 78.98 108.46 59,42 (iv) Other current financial assets 49.02 66.23 (c) Other current assets 8.58 (d) Assets classified as held for sale 187.81 129.26 144.29 56.64 Sub-total - Current assets 1,838.97 1,606.55 TOTAL ASSETS 4,894.90 4,759.51 **EQUITY AND LIABILITIES** 1 Equity (a) Equity share capital 55.39 (b) Other Equity 55.37 1,550,37 939.25 Sub-total- Equity 1,605.76 994.62 2 Liabilities I. Non- Current liabilities (a) Financial liabilities (i) Borrowings 259.45 519.50 (ii) Lease Liabilities 393.71 424.87 (b) Provisions 33.19 (c) Other non-current liabilities 32.10 483,17 Sub-total- Non-current liabilities 686.35 1,459.64 II. Current liabilities (a) Financial liabilities (i) Borrowings 1,066.11 (ii) Trade payables 880.80 a. Total outstanding dues of Micro enterprises and Small enterprises 22.21 34.91 b. Total outstanding dues of creditors other than micro enterprises and small enterprises 362,92 489.45 (iii) Lease Liabilities 70.77 (iv) Other current financial liabilities 69.41 459.70 (b) Other current liabilities 702.98 525.99 71.62 (c) Provisions (d) Current tax liabilities (Net) 30.88 43,85 (e) Liabilities classified as held for sale 64.21 0.81 11.42 Sub-total- Current liabilities 2,602.79 2,305.25 **Total Liabilities** 3,289.14 3,764.89 TOTAL EQUITY AND LIABILITIES 4,894.90 4,759.51

FOR WOCKHARDT LIMITED

Imarana 2

H F KHORAKIWALA CHAIRMAN DIN: 00045608


Mumbai Date : May 27, 2021

M.

Registered Office: D-4 MIDC, Chikalthana, Aurangabad - 431 006 Global Headquarters: Wockhardt Towers, Bandra Kurla Complex, Bandra (East), Mumbai 400 051

## AUDITED CASH FLOW STATEMENT FOR YEAR ENDED MARCH 31, 2021

PARTICULARS	YEAR	YEAR
	ENDED	ENDE
	31/03/2021	31/03/202
(Refer notes below)	Audited	Audite
Cash flow from/(used in) Operating activities		
Loss before tax from Continuing Operations	(623.77)	(483.68
Profit before tax from Discontinued Operations	1,484.19	145.3
Adjustments for:	1,404.10	140.0
Profit from transfer of Business Undertaking	(1,470.32)	
Impairment loss on nutrition business assets	142.48	
Depreciation and amortisation expense	184.08	174.95
Allowance for credit loss	(4.72)	22.13
Doubtful advances	1.67	4.13
Bad Debts	9.61	3.69
Loss on assets sold/write off of fixed assets (net)	0.23	1.61
Finance costs	200.24	220.11
Net unrealised foreign exchange fluctuation gain	(20.32)	(34.06
Interest income	(18.05)	(7.94
Employee share based payments expenses	1.75	2.26
Liabilities no longer required written back	(13.93)	(20.77
Fair valuation impact on deposits	(7.60)	0.02
Guarantee fees income	(7.69)	(10.17
	(134.55)	17.64
Movements in Working capital		
(Increase)/Decrease in Inventories	(30.17)	28.74
Decrease in trade receivables	12.81	88.23
(Increase)/Decrease in Loans and Advances and other assets	(52.24)	98.12
(Decrease)/Increase in Liabilities and provisions	(112.49)	85.93
Decrease in Trade payables	(136.05)	(96.65
Cash (used in)/generated from operations	(452.69)	222.01
Income tax paid	(111.28)	(0.50
Net cash (outflow)/inflow from Operating activities	(563.97)	221.51
Cash flow from/(used in) Investing activities		
Purchase of Property, Plant and Equipment and Capital work-	(16.47)	(18.32
in progress		
Proceeds from sale of Property, Plant and Equipment	0.90	0.14
Purchase of Intangible assets and Intangible assets under	(509.21)	(3.91
development  Consideration received from Transfer of Business		
Undertaking, net	1,534.50	-
Margin money under lien and Bank balances (other than cash and cash equivalents)	(9.48)	(0.24
Interest received	14.10	6.18
Net cash inflow/(outflow) Investing activities	1,014.34	(16.15
Cash flow from/(used in) Financing activities		
Proceeds from Issuance of Equity share capital	0.02	0.03
Redemption of Preference shares	(330.00)	-
Premium on redemption of Preference shares	(24.24)	
Repayment of long-term borrowings (other than preference shares above)	(191.55)	(268.31
Short-term borrowings (net)	29.23	3.56
Loans from Related parties	410.00	208.40
Repayment of loans taken from Related parties	(149.11)	
Repayment of Lease liabilities ( refer note 3 below)	(71.92)	(70.41
Finance costs paid (including preference dividend)	(151.75)	(147.56
Equity Dividend paid (including dividend distribution tax, if any) to IEPF	(0.53)	0.32
Net cash outflow from Financing activities	(479.85)	(273.97
Net Decrease in Cash and Cash equivalents	(29.48)	(68.61
Cash and cash equivalents as at the beginning of the year	108.46	177.07
Cash and cash equivalents as at the end of the year	78.98	108.46



Registered Office: D-4 MIDC, Chikalthana, Aurangabad - 431 006 Global Headquarters: Wockhardt Towers, Bandra Kurla Complex, Bandra (East), Mumbai 400 051

Reconciliation of cash and cash equivalents as per the cash flow statement

	As at 31/03/2021	As at 31/03/2020
Cash and cash equivalents as per above comprise of the following		
Cash	0.08	0.01
Balance with banks:		0.01
- in current account	78.90	108.45
Balance as per the Statement of cash flows	78.98	108.46

#### Notes:

- 1. The above statement of cash flows has been prepared under the indirect method as set out in Ind AS 7 'Statement of Cash Flows'.
- 2. Income taxes paid are treated as arising from operating activities and are not bifurcated between investing and financing activities.
- Repayment of lease liabilities consists of:
   Payment of interest Rs.44.43 crore (Previous year Rs. 47.05 crore)
   Payment of Principal Rs. 27.49 crore (Previous year Rs. 23.36 crore)

4. The cash flows of the Discontinued Operations for the year are presented below:

Particulars	YEAR ENDED 31/03/2021	YEAR ENDED 31/03/2020
Net cash inflow from Operating activities	5.82	153.14
Net cash inflow/(outflow) from Investing activities	1,534.50	(0.41
Net cash inflow from Financing activities	-	-

5. Figures in bracket indicate cash outflow.

FOR WOCKHARDT LIMITED

Mumbai

Date: May 27, 2021

H F KHORAKIWALA

Inverence 2

(De in Cross)

CHAIRMAN DIN: 00045608

#### BSR&Co.LLP

**Chartered Accountants** 

14th Floor, Central B Wing and North C Wing, Nesco IT Park 4, Nesco Center, Western Express Highway, Goregaon (East), Mumbai - 400 063

Telephone: +91 22 6257 1000 Fax: +91 22 6257 1010

#### **Independent Auditors' Report**

## To the Board of Directors of Wockhardt Limited

#### Report on the audit of the Consolidated Annual Financial Results

#### **Opinion**

We have audited the accompanying consolidated annual financial results of Wockhardt Limited (hereinafter referred to as the "Holding Company") and its subsidiaries (Holding Company and its subsidiaries together referred to as "the Group") for the year ended 31 March 2021 ("the Statement" or "consolidated annual financial results"), attached herewith, being submitted by the Holding Company pursuant to the requirement of Regulation 33 of the SEBI (Listing Obligations and Disclosure Requirements) Regulations, 2015, as amended ('Listing Regulations').

In our opinion and to the best of our information and according to the explanations given to us and based on the consideration of reports of other auditors on separate audited financial statements/financial information of the subsidiaries, the aforesaid consolidated annual financial results:

a. include the annual financial results/financial information of the following entities

	Name of the entity	Relationship
1)	Wockhardt UK Holdings Limited (including its following subsidiaries and its step-down subsidiaries)	Wholly owned subsidiary
	a) Wallis Group Limited	
	b) The Wallis Laboratory Limited	
	c) Wallis Licensing Limited	
	d) Wockhardt Farmaceutica Do Brasil Ltda	
2)	Wockhardt Infrastructure Development Limited	Wholly owned subsidiary
3)	Wockhardt Europe Limited (including its following wholly owned subsidiary)	Wholly owned subsidiary
	a) Wockhardt Nigeria Limited	
4)	Wockhardt Medicines Limited	Wholly owned subsidiary



#### Wockhardt Limited

#### Opinion (Continued)

Name of the entity	Relationship
5)Wockhardt Bio AG	Subsidiary
(including its following subsidiaries and its step-down subsidiaries)	
a) CP Pharmaceuticals Limited	
b) CP Pharma (Schweiz) AG	
c) Z & Z Services GmbH	
d) Wockhardt USA LLC	
e) Wockhardt UK Limited	
f) Wockpharma Ireland Limited	
g) Pinewood Laboratories Limited	
h) Pinewood Healthcare Limited	
i) Laboratories Negma S.A.S.	
j) Wockhardt France (Holdings) S.A.S.	
k) Wockhardt Holding Corp	
l) Morton Grove Pharmaceuticals Inc.	
m) MGP Inc.	
n) Laboratories Pharma 2000 S.A.S.	
o) Niverpharma S.A.S.	
p) Negma Beneulex S.A.	
q) Phytex S.A.S.	
r) Wockhardt Farmaceutica SA DE CV	
s) Wockhardt Services SA DE CV	
t) Wockhardt Bio (R) LLC	
u) Wockhardt Bio Pty Limited	
v) Wockhardt Bio Limited	

- b. are presented in accordance with the requirements of Regulation 33 of the Listing Regulations in this regard; and
- c. give a true and fair view in conformity with the recognition and measurement principles laid down in the applicable Indian Accounting Standards, and other accounting principles generally accepted in India, of consolidated net profit and other comprehensive income and other financial information of the Group for the year ended 31 March 2021.

#### **Basis for Opinion**

We conducted our audit in accordance with the Standards on Auditing ("SAs") specified under section 143(10) of the Companies Act, 2013 ("the Act"). Our responsibilities under those SAs are further described in the Auditor's Responsibilities for the Audit of the Consolidated Annual Financial Results section of our report. We are independent of the Group in accordance with the Code of Ethics issued by the Institute of Chartered Accountants of India together with the ethical requirements that are relevant to our audit of the financial statements under the provisions of the Act, and the Rules thereunder, and we have fulfilled our other ethical responsibilities in accordance with these requirements and the Code of Ethics.

#### Wockhardt Limited

#### Basis for Opinion (Continued)

We believe that the audit evidence obtained by us along with the consideration of audit reports of the other auditors referred to in sub paragraph (a) of the "Other Matters" paragraph below, is sufficient and appropriate to provide a basis for our opinion on the consolidated annual financial results.

## Management's and Board of Directors' Responsibilities for the Consolidated Annual Financial Results

These consolidated annual financial results have been prepared on the basis of the consolidated annual financial statements.

The Holding Company's Management and the Board of Directors are responsible for the preparation and presentation of these consolidated annual financial results that give a true and fair view of the consolidated net profit/ loss and other comprehensive income and other financial information of the Group in accordance with the recognition and measurement principles laid down in Indian Accounting Standards prescribed under Section 133 of the Act and other accounting principles generally accepted in India and in compliance with Regulation 33 of the Listing Regulations. The respective Management and Board of Directors of the companies included in the Group are responsible for maintenance of adequate accounting records in accordance with the provisions of the Act for safeguarding of the assets of each company and for preventing and detecting frauds and other irregularities; selection and application of appropriate accounting policies; making judgments and estimates that are reasonable and prudent; and the design, implementation and maintenance of adequate internal financial controls, that were operating effectively for ensuring accuracy and completeness of the accounting records, relevant to the preparation and presentation of the consolidated annual financial results that give a true and fair view and are free from material misstatement, whether due to fraud or error, which have been used for the purpose of preparation of the consolidated annual financial results by the Management and the Directors of the Holding Company, as aforesaid.

In preparing the consolidated annual financial results, the Management and the respective Board of Directors of the companies included in the Group are responsible for assessing the ability of each company to continue as a going concern, disclosing, as applicable, matters related to going concern and using the going concern basis of accounting unless the respective Board of Directors either intends to liquidate the company or to cease operations, or has no realistic alternative but to do so.

The respective Board of Directors of the companies included in the Group is responsible for overseeing the financial reporting process of each company.

#### Auditor's Responsibilities for the Audit of the Consolidated Annual Financial Results

Our objectives are to obtain reasonable assurance about whether the consolidated annual financial results as a whole are free from material misstatement, whether due to fraud or error, and to issue an auditor's report that includes our opinion. Reasonable assurance is a high level of assurance, but is not a guarantee that an audit conducted in accordance with SAs will always detect a material misstatement when it exists. Misstatements can arise from fraud or error and are considered material if, individually or in the aggregate, they could reasonably be expected to influence the economic decisions of users taken on the basis of these consolidated annual financial results.



#### Wockhardt Limited

## Auditor's Responsibilities for the Audit of the Consolidated Annual Financial Results (Continued)

As part of an audit in accordance with SAs, we exercise professional judgment and maintain professional skepticism throughout the audit. We also:

- Identify and assess the risks of material misstatement of the consolidated annual financial results, whether due to fraud or error, design and perform audit procedures responsive to those risks, and obtain audit evidence that is sufficient and appropriate to provide a basis for our opinion. The risk of not detecting a material misstatement resulting from fraud is higher than for one resulting from error, as fraud may involve collusion, forgery, intentional omissions, misrepresentations, or the override of internal control.
- Obtain an understanding of internal control relevant to the audit in order to design audit procedures that are appropriate in the circumstances. Under Section 143(3) (i) of the Act, we are also responsible for expressing our opinion through a separate report on the complete set of financial statements on whether the company has adequate internal financial controls with reference to financial statements in place and the operating effectiveness of such controls.
- Evaluate the appropriateness of accounting policies used and the reasonableness of accounting estimates and related disclosures in the consolidated financial results made by the Management and Board of Directors.
- Conclude on the appropriateness of the Management and Board of Directors use of the going concern basis of accounting and, based on the audit evidence obtained, whether a material uncertainty exists related to events or conditions that may cast significant doubt on the appropriateness of this assumption. If we conclude that a material uncertainty exists, we are required to draw attention in our auditor's report to the related disclosures in the consolidated annual financial results or, if such disclosures are inadequate, to modify our opinion. Our conclusions are based on the audit evidence obtained up to the date of our auditor's report. However, future events or conditions may cause the Group to cease to continue as a going concern.
- Evaluate the overall presentation, structure and content of the consolidated annual financial results, including the disclosures, and whether the consolidated annual financial results represent the underlying transactions and events in a manner that achieves fair presentation.
- Obtain sufficient appropriate audit evidence regarding the financial results/ financial information of the entities within the Group to express an opinion on the consolidated annual financial results. We are responsible for the direction, supervision and performance of the audit of financial information of such entities included in the consolidated financial results of which we are the independent auditors. For the other entities included in the consolidated annual financial results, which have been audited by other auditors, such other auditors remain responsible for the direction, supervision and performance of the audits carried out by them. We remain solely responsible for our audit opinion. Our responsibilities in this regard are further described in para (a) of the section titled "Other Matters" in this audit report.

We communicate with those charged with governance of the Holding Company and such other entities included in the consolidated annual financial results of which we are the independent auditors regarding, among other matters, the planned scope and timing of the audit and significant audit findings, including any significant deficiencies in internal control that we identify during our audit.



#### Wockhardt Limited

## Auditor's Responsibilities for the Audit of the Consolidated Annual Financial Results (Continued)

We also provide those charged with governance with a statement that we have complied with relevant ethical requirements regarding independence, and to communicate with them all relationships and other matters that may reasonably be thought to bear on our independence, and where applicable, related safeguards.

We also performed procedures in accordance with the circular No CIR/CFD/CMD1/44/2019 issued by the SEBI under Regulation 33(8) of the Listing Regulations, as amended, to the extent applicable.

#### **Other Matters**

- (a) The consolidated annual financial results include the audited financial results/ financial information of twenty-six subsidiaries, whose financial statements/ financial information reflect Group's share of total assets (before consolidation adjustments) of Rs. 7,283.40 crores as at 31 March 2021, total revenue (before consolidation adjustments) of Rs. 2,849.15 crores and total net profit after tax (before consolidation adjustments) of Rs. 169.58 crores and net cash inflows of Rs. 26.29 crores for the year ended on that date, as considered in the consolidated annual financial results, which have been audited by their respective independent auditors. The independent auditors' reports on financial statements / financial information of these entities have been furnished to us by the management and our opinion on the consolidated annual financial results, in so far as it relates to the amounts and disclosures included in respect of these entities, is based solely on the report of such auditors and the procedures performed by us are as stated in paragraph above. Our opinion on the consolidated annual financial results is not modified in respect of the above matter with respect to our reliance on the work done and the report of the other auditors;
- (b) The consolidated annual financial results include the results for the quarter ended 31 March 2021 being the balancing figure between the audited figures in respect of the full financial year and the published unaudited year to date figures up to the third quarter of the current financial year which were subject to limited review by us.

For BSR & Co. LLP

Chartered Accountants

Firm's Registration No. 101248W/W-100022

Koosai Lehery

Partner

Membership Number: 112399 ICAI UDIN: 21112399AAAABR1608


Place: Mumbai Date: 27 May 2021

Registered Office: D-4 MIDC, Chikalthana, Aurangabad - 431 006 Global Headquarters: Wockhardt Towers, Bandra Kurla Complex, Bandra (East), Mumbai 400 051

CIN: L24230MH1999PLC120720

Tel: 91 22 2653 4444; Fax: 91 22 2652 3905; e-mail id: investorrelations@wockhardt.com, Website: www.wockhardt.com

	PARTICULARS 3 MONTHS 3 MONTHS YEAR YEAR						
	PARTICOLARO	ENDED 31/03/2021	3 MONTHS ENDED 31/12/2020	3 MONTHS ENDED 31/03/2020	YEAR ENDED 31/03/2021	YEAR ENDED 31/03/2020	
	(Refer Notes Below)	Audited (Refer Note 8)	Unaudited	Audited (Refer Note 8)	Audited	Audited	
1	Income from Continuing Operations						
	(a) Revenue from Continuing operations	631.96	764.02	686.93	2,708.30	2,843.5	
	(b) Other income	7.54	100.54	13.73	132.27	38.	
	Total income	639.50	864.56	700.66	2,840.57	2,882.	
	Expenses from Continuing Operations						
	(a) Cost of materials consumed (b) Purchase of stock-in-trade	171.91	176.21	180.30	682.43	621.	
	(c) Changes in inventories of finished goods, work-in-progress and stock-in-trade	109.20	184.27	116.72	579.90	507.	
	(c) changes in inventories of missied goods, work-in-progress and stock-in-trade	28.16	(45.54)	(18.35)	(126.84)	74.0	
	(d) Employee benefits expense	161.35	204.04				
	(e) Finance costs	161.25 54.63	201.84	175.34 61.44	762.95	743.	
	(f) Depreciation and amortisation expense	65.03	67.88	60.87	249.08 246.02	275. 224.	
	(g) Exchange fluctuation loss / (gain), net	(14.20)	(2.59)	(7.44)	2.46	(21.:	
	(h) Other expenses	241.70	191.45	226.91	870.43	799,	
	Total expenses	817.68	833.37	795.79	3,266.43	3,224.1	
	Profit/ (Loss) before exceptional items and tax from Continuing Operations (1-	(178.18)	31.19	(95.13)	(425.86)	(342.0	
	2)						
	Discontinued Operations Profit before exceptional items and tax from Discontinued Operations			30.43	13.87	145.	
	Exceptional items- credit/(charge)			30.13	25.07	140	
	a) Continuing Operations- (Refer note 4)			V	(142.48)		
	b) Discontinued Operations- (Refer note 3)				1,470.32		
	Total Exceptional Items	-			1,327.84		
	Profit/ (Loss) after exceptional items before tax from Continuing Operations (3	(178.18)	31.19	(95.13)	(568.34)	(342.	
	± 5a)						
	Tax expense of continuing operations :	76.5					
	Current tax - credit	(32.41)	(10.12)	(28.45)	(120.82)	(48.4	
	Tax pertaining to earlier years		-	3.69	-	3.0	
	Deferred tax - (credit)/ charge	(38.93)	8.91	(119.10)	(150.79)	(159.3	
	Net Profit / (Loss) from Continuing Operations (6 ± 7)	(106.84)	32.40	48.73	(296.73)	(137.9	
	Profit after exceptional items before tax from Discontinued Operations (4 ± 5b)		-	30.43	1,484.19	145.3	
	Tax expense of discontinued operations:						
	Current tax - charge						
3	Deferred tax - charge (Net)			10.65	311.49	50.8	
	Profit from Discontinued Operations (9 ± 10)	-	-	40.70	187.37		
	Profit / (Loss) for the period (8 ±11)	(106.84)	32.40	19.78	985.33	94.5	
	Attributable to :	(100.04)	32.40	68.51	688.60	(43.3	
	Equity shareholders of the Company	(92.79)	15.24	48.29	686.06	len :	
	Non - Controlling Interest	(14.05)	17.16	20.22	2.54	(69.2 25.8	
3	Other Comprehensive Income from Continuing Operations				2.54	23.0	
	(a) Items that will not be reclassified to Profit or Loss - (charge)/ credit (consisting of re-measurement of net defined benefit (liability) / asset)	(25.98)	1.14	10.32	(23.21)	(2.9	
	(b) Income tax relating to items that will not be reclassified to Profit or Loss - (charge)/ credit	5.72	(0.46)	(6.00)	4.47	(3.4	
	(c) Items that will be reclassified to Profit or Loss - (charge)/ credit (Consisting of	(35.61)	41.10	57.20	14.70	107.3	
	Exchange differences on translating the financial statements of foreign	(55.01)	41.10	57.20	14.79	107.3	
	operations)						
	(d) Other Comprehensive Income (Net of tax) from continuing operations (a ± b ±	(55.87)	41.78	61.53	(2.05)	400.0	
	c)	(33.07)	41.78	61.52	(3.95)	100.9	
	Other Comprehensive Income from Discontinued Operations						
	(a) Items that will not be reclassified to Profit or Loss - (charge)/ credit (consisting			(0.00)	10.00		
	of re-measurement of net defined benefit (liability)/ asset)			(0.04)	(0.04)	(0.1	
1	(manney) assets						
1	(h) Income tay solution to it and all all all and all all all all all all all all all al						
1	(b) Income tax relating to items that will not be reclassified to Profit or Loss - (charge)/ credit			0.01	0.01	0.00	
1	(a) Other Comments and a few of the first of the first of the few	The second secon		(0.03)	(0.03)	(0.11	
-	(c) Other Comprehensive Income (Net of tax) from discontinued operations (a ±		The state of the s				
-	(c) Other Comprehensive Income (Net of tax) from discontinued operations (a ± b)						
		(162.71)	74.18	130.00	684.62	57.49	
	Total Comprehensive Income (12 ± 13 (d) ± 14 (c))  Attributable to :	(162.71)	74.18	130.00	684.62	57.48	
	Total Comprehensive Income (12 ± 13 (d) ± 14 (c))  Attributable to :  Equity shareholders of the Company	(162.71)	74.18 65.03	130.00 85.36	684.62 686.92		
	Total Comprehensive Income (12 ± 13 (d) ± 14 (c))  Attributable to :  Equity shareholders of the Company  Non - Controlling Interest	1			The second second	1.52	
The same of the sa	Total Comprehensive Income (12 ± 13 (d) ± 14 (c))  Attributable to:  Equity shareholders of the Company  Non - Controlling Interest  Paid-up equity share capital (face value of Rs. 5/- each)	(149.07)	65.03	85.36	686.92	1.52 55.96	
The same of the sa	Total Comprehensive Income (12 ± 13 (d) ± 14 (c))  Attributable to :  Equity shareholders of the Company  Non - Controlling Interest	(149.07) (13.64)	65.03 9.15	85.36 44.64	686.92 (2.30)	1.52 55.96 55.37	
The state of the s	Total Comprehensive Income (12 ± 13 (d) ± 14 (c))  Attributable to:  Equity shareholders of the Company  Non - Controlling Interest  Paid-up equity share capital (face value of Rs. 5/- each)  Other Equity excluding Revaluation Reserves as per Balance Sheet	(149.07) (13.64)	65.03 9.15	85.36 44.64	686.92 (2.30) 55.39	1.52 55.96 55.37	
	Total Comprehensive Income (12 ± 13 (d) ± 14 (c))  Attributable to:  Equity shareholders of the Company  Non - Controlling Interest  Paid-up equity share capital (face value of Rs. 5/- each)  Other Equity excluding Revaluation Reserves as per Balance Sheet  Earnings per equity share for continuing operations (face value of Rs. 5/- each)	(149.07) (13.64)	65.03 9.15	85.36 44.64	686.92 (2.30) 55.39	57.48 1.52 55.96 55.37 2,616.30	
	Total Comprehensive Income (12 ± 13 (d) ± 14 (c))  Attributable to:  Equity shareholders of the Company  Non - Controlling Interest  Paid-up equity share capital (face value of Rs. 5/- each)  Other Equity excluding Revaluation Reserves as per Balance Sheet  Earnings per equity share for continuing operations (face value of Rs. 5/- each)  (*not annualised)	(149.07) (13.64) 55.39	65.03 9.15 55.39	85.36 44.64	686.92 (2.30) 55.39	1.52 55.96 55.37	
	Total Comprehensive Income (12 ± 13 (d) ± 14 (c))  Attributable to:  Equity shareholders of the Company  Non - Controlling Interest  Paid-up equity share capital (face value of Rs. 5/- each)  Other Equity excluding Revaluation Reserves as per Balance Sheet  Earnings per equity share for continuing operations (face value of Rs. 5/- each)  (*not annualised)  (a) Basic (Rs.)	(149.07) (13.64) 55.39	65.03 9.15 55.39	85.36 44.64	686.92 (2.30) 55.39	1.52 55.96 55.37	
	Total Comprehensive Income (12 ± 13 (d) ± 14 (c))  Attributable to:  Equity shareholders of the Company  Non - Controlling Interest  Paid-up equity share capital (face value of Rs. 5/- each)  Other Equity excluding Revaluation Reserves as per Balance Sheet  Earnings per equity share for continuing operations (face value of Rs. 5/- each)  (*not annualised)  (a) Basic (Rs.)  (b) Diluted (Rs.)	(149.07) (13.64) 55.39	65.03 9.15 55.39	85.36 44.64 55.37	686.92 (2.30) 55.39 3,321.37	1.55 55.96 55.37 2,616.30	
	Total Comprehensive Income (12 ± 13 (d) ± 14 (c))  Attributable to: Equity shareholders of the Company  Non - Controlling Interest  Paid-up equity share capital (face value of Rs. 5/- each)  Other Equity excluding Revaluation Reserves as per Balance Sheet  Earnings per equity share for continuing operations (face value of Rs. 5/- each)  (*not annualised)  (a) Basic (Rs.)  (b) Diluted (Rs.)  Earnings per equity share for discontinued operations (face value of Rs. 5/- each)	(149.07) (13.64) 55.39	65.03 9.15 55.39	85.36 44.64 55.37	686.92 (2.30) 55.39 3,321.37	1.52 55.96 55.37 2,616.30	
	Total Comprehensive Income (12 ± 13 (d) ± 14 (c))  Attributable to: Equity shareholders of the Company  Non - Controlling Interest  Paid-up equity share capital (face value of Rs. 5/- each)  Other Equity excluding Revaluation Reserves as per Balance Sheet  Earnings per equity share for continuing operations (face value of Rs. 5/- each)  (*not annualised)  (a) Basic (Rs.)  (b) Diluted (Rs.)  Earnings per equity share for discontinued operations (face value of Rs. 5/- each)  (*not annualised)	(149.07) (13.64) 55.39	65.03 9.15 55.39	85.36 44.64 55.37	686.92 (2.30) 55.39 3,321.37	1.55 55.96 55.37 2,616.30	
	Total Comprehensive Income (12 ± 13 (d) ± 14 (c))  Attributable to: Equity shareholders of the Company  Non - Controlling Interest  Paid-up equity share capital (face value of Rs. 5/- each)  Other Equity excluding Revaluation Reserves as per Balance Sheet  Earnings per equity share for continuing operations (face value of Rs. 5/- each)  (*not annualised) (a) Basic (Rs.)  Earnings per equity share for discontinued operations (face value of Rs. 5/- each)  *not annualised) (a) Basic (Rs.)	(149.07) (13.64) 55.39	65.03 9.15 55.39	85.36 44.64 55.37	686.92 (2.30) 55.39 3,321.37	1.55 55.96 55.37 2,616.30	
	Total Comprehensive Income (12 ± 13 (d) ± 14 (c))  Attributable to: Equity shareholders of the Company Non - Controlling Interest  Paid-up equity share capital (face value of Rs. 5/- each) Other Equity excluding Revaluation Reserves as per Balance Sheet  Earnings per equity share for continuing operations (face value of Rs. 5/- each) (*not annualised) (a) Basic (Rs.) (b) Diluted (Rs.) Earnings per equity share for discontinued operations (face value of Rs. 5/- each) (*not annualised) (a) Basic (Rs.) (b) Diluted (Rs.)	(149.07) (13.64) 55.39	65.03 9.15 55.39	85.36 44.64 55.37 2.57* 2.56*	686.92 (2.30) 55.39 3,321.37 (27.02) (27.02)	1.52 55.96 55.37 2,616.30 (14.79	
	Total Comprehensive Income (12 ± 13 (d) ± 14 (c))  Attributable to: Equity shareholders of the Company Non - Controlling Interest  Paid-up equity share capital (face value of Rs. 5/- each) Other Equity excluding Revaluation Reserves as per Balance Sheet  Earnings per equity share for continuing operations (face value of Rs. 5/- each) (*not annualised) (a) Basic (Rs.) (b) Diluted (Rs.) Earnings per equity share for discontinued operations (face value of Rs. 5/- each) (*not annualised) (a) Basic (Rs.) (b) Diluted (Rs.) Earnings per equity share for continuing and discontinued operations (face value	(149.07) (13.64) 55.39	65.03 9.15 55.39	2.57* 2.56*	686.92 (2.30) 55.39 3,321.37 (27.02) (27.02)	1.52 55.96 55.37 2,616.30 (14.79 (14.79	
	Total Comprehensive Income (12 ± 13 (d) ± 14 (c))  Attributable to: Equity shareholders of the Company Non - Controlling Interest  Paid-up equity share capital (face value of Rs. 5/- each) Other Equity excluding Revaluation Reserves as per Balance Sheet  Earnings per equity share for continuing operations (face value of Rs. 5/- each) (*not annualised) (a) Basic (Rs.) (b) Diluted (Rs.) Earnings per equity share for discontinued operations (face value of Rs. 5/- each) (*not annualised) (a) Basic (Rs.) (b) Diluted (Rs.)	(149.07) (13.64) 55.39	65.03 9.15 55.39	2.57* 2.56*	686.92 (2.30) 55.39 3,321.37 (27.02) (27.02)	1.55 55.96 55.37 2,616.30 (14.79 (14.79	
1 ( ) ( ) ( ) ( ) ( ) ( ) ( ) ( )	Total Comprehensive Income (12 ± 13 (d) ± 14 (c))  Attributable to: Equity shareholders of the Company Non - Controlling Interest  Paid-up equity share capital (face value of Rs. 5/- each) Other Equity excluding Revaluation Reserves as per Balance Sheet  Earnings per equity share for continuing operations (face value of Rs. 5/- each) (*not annualised) (a) Basic (Rs.) (b) Diluted (Rs.) Earnings per equity share for discontinued operations (face value of Rs. 5/- each) (*not annualised) (a) Basic (Rs.) (b) Diluted (Rs.) Earnings per equity share for continuing and discontinued operations (face value	(149.07) (13.64) 55.39	65.03 9.15 55.39	2.57* 2.56*	686.92 (2.30) 55.39 3,321.37 (27.02) (27.02)	1.55 55.96 55.37 2,616.36 (14.79 (14.79	



#### Notes To Consolidated Results:-

- 1) The results were reviewed by the Audit Committee and approved by the Board of Directors at their meetings held on May 27, 2021. The Statutory Auditors have expressed an unmodified audit opinion with respect to the Audited Financial Results of the Company for the quarter and year ended March 31, 2021
- 2) The Consolidated Results relate to Wockhardt Limited ('the Company' or 'the Holding Company') and its Subsidiaries (together constitute 'the Group') and are prepared by applying Ind AS 110 "Consolidated Financial Statements".
- The Board of Directors, in their meeting held on June 09, 2020, concluded the Business transfer agreement ("BTA") entered into between the Company and Dr. Reddy's Laboratories Limited ("Purchaser") dated February 12, 2020 read with amendments made time to time for the transfer of the business comprising 62 products and line extensions along with related assets and liabilities, contracts, permits, intellectual properties, employees, marketing, sales and distribution of the same in the Domestic Branded Division in India, Nepal, Bhutan, Sri Lanka and Maldives, and the manufacturing facility at Baddi, Himachal Pradesh, where some of the products which are being transferred were manufactured (together the "Business Undertaking"), to the Purchaser. The consideration for the above said transfer of Business Undertaking for Rs. 1,850 crore was structured as per following:

a) an amount equal to Rs. 1,550 crore (including a deposit of Rs. 67 crore in escrow account towards adjustments for, inter alia, Net working capital, employee liabilities and certain other contractual and statutory liabilities) to be paid on the Closing Date under the BTA. The said amount has been paid by the Purchaser to the Company during the year ended March 31, 2021 including release of Rs. 63 crore out of the original escrow account of Rs.67 crore and,

b) balance amount equal to Rs. 300 crore out of total consideration of Rs. 1,850 crore has been held back ("Holdback Amount"), by the Purchaser on the Closing Date (i.e., June 09, 2020) for assessment of the impact of the COVID-19 pandemic on the Business Undertaking and shall be released as equal to 2 (two) times the amount by which the revenue exceeds Rs. 480 crore from sales of the products forming part of the said Business Undertaking by the Purchaser during the 12 months post-closing date.

The profit from aforesaid Transfer of Business Undertaking (excluding the Holdback Amount of Rs. 300 crore) amounting to Rs. 1,470.32 crore has been shown as 'Exceptional items - discontinued operations'.

4) During the year ended March 31,2021, the Company reassessed the commercial prospects of the Nutrition Business and decided not to pursue it in near future and therefore, the Nutrition Business assets were classified as assets held for disposal and an impairment loss of Rs. 142.48 crore has been recognised under the head 'Exceptional items - continuing operations'.

#### 5) Key Financials on Standalone basis:

(Rs. in Crore)

PARTICULARS	3 MONTHS ENDED 31/03/2021	3 MONTHS ENDED 31/12/2020	3 MONTHS ENDED 31/03/2020	YEAR ENDED 31/03/2021	YEAR ENDED 31/03/2020
	Audited	Unaudited	Audited	Audited	Audited
Total Income (continuing operation)	268.06	262.69	174.83	1,027.99	933.08
Loss before tax from continuing operation	(113.24)	(90.26)	(150.24)	(623.77)	(483.68)
Loss after tax from continuing operation	(47.05)	(68.67)	(98.26)	(392.04)	(325.68)
Profit before tax from discontinued operation			30.43	1,484.19	145.36
Profit after tax from discontinued operation		-	19.78	985.33	94.56

Note: The audited standalone results have been filed with the Stock Exchanges under Regulation 33 of SEBI (Listing Obligations and Disclosure Requirements) Regulations, 2015 and are available on the Stock Exchanges websites (www.nseindia.com and www.bseindia.com ) and also on the Company's website www.wockhardt.com.

- The Group continues to monitor the impact of COVID-19 on it businesses across the globe, its customers, vendors, employees, productions, supply chain and logistics etc. The Group has exercised due care in significant accounting judgements and estimates in relation to recoverability of receivables, investments and inventories based on the information available to date, both internal and external, while preparing the Group's financial results for the current period.
- 7) During the quarter ended March 31, 2021, the Company has allotted 4,200 (Year to date 46,150) Equity shares of face value of Rs. 5/- each pursuant to exercise of employee stock options.
- 8) Figures for the quarter ended March 31, 2021 and March 31, 2020 are the balancing figures between the audited figures of the full financial year and the reviewed figures upto the third quarter of the relevant financial year.
- 9) The Group is exclusively into Pharmaceutical business Segment.
- 10) For List of Subsidiaries as on March 31, 2021 please refer Annexure.
- 11) Previous period / year figures have been recast / re-grouped to conform to the current year's presentation.

FOR WOCKHARDT LIMITED

H F KHORAKIWALA CHAIRMAN DIN: 00045608

Mumbai Date: May 27, 2021

( The

Registered Office: D-4 MIDC, Chikalthana, Aurangabad - 431 006 Global Headquarters: Wockhardt Towers, Bandra Kurla Complex, Bandra (East), Mumbai 400 051

#### STATEMENT OF CONSOLIDATED ASSETS AND LIABILITIES

(Rs. in Crore)

	PARTICULARS	As at Year End 31/03/2021	As at Year En 31/03/2020
		Audited	Audited
y (	ASSETS	Addited	Addited
1	Non- Current assets		
	(a) Property, Plant and Equipment	1,718.97	1,856.
	(b) Right of use assets	592.48	622
	(c) Capital work-in-progress	602.82	836.
	(d) Goodwill on consolidation	904.04	875
	(e) Other Intangible assets	127.63	148
	(f) Intangible assets under development (g) Financial assets	776.12	748
	(i) Investments		
	(ii) Other non- current Financial assets	0.45	0
	(h) Non-current tax assets (Net)	44.82	46
	(i) Deferred tax assets (Net)	116.60	118
	(j) Other non-current assets	397.50	429
	g) other non-current assets	66.88	67
	Sub-total - Non-current assets	5,348.31	5,749
	Sub-total - Non-Current essets	3,340.31	5,749
2	Current assets		
	(a) Inventories	798.88	689
	(b) Financial assets		
	(i) Trade receivables	917.65	1,242
	(ii) Cash and cash equivalents	232.25	219
	(iii) Bank balance (other than Cash and cash equivalents)	59.54	49
	(iv) Other current Financial assets	33.18	8
	(c) Other current assets	238.59	163
	(d) Asset classified as held for sale	144.29	56
	Sub-total - Current assets		
	Sub-total - Current assets	2,424.38	2,429.
	TOTAL ASSETS	7,772.69	8,178.
		A Company of the last	
	EQUITY AND LIABILITIES		
1	Equity		
	(a) Equity share capital	55.39	55.
	(b) Other Equity	3,321.37	2,616.
	Equity attributable to the share holders of the Company	3,376.76	2,671.
	(c) Non - Controlling Interest	383.49	385.
	Sub-total- Equity	3,760.25	3,057.
2	Liabilities		
	Non- Current liabilities		
	(a) Financial liabilities		
	i) Borrowings ii) Lease Liabilities	502.85	1,240.
	(b) Provisions	278.55	306.
- 1	(c) Deferred tax liabilities (Net)	84.37	45.0
	Sub-total- Non-current liabilities	28.45	31
	Sub-total Non-current nabilities	894.22	1,624.
11.	Current liabilities		
	(a) Financial liabilities		
	(i) Borrowings	1,066.11	903.8
	(ii) Trade payables		
-	a. Total outstanding dues of Micro enterprises and		
	Small enterprises	22.21	34.8
	b. Total outstanding dues of creditors other than		
1	micro enterprises and small enterprises	555.76	860.3
	(iii) Lease Liabilities	62.67	62.5
	(iv) Other financial liabilities	1,108.65	1,387.9
	(b) Other current liabilities	174.17	117.9
	c) Provisions	59.79	117.2
	d) Current tax liabilities (Net)	68.86	0.9
1	(e) Liabilities classified as held for sale		11.4
	Sub-total- Current liabilities	3,118.22	3,497.1
	Total Liabilities	4.012.41	F 424 1
1	Total Liabilities)	4,012.44	5,121.4
1			
	TOTAL EQUITY AND LIABILITIES	7,772.69	8,178.9

FOR WOCKHARDT LIMITED

Inorman L

Mumbai

Date : May 27, 2021

H F KHORAKIWALA CHAIRMAN DIN: 00045608



Registered Office: D-4 MIDC, Chikalthana, Aurangabad - 431 006 Global Headquarters: Wockhardt Towers, Bandra Kurla Complex, Bandra (East), Mumbai 400 051

#### CONSOLIDATED AUDITED CASH FLOW STATEMENT FOR THE YEAR ENDED MARCH 31, 2021

PARTICULARS	YEAR ENDED	YEAR ENDED
	31/03/2021	31/03/2020
(Refer notes below)	Audited	Audited
CASH FLOWS FROM / (USED IN) OPERATING ACTIVITIES:		
(Loss) before tax from Continuing Operations	(568.34)	(342)
Profit before tax from Discontinued Operations	1,484.19	145.
Adjustments for :		
Profit from Transfer of Business Undertaking	(1,470.32)	
Profit from sale of intellectual property and marketing rights  Depreciation and amortization expense	(94.70)	
Allowance for credit loss	246.04	225.
Bad debts	(21.16)	27.
Doubtful advances	25.74	4.
Profit/ (Loss) on assets sold/ write off of fixed assets (net)	1.67	10
Finance costs	249.08	275.
Exchange loss/ (gain)	2.46	
Interest income	(20.56)	(21.)
Employee share based payments expenses	1.75	2.
Liabilities no longer required written back	(14.97)	(20.7
Impairment loss on nutrition business assets	142.48	(20.
	(26.42)	286.5
Movements in Working capital		
(Increase)/Decrease in Inventories	(106.68)	129.5
Decrease in trade receivables	346.56	53.4
(Increase)/Decrease in Loans and Advances and other assets	(96.46)	108.0
(Decrease)/Increase in Liabilities and provisions Adjustment for translation difference	(277.00)	83.6
Automit for dansation daterence	(10.01)	4.5
Cash (used in)/ generated from operations	(170.01)	666.
Income taxes paid	(117.31)	(17.1
Net cash (used in)/ generated from Operating Activities (A)	(287.32)	648.9
CASH FLOWS FROM / (USED IN) INVESTING ACTIVITIES:		
Purchase of Property, Plant and Equipment and Capital work-in progress	(80.54)	(30.6
Purchase of Intangible assets and Addition in Intangible asset under development	(85.19)	(141.7
Proceeds from sale of property, plant and equipment	-	
Consideration received from Transfer of Business Undertaking, net	0.80 1,534.50	8.9
Consideration on sale of intellectual property and marketing rights, net	95.96	
Margin money under lien and Bank balances (other than cash and cash equivalents)	(9.60)	0.4
Interest received		
Net cash from / (used in) Investing Activities (B)	14.17	(155.5
CASH FLOWS FROM / (USED IN) FINANCING ACTIVITIES	2,470.10	(133.3
Proceeds from Issuance of Equity share capital	0.02	0.0
Proceeds from long-term borrowings (other than preference shares)		280.5
Redemption of preference shares	(330.00)	
Repayment of long-term borrowings (other than preference shares above)	(783.06)	(881.8
Short-term borrowings (net)	29.23	1.6
Loans from related parties	410.00	231.8
Repayment of loans taken from Related parties	(172.16)	
Repayment of Lease liabilities ( refer note 3 below)	(64.98)	(64.4
Finance costs paid (including preference dividend)	(235.10)	(247.7
Premium on redemption of preference shares	(24.24)	
Equity Dividend paid (including dividend distribution tax, if any) to IEPF	(0.53)	0.3
Net cash used in Financing Activities (C )	(1,170.82)	(679.5
NET INCREASE/ (DECREASE) IN CASH AND CASH EQUIVALENTS (A+B+C)	11.96	(186.1
CASH AND CASH EQUIVALENTS, at beginning of the year	219.34	397.3
Effects of exchange rate changes on cash and cash equivalents	(1.81)	0.1
Exchange difference on translation of foreign cash and cash equivalent	2.76	7.9
CASH AND CASH EQUIVALENTS, at end of the year	232.25	219.3
Components of cash and cash equivalents:  Cash on hand		
Balance with banks:	0.10	0.0
- in current accounts	232.15	219.29

#### Notes:

- 1. The above statement of cash flows has been prepared under the indirect method as set out in Ind AS 7 'Statement of Cash Flows'.
- 2. Income taxes paid are treated as arising from operating activities and are not bifurcated between investing and financing activities.
- 3. Repayment of lease liabilities consists of:

Payment of interest ₹ 32.62 crore (Previous year: ₹ 34.36 crore)
Payment of Principal ₹ 32.36 crore (Previous year: ₹ 30.10 crore)

4. The cash flows of the Discontinued Operations for the year are presented below:

(Rs. in Crore)

	The second secon	(
Particulars	YEAR ENDED 31/03/2021	YEAR ENDED 31/03/2020
Net cash inflow from Operating activities	5.82	153.14
Net cash inflow/(outflow) from Investing activities	1,534.50	(0.41)
Net cash inflow from Financing activities		

5. Figures in bracket indicate cash outflow.

FOR WOCKHARDT LIMITED

Inverior ?

Mumbai Date: May 27, 2021 H F KHORAKIWALA CHAIRMAN DIN: 00045608



Registered Office: D-4 MIDC, Chikalthana, Aurangabad - 431 006
Global Headquarters: Wockhardt Towers, Bandra Kurla Complex, Bandra (East), Mumbai 400 051

Annexure to Note 10 of Consolidated audited Results for the Quarter and Year ended March 31, 2021

#### List of Subsidiaries as on March 31, 2021

- 1 Wockhardt UK Holdings Limited
- 2 CP Pharmaceuticals Limited
- 3 CP Pharma (Schweiz) AG
- 4 Wallis Group Limited
- 5 The Wallis Laboratory Limited
- 6 Wockhardt Farmaceutica Do Brasil Ltda
- 7 Wallis Licensing Limited
- 8 Wockhardt Infrastructure Development Limited
- 9 Z & Z Services GmbH
- 10 Wockhardt Europe Limited
- 11 Wockhardt Nigeria Limited
- 12 Wockhardt USA LLC
- 13 Wockhardt UK Limited
- 14 Wockpharma Ireland Limited
- 15 Pinewood Laboratories Limited
- 16 Pinewood Healthcare Limited
- 17 Laboratoires Negma S.A.S.
- 18 Wockhardt France (Holdings) S.A.S.
- 19 Wockhardt Holding Corp.
- 20 Morton Grove Pharmaceuticals Inc.
- 21 MGP Inc.
- 22 Laboratoires Pharma 2000 S.A.S.
- 23 Niverpharma S.A.S.
- 24 Negma Beneulex S.A.
- 25 Phytex S.A.S.
- 26 Wockhardt Farmaceutica SA DE CV
- 27 Wockhardt Services SA DE CV
- 28 Wockhardt Bio AG
- 29 Wockhardt Bio (R) LLC
- 30 Wockhardt Bio Pty Limited
- 31 Wockhardt Bio Limited
- 32 Wockhardt Medicines Limited









**Wockhardt Limited** D-4, MIDC, Chikalthana Aurangabad Maharashtra 431 006

Tel.: +91-22-2653 4444 www.wockhardt.com

Mumbai, 27<sup>th</sup> May, 2021

#### Wockhardt's profitability (PAT) for FY21 at Rs.686 crore

	Q4 FY21	Q3 FY21	Q4 FY20	FY21	FY20
	Jan - Mar	Oct - Dec	Jan - Mar	Apr - Mar	Apr - Mar
	2021	2020	2020	2021	2020
	INR Cr				
Sales	632	764	791	2,762	3,325
EBITDA before R&D*	(32)	97	80	126	453
EBITDA % to Sales	-5.1%	12.7%	10.1%	4.6%	13.6%
R&D	48	42	43	172	208
R&D % to Sales	7.6%	5.4%	5.4%	6.2%	6.3%
EBITDA*	(80)	56	37	(47)	245
EBITDA Margins %	-12.7%	7.3%	4.6%	-1.7%	7.4%
Exceptional Items #	-	-	-	1,328	-
PBT	(178)	31	(65)	916	(197)
Profit After Tax	(93)	15	48	686	(69)
PAT Margins %	-14.7%	2.0%	6.1%	24.8%	-2.1%
EPS (Rs)	(8.4)	1.4	4.4	61.9	(6.3)

<sup>\*</sup>Inclusive of impact of IND AS 116 (Lease Accounting).

# Exceptional Items includes Profit in connection with the transfer of the business comprising 62 products and line extensions along with related assets and liabilities, contracts, permits, intellectual properties, employees, marketing, sales and distribution of the same in the Domestic Branded Division in India, Nepal, Bhutan, Sri Lanka and Maldives, and the manufacturing facility at Baddi, Himachal Pradesh (together the "Business Undertaking"), to Dr. Reddy's Laboratories Limited ("DRL") which was completed in Q1FY21.

Wockhardt Limited, the Pharmaceutical and Biotechnology major, reported its 4<sup>th</sup> Quarter Results for Financial Year 2020-21, today.



Wockhardt Limited D-4, MIDC, Chikalthana Aurangabad Maharashtra 431 006

Tel.: +91-22-2653 4444 www.wockhardt.com

The Company has reported EBITDA loss of Rs.(80) crore as compared to Rs.37 crore in the corresponding quarter of the previous year. Profit after Tax (PAT) for the Quarter was Rs. (93) crore against a marginal profit of Rs.15 crore in the previous quarter. Profit after Tax (PAT) for FY21 is reported at Rs.686 crore as against loss of Rs.69 crore in the corresponding period.

Net Debt-Equity ratio as on 31<sup>st</sup> March, 2021 stood at 0.54 (31<sup>st</sup> March, 2020 stood at 0.84).

## UK Government announces COVID-19 Vaccination Contract Extension with Wockhardt

On 10<sup>th</sup> February 2021, Wockhardt announced six-month extension of its agreement with the UK Government to fill-finish COVID-19 vaccines. This expands the original agreement from 18 to 24 months i.e., until August 2022 and the manufacturing will continue to be undertaken at CP Pharmaceuticals, a subsidiary of Wockhardt based in Wrexham, North Wales.

As per the terms of the agreement the company has reserved manufacturing capacity to allow for the supply of multiple vaccines to the UK Government in its fight against COVID-19, including AZD1222, the vaccine co-invented by the University of Oxford and its spin-out company, Vaccitech, and licensed by AstraZeneca.

In the UK, Wockhardt is one of the largest suppliers into the NHS for over 20 years, has had a presence in Wrexham for over two decades and employs over 400 people.

#### **Business Review:**

#### Quarter ended 31st March, 2021:

• **UK Business** during the quarter stood at Rs.261 crore in Q4FY21 (PY Rs.229 crore) showing a growth of 14%. UK Business contributed about 41% of Global Revenue. Major growth has come from the COVID-19 Vaccine business ~ 5 Mn GBP.



Wockhardt Limited D-4, MIDC, Chikalthana Aurangabad Maharashtra 431 006

Tel.: +91-22-2653 4444 www.wockhardt.com

- Emerging Markets Business of the Company stood at Rs.121 crore in Q4FY21 (PY Rs.133 crore). Emerging Markets Business contributed about 19% of the Global Revenue.
- India Business (both Continued and Discontinued Operations) stood at Rs.118 crore in Q4FY21 as compared to Rs.177 crore in Q4FY20. The Continuing Business stood at Rs.120 in Q4FY21 (PY Rs.74 crore) registering growth of 63%. India Business contributed 19% of the Global Revenue.
- Irish Business stood at Rs.32 crore in Q4FY21 (PY Rs.38 crore).
- **US Business** stood at Rs.95 crore in Q4FY21 as compared to Rs.189 crore in Q4FY20. US Business contributed 15% of the Global Revenue.

Research and Development expenditure during the quarter was at Rs.48 crore (8% to sales) and including capital expenditure was at 11% to sales.

Capital expenditure during the quarter was Rs.22 crore.

#### Year ended 31<sup>st</sup> March, 2021:

- **UK Business** stood at Rs.1,013 crore in FY21 (PY Rs.895 crore) recording a 13% growth. UK Business contributed about 37% of Global Revenue. Major growth has come from COVID-19 Vaccine business ~ 13 Mn GBP.
- Emerging Markets Business of the Company stood at Rs.557 crore in FY21 (PY Rs.547 crore) showing a growth of 2%. Emerging Markets Business contributed about 20% of the Global Revenue.
- India Business stood at Rs.480 crore in FY21 as compared to Rs.883 crore in FY20.
   Continued operations of India Business stood at Rs.433 crore (PY Rs.402 crore) showing a growth of 8%. India Business continued operations contributed to 16% of the Global Revenue.
- Irish Business stood at Rs.145 crore in FY21 (PY Rs.153 crore).
- **US Business** stood at Rs.444 crore in FY21 as compared to Rs.734 crore in FY20. US Business contributed 16% of the Global Revenue.

Research and Development expenditure during the year ended 31<sup>st</sup> March, 2021 was at Rs.172 crore (6% to sales) and including capital expenditure was at 10% to sales.

Capital expenditure during the year ended 31<sup>st</sup> March, 2021 was Rs.93 crore.



#### **Wockhardt Limited**

D-4, MIDC, Chikalthana Aurangabad Maharashtra 431 006 India

Tel.: +91-22-2653 4444 www.wockhardt.com

#### **Intellectual Property (IP):**

5 patents were filed during the quarter ended 31<sup>st</sup> March, 2021 and the cumulative filings till date are 3187. The company was granted 11 patents during the quarter and now holds 763 patents.

#### **About Wockhardt:**

Wockhardt is a research based Global Pharmaceutical and Biotech company. Wockhardt's New Drug Discovery programme has focussed on unmet need of Anti-bacterial drugs that are effective against the menace of untreatable superbugs. Wockhardt is the only company in the world where USFDA has given QIDP Status (Qualified Infectious Diseases Programme) for 6 of our Anti-bacterial discovery programmes — 3 of them are Gram Negative and 3 Gram Positive effective against untreatable "Superbugs". It has a comprehensive Drug Discovery team and clinical organisation.

Wockhardt is employing over 5000 people and 27 nationalities with presence in USA, UK, Ireland, Switzerland, France, Mexico, Russia and many other countries. It has manufacturing and research facilities in India, USA & UK and a manufacturing facility in Ireland. Wockhardt has a significant presence in USA, Europe and India, with 83% of its global revenues coming from international businesses.



27<sup>th</sup> May, 2021

**BSE Limited** 

Corporate Relations Department P J Towers Dalal Street **Mumbai - 400 001** 

**Scrip Code: 532300** 

**National Stock Exchange of India Limited** 

Exchange Plaza
Bandra-Kurla Complex
Bandra (E)

Mumbai - 400 051

**NSE Symbol: WOCKPHARMA** 

Dear Sir/Madam,

#### Sub: Declaration on unmodified audit report

Pursuant to the Regulation 33(3)(d) of SEBI (Listing Obligations and Disclosure Requirements) Regulations, 2015, as amended from time to time, we hereby declare that B S R & Co. LLP, Chartered Accountants (ICAI Firm Registration No.: 101248W /W-100022), the Statutory Auditors of the Company, have issued an Audit Report with unmodified opinion on the Audited Financial Results of the Company (Standalone & Consolidated) for the year ended 31<sup>st</sup> March, 2021.

Kindly take this declaration on your record please.

Thanking you,

For Wockhardt Limited

Murtaza Khorakiwala Managing Director



Registered Office: D-4 MIDC, Chikalthana, Aurangabad - 431 006

Global Headquarters: Wockhardt Towers, Bandra Kurla Complex, Bandra (East), Mumbai 400 051 CIN:L24230MH1999PLC120720

Tel: 91 22 2653 4444; Fax: 91 22 2652 3905; e-mail id: investorrelations@wockhardt.com, Website: www.wockhardt.com

Extract of Audited Consolidated Financial Results For the Quarter and Year ended March 31, 2021

(Rs. In Crore except per share data)

Danklasslana	2 MACNITUC	3 MONTHS		VEAD.	
Particulars	3 MONTHS ENDED	ENDED	3 MONTHS ENDED	YEAR	YEAR ENDED
				ENDED	
	31/03/2021	31/12/2020	31/03/2020	31/03/2021	31/03/2020
	Audited	Unaudited	Audited	Audited	Audited
Total Income from Continuing Operations	639.5	864.56	700.66	2,840.57	2,882.80
Profit/ (Loss) before exceptional items and tax from Continuing Operations	(178.18)	31.19	(95.13)	(425.86)	(342.04)
Net Profit / (Loss) after tax from continuing operations	(106.84)	32.40	48.73	(296.73)	(137.95)
Net Profit/(Loss) from discontinued operations after tax	-	-	19.78	985.33	94.56
Net Profit / (Loss) after tax	(106.84)	32.40	68.51	688.60	(43.39)
Total Comprehensive Income (Continuing and discontinued operations) (Comprising of Profit / (Loss) after tax and	(162.71)	74.18	130.00	684.62	57.48
Other Comprehensive Income after tax)					
Paid-up Equity Share Capital (Face value of Rs. 5/- each)	55.39	55.39	55.37	55.39	55.37
Other Equity excluding Revaluation Reserves as shown in the audited Balance Sheet				3,321.37	2,616.30
Earnings per share (Face value of Rs 5/- each) * Not annualised (Continuing and discontinued operations)					
Basic Rs.	(8.38)*	1.38*	4.36*	61.95	(6.25)
Diluted Rs.	(8.38)*	1.37*	4.34*	61.68	(6.25)

Notes:

#### 2. Information on Standalone Financial Results are as follows:

Particulars	3 MONTHS	3 MONTHS	3 MONTHS	YEAR	YEAR
	ENDED	ENDED	ENDED	ENDED	ENDED
	31/03/2021	31/12/2020	31/03/2020	31/03/2021	31/03/2020
	Audited	Unaudited	Audited	Audited	Audited
Total Income (continuing operation)	268.06	262.69	174.83	1,027.99	933.08
Loss before tax from continuing operation	(113.24)	(90.26)	(150.24)	(623.77)	(483.68)
Loss after tax from continuing operation	(47.05)	(68.67)	(98.26)	(392.04)	(325.68)
Profit before tax from discontinued operation	-	-	30.43	1,484.19	145.36
Profit after tax from discontinued operation	-	-	19.78	985.33	94.56

<sup>3.</sup> The above is an extract of the detailed format of the Standalone and Consolidated Financial Results filed with the Stock Exchanges under Regulation 33 of the SEBI (Listing Obligations and Disclosure Requirements) Regulations, 2015. The full format of the Standalone and Consolidated Financial Results are available on the websites of the Stock Exchanges (www.bseindia.com and www.nseindia.com) and on the Company's website (www.wockhardt.com).

For Wockhardt Limited

thoración a

Dr. H. F. Khorakiwala Chairman DIN: 00045608

Mumbai Date : May 27, 2021

<sup>1.</sup> The results were reviewed by the Audit Committee and approved by the Board of Directors at their meetings held on May 27, 2021. The Statutory Auditors have expressed an unmodified audit opinion with respect to the Audited Financial Results of the Company for the quarter and year ended March 31, 2021