

Date: 18.06.2020

To, The Secretary, The B.S.E Limited Floor 25, P.J. Towers, Dalal Street, Mumbai - 400 001

Sub: Submission of Audited Standalone and ConsolidatedFinancial Results of the Company along with Auditor's Report as per Provisions of Regulation 33 of SEBI (LODR) Regulations, 2015.

Please find enclosed here with the following Documents in terms of Regulation 33 of the SEBI (LODR) Regulations, 2015:

 Financial Results: Audited Standalone and Consolidated Financial Results along with Auditor's Report of the company for the Fourth Quarter/ Year Ended 31st March, 2020.

This is for your Information and Necessary Records.

Thanking you

For TRIMURTHI LIMITED

Arun Kumar Bhangadia

Managing Director

DIN: 00021024



Date: 18.06.2020

To, The Secretary, The B.S.E Limited Floor 25, P.J. Towers, Dalal Street, Mumbai- 400 001

Sub: Outcome of the Board Meeting held on 18/06/2020 as per Regulation 30, 33 of SEBI (LODR) Regulations, 2015

Dear Sir/Madam,

The Board of Directors of the Company at its meeting held today, Thursday, the 18th Day of June, 2020 at Registered Office, have approved and taken on record the following:

- 1. The Board has considered and approved the minutes of the previous board meeting.
- The Board has considered and approved the Audited Standalone and Consolidated Financial Results along with Auditor's Report issued by the Statutory Auditors of the Company for the Quarter IV/Year ended 31st March, 2020 in compliance with Indian Accounting Standards (Ind-AS), SEBI (LODR) Regulations, 2015 and Schedule III of Companies Act, 2013.
- 3. The board has considered and approved venturing into the business of manufacture of Gloves, Masks and other surgical and medical consumables other Textile related products, non woven Fabric cloth, etc., in partnership.

There being no other matter meeting of the Board of Directors concluded with the vote of thanks.

The Meeting of the Board of Directors of the company commenced at 03.30 P.M. and Concluded at 04:30 P.M.

Request you to take same on records.

Thanking you

For TRIMURTHI LIMITED

Arun Kumar Bhangadia Managing Director DIN: 00021024

TRIMURTHI LIMITED

(Formerly known as Trimurthi Drugs & Pharmaceuticals Ltd.) 4-4-231/1/2/ABC, Inderbagh, Sultanbazar, Hyderabad - 500 095, T.S. INDIA. | Tel: 040 24757370

TRIMURTHI LIMITED Standalone Statement of Assets and Liabilities

	(Amount in Lak				
Particulars	Year Ended 31-03-2020	Year Ende 31-03-201			
ASSETS		TINE			
1 Non Current Assets		IKIN			
a Property, Plant and Equipments	30.82	26.6			
b Capital Work In Progress	30.02	36.8			
c Investment Prpoerty	_				
	-				
The street igable Assets	0.08	0.37			
f Intangable Assets under development	e_ s=	0.57			
g Biological assets other than bearer plants h Financial Assets:	:=:				
Investments					
Trade Receivables	352.68	272.16			
Loans	-	-, -, 1			
Others	=-				
Loans	£ .				
Others	-				
Deferred Tax Assets (net)					
Other Non Current Assets	257				
	20.00	20.75			
Total Non Current Asets	403.58	330.14			
2 Current Assets					
a Inventories					
b Financial Assets	7.83	10.27			
Investments	-	-			
Trade Receivables					
Cash and Cash Equivalents	228.32	213.97			
Bank balances other than above	95.23	16.03			
Loans	747				
Others	367.98	434.46			
c Current Tax Assets (net)	-	-			
d Other Current Assets	101.05	80,50,500 8.7			
Total Current Assets	101.05 <b>800.40</b>	208.25			
Total Assets		882.98			
EQUITY AND LIABILITIES	1,203.98	1,213.12			
1 Equity					
Foulth Change	22/20/20 1/20/20				
a county Snare Capital		810.00			
Equity Share Capital Other Equity	810.00	010.00			
Other Equity Total - Equity	397.10	391.04			
Other Equity Total - Equity					
Other Equity Total - Equity  Liabilities	397.10	391.04			
Other Equity Total - Equity  Liabilities Non Current Liabilities	397.10	391.04			
Other Equity Total - Equity  Liabilities Non Current Liabilities Financial Liabilities	397.10	391.04			
Other Equity Total - Equity  Liabilities Non Current Liabilities Financial Liabilities Borrowings	397.10	391.04			
Cother Equity Total - Equity  Liabilities Non Current Liabilities Financial Liabilities Borrowings Trade Payables	397.10	391.04			
Other Equity Total - Equity  Liabilities Non Current Liabilities Financial Liabilities Borrowings Trade Payables Other Financial Liabilities	397.10	391.04			
Other Equity Total - Equity  Liabilities Non Current Liabilities Financial Liabilities Borrowings Trade Payables Other Financial Liabilities Provisions	397.10	391.04			
Other Equity Total - Equity  Liabilities Non Current Liabilities Financial Liabilities Borrowings Trade Payables Other Financial Liabilities Provisions Deferred Tax Liabilities (net)	397.10 1,207.10	391.04 1,201.04			
Other Equity Total - Equity  Liabilities Non Current Liabilities Financial Liabilities Borrowings Trade Payables Other Financial Liabilities Provisions Deferred Tax Liabilities (net) Other Non Current Liabilities	397.10	391.04			
Other Equity Total - Equity  Liabilities Non Current Liabilities Financial Liabilities Borrowings Trade Payables Other Financial Liabilities Provisions Deferred Tax Liabilities (net) Other Non Current Liabilities	397.10 1,207.10	391.04 1,201.04			
Other Equity Total - Equity  Liabilities Non Current Liabilities Financial Liabilities Borrowings Trade Payables Other Financial Liabilities Provisions Deferred Tax Liabilities (net) Other Non Current Liabilities  Total Non Current Liabilities	397.10 1,207.10	391.04 1,201.04			
Other Equity Total - Equity  Liabilities Non Current Liabilities Financial Liabilities Borrowings Trade Payables Other Financial Liabilities Provisions Deferred Tax Liabilities (net) Other Non Current Liabilities  Total Non Current Liabilities  Current Liabilities	397.10 1,207.10	391.04 1,201.04			
Other Equity Total - Equity  Liabilities Non Current Liabilities Financial Liabilities Borrowings Trade Payables Other Financial Liabilities Provisions Deferred Tax Liabilities (net) Other Non Current Liabilities  Total Non Current Liabilities  Current Liabilities Financial Liabilities	397.10 1,207.10	391.04 1,201.04			
Other Equity Total - Equity  Liabilities Non Current Liabilities Financial Liabilities Borrowings Trade Payables Other Financial Liabilities Provisions Deferred Tax Liabilities (net) Other Non Current Liabilities  Total Non Current Liabilities  Current Liabilities Financial Liabilities Borrowings	397.10 1,207.10	391.04 1,201.04			
Other Equity Total - Equity  Liabilities Non Current Liabilities Financial Liabilities Borrowings Trade Payables Other Financial Liabilities Provisions Deferred Tax Liabilities (net) Other Non Current Liabilities  Total Non Current Liabilities  Current Liabilities Financial Liabilities Borrowings Trade Payables	397.10 1,207.10	391.04 1,201.04 (6.38)			
Other Equity Total - Equity  Liabilities Non Current Liabilities Financial Liabilities Borrowings Trade Payables Other Financial Liabilities Provisions Deferred Tax Liabilities (net) Other Non Current Liabilities  Total Non Current Liabilities  Current Liabilities Financial Liabilities Borrowings Trade Payables Other Financial Liabilities Other Financial Liabilities	397.10 1,207.10	391.04 1,201.04			
Other Equity Total - Equity  Liabilities Non Current Liabilities Financial Liabilities Borrowings Trade Payables Other Financial Liabilities Provisions Deferred Tax Liabilities Other Non Current Liabilities  Total Non Current Liabilities  Current Liabilities Financial Liabilities Borrowings Trade Payables Other Financial Liabilities Other Current Liabilities Other Current Liabilities	397.10 1,207.10 (5.85) (5.85)	391.04 1,201.04 - (6.38) - (6.38)			
Other Equity Total - Equity  Liabilities Non Current Liabilities Financial Liabilities Borrowings Trade Payables Other Financial Liabilities Provisions Deferred Tax Liabilities Total Non Current Liabilities  Current Liabilities Financial Liabilities Financial Liabilities Borrowings Trade Payables Other Financial Liabilities Other Current Liabilities Provisions	397.10 1,207.10	391.04 1,201.04 - (6.38) - (6.38)			
Other Equity  Total - Equity  Liabilities Non Current Liabilities Financial Liabilities Borrowings Trade Payables Other Financial Liabilities Provisions Deferred Tax Liabilities (net) Other Non Current Liabilities  Total Non Current Liabilities  Current Liabilities Financial Liabilities Borrowings Trade Payables Other Financial Liabilities Other Financial Liabilities Other Current Liabilities Provisions Current Tax Liabilities (net)	397.10 1,207.10 (5.85) (5.85) (5.85)	391.04 1,201.04 (6.38) (6.38)			
Other Equity Total - Equity  Liabilities Non Current Liabilities Financial Liabilities Borrowings Trade Payables Other Financial Liabilities Provisions Deferred Tax Liabilities Total Non Current Liabilities  Current Liabilities Financial Liabilities Financial Liabilities Borrowings Trade Payables Other Financial Liabilities Other Current Liabilities Provisions	397.10 1,207.10 (5.85) (5.85) (5.85) 	391.04 1,201.04 (6.38) (6.38) (6.38)			
Other Equity  Total - Equity  Liabilities Non Current Liabilities Financial Liabilities Borrowings Trade Payables Other Financial Liabilities Provisions Deferred Tax Liabilities (net) Other Non Current Liabilities  Total Non Current Liabilities  Current Liabilities Financial Liabilities Borrowings Trade Payables Other Financial Liabilities Other Financial Liabilities Other Current Liabilities Provisions Current Tax Liabilities (net)	397.10 1,207.10 (5.85) (5.85) (5.85)	391.04 1,201.04 (6.38) (6.38)			

Plac Hyderabad URTHI LIMITED

Date: 18-06/26/10 known as Trimurthi Drugs & Pharmaceuticals Ltd.)
4-4-23 1/1/2/ABC, Inderbagh, Sultanbazar,
Hyderabad - 500 095, T.S. INDIA. | Tel: 040 24757370

Email: info@trimurthidrugs.com Website: www.trimurthidrugs.com CIN No: L67120TG1994PLC018956

For Trimurthi Ltd. Arun Kumar Bhangadia Managing Director Din No. 00021024





#### TRIMURTHI LIMITED

4-4-231/1/2/ABC, Inder Bagh, Sultan Bazar, Hyderabad - 500095, STATEMENT OF AUDITED STANDALONE FINANCIAL RESULTS FOR THE QUARTER IV AND 12 MONTHS ENDED 31ST MARCH 2020

	Q	UARTER ENDED		(Amount in lakhs except EP YEAR ENDED		
PARTICULARS	31.03.2020 (AUDITED)	31.12.2019 (UNAUDITED)	31.03.2019 (AUDITED)	31.03.2020 (AUDITED)	31.03.2019 (AUDITED)	
I. INCOME INCOME FROM OPERATIONS OTHER INCOME	51.03	18.34	48.84	103.23	359.19	
	10,41	11.90	11.14	47.31	13.23	
TOTAL INCOME  2. EXPENSES	61.44	30,24	59.98	150.54	372.43	
and the second s						
PURCHASES  COST OF MATERIALS CONSUMED  MANUFACTURING EXPENSES	24.81	12.94	26.74	73.21	277.05	
WORK IN PROGRESS AND STOCK IN TRADE	(1.13)	3.91	0.17	244	0.000	
RENT EMPLOYEE PENEETTS EXPENSE	1.05	0.30	0.75	1.95	3.00	
EMPLOYEE BENEFITS EXPENSE FINANCE COSTS	6.90	8.57	8.07	28.30	32.72	
DEPRECIATION AND AMORTISATION EXPENSES	0.92	2.26	-	¥ 1		
OTHER EXPENSES	9.24	2.26 3.69	3.34 6.70	7.82 26.16	12.15 28.39	
TOTAL EXPENSES	41.79	31.67	45.77	139.89	353.34	
3. PROFIT/(LOSS) FROM ORDINARY ACTIVITIES BEFORE EXCEPTIONAL ITEMS (1-2)	19.65	(1.42)	14.21	10.65		
4. EXCEPTIONAL ITEMS/ PRIOR PERIOD ITEMS		(1.12)	14.21	10.65	19.08	
5. PROFIT/(LOSS) FROM ORDINARY ACTIVITIES BEFORE TAX (3-4)	19.65	(1.42)	14.21	10.65	19.08	
6. TAX EXPENSES	1.11	0.01	3.52	1.17	(5.92)	
-CURRENT TAX	0.64		3.78	0.64		
-TAX ADJUSTMENTS RELATING TO EARLIER YEARS		- 1	200	0.04	4.49	
-DEFERRED TAX (NET)	0.47	0.01	(0.26)	0.53	(10.40)	
7. NET PROFIT/(LOSS) FROM ORDINARY ACTIVITIES AFTER TAX (5-6)	18.55	(1.43)	10.69	9.48	25.00	
B.PROFIT /(LOSS) FROM DISCONTINUED OPERATIONS		(1110)	10.07	2.40	45.00	
P.TAX EXPENSES FOR DISCONTINUED OPERATIONS			1			
(0.PROFIT /(LOSS) FROM DISCONTINUED OPERATIONS (AFTER TAX) (8-				1		
1.PROFIT/(LOSS) FOR THE PERIOD (7+10)	18.55	(1.43)	10.69	9.48	504.2020	
2.OTHER COMPREHENSIVE INCOME	100000000000000000000000000000000000000			2.40	25.00	
A. (i) ITEMS THAT WILL NOT BE RECLASSIFIED TO PROFIT OR LOSS						
(ii) INCOME TAX RELATING TO ITEM THAT THAT WILL NOT BE ECCLASSIFIED TO PROFIT OR LOSS						
(i) ITEMS THAT WILL BE RECLASSIFIED TO PROFIT OR LOSS	(2.01)	16330				
(ii) INCOME TAX RELATING TO ITEM THAT THAT WILL BE RECLASSIFIED O PROFIT OR LOSS	(2.01)	(0.19)	3.92	(3.43)	(6.20)	
1 1 1 1 1 1 1 1 1 1 1 1 1 1 1 1 1 1 1						
3.TOTAL COMPREHENSIVE INCOME FOR THE PERIOD (11+12) COMPRISING PROFIT (LOSS) AND OTHER COMPREHENSIVE INCOME)	16.54	(1.62)	14.61	6.05	18 90	
FARNINGS PER FOUNTY SHARE (FOR CONTINUED OF				0.03	18.80	
4.EARNINGS PER EQUITY SHARE (FOR CONTINUING OPERATION): (i) BASIC						
(ii) DILUTED	0.23	(0.02)	0.13	0.12	0.31	
S FARNINGS PER FOURTY CHART FOR	V.4.1	(0.02)	0.13	0.12	0.31	
5.EARNINGS PER EQUITY SHARE (FOR DISCONTINUING OPERATION):  (i) BASIC  (ii) DILUTED		- 1				
SEARNINGS PER EQUITY SHARE (FOR CONTINUING AND ISCONTINUING OPERATION):			-			
(i) BASIC	0.23	(0.02)	0.13	0.12	0.21	
(ii) DILUTED	0.23	(0.02)	0.13	0.12	0.31	

# TRIMURTHI LIMITED

(Formerly known as Trimurthi Drugs & Pharmaceuticals Ltd.) 4-4-231/1/2/ABC, Inderbagh, Sultanbazar, Hyderabad - 500 095, T.S. INDIA. | Tel: 040 24757370 Email: info@trimurthidrugs.com
Website: www.trimurthidrugs.com
CIN No: L67120TG1994PLC018956





#### TRIMURTHI LIMITED

#### PART-II

### SCHEDULE III OF THE COMPANIES ACT 2013

PARTICULARS	Q	UARTER ENDED	YEAR ENDED		
	31.03.2020 (AUDITED)	31.12.2019 (UNAUDITED)	31.03.2019 (AUDITED)	31.03.2020 (AUDITED)	31.03.2019 (AUDITED)
PARTICULARS OF SHARE HOLDING					
Public Share Holding					
- Number of Shares	2900600	2900600	2900600	2020600	2000/00
- Percentage of shareholding	35.81%	35.81%		2900600	2900600
Promoters and promoter group shareholding	32,01%	35.81%	35,81%	35.81%	35.81%
a. Pledged / encumbured					
- No of Equity Shares	-Nil-	-Nil-	27.7	112	
- Percentage of Shares (of the shareholding of promoter and promoter group)	-Nil-	-Nil-	-Nil-	-Nil-	-Nil-
- Percentage of Shares (of the total share capital of the company)	-Nil-		-Nil-	-Nil-	-Nil-
b. Non encumbured	-INII-	-Nil-	-Nil-	-Nil-	-Nil-
- No of Equity Shares	5100400	F100100			
- Percentage of Shares (of the shareholding of promoter and promoter group)	5199400	5199400	5199400	5199400	5199400
Parcontage of Charge (of the seed of	100.00%	100.00%	100.00%	100.00%	100.00%
- Percentage of Shares (of the total share capital of the company)	64.19%	64.19%	64.19%	64.19%	64.19%

Particulars	3 Months Ended ( 31/03/2020)
Investor Complaints	5 Wolfing Edded ( 54/65/2020)
Pending at the beginning of the quarter	-NIL-
Received during the quarter	-NIL-
Disposed during the quarter	-NIL-
Remaining unsolved during the quarter	-NIL-

#### TRIMURTHI LIMITED

#### Segment Reporting

1456	Q	UARTER ENDED		YEAR ENDED	
PARTICULARS	31.03.2020 (AUDITED)	31.12.2019 (UNAUDITED)	31.03.2019 (AUDITED)	31.03.2020 (AUDITED)	31.03.2019 (AUDITED)
1 Segment Revenue					
a. Pharma Business		-			
b. Financial Services	10.67	10.80	12.70	10.00	-
c. Investments	(0.48)	1.10		42.56	57.64
d. Trading in Shares	51.25	18.34	11.14	4.53	12.99
e. Foods	51,23	10,34	9,97	103.45	30.81
Total	61.44	30.24	26.17 59,97	450.54	270.99
Less: Inter Segment Revenue	-Nil-	-N1I-		150.54	372.43
Net Sales/ Income From Operations	61.44		-Nil-	-Nil-	-Nil-
Segment Profits ( Before tax & Interest From Each Segment)	01.44	30.24	59.97	150.54	372.43
a. Pharma Business					
b. Financial Services	10.77	-	-		12.1
c. Investments	10.67	10.80	8.78	42.56	45.45
d. Trading in Shares	(0.48)	1.10	11.14	4.53	12.99
e. Foods	9.46	(13.32)	4.81	(36.44)	13,97
Total		•	(10.51)	-	(53.33)
.ess:	19.65	(1.42)	14.21	10.65	19.08
i. Interest					
ii. Other Un-allocable expenses net off	-Nil-	-Nil-	-Nil-	-Nil-	-Nil-
iii. Un-allocable Income	-Nil-	-Nil-	-Nil-	-Nil-	-Nil-
Total Profit Before Tax	-Nil-	-Nil-	-Nil-	-Nil-	-Nil-
Capital Employed	19,65	(1.42)	14.21	10.65	19.08
a, Pharma Business					
b. Financial Services	29.50	29.50	= 1	29.50	
c. Investments	367.98	369.90	544.22	367.98	544.22
d. Trading in Shares	23.18	30.19	272.16	23.18	272.16
e Foods	486.44	460.97	372.38	486.44	372.38
Total	300.00 1,207.10	300.00	12.29	300.00	12.29
	1,207.10	1,190.56	1,201.04	1,207.10	1,201.04

- Notes:

  1 Previous period figures have been regrouped, wherever necessary, for the purpose of comparison.
- 2 The financial results were reviewed by the Audit Committee and then approved at the meeting of the Board of Directors of the Company held on 18-06-2020
- 3 The above standalone financial results have been prepared in accordance with the recognition and measurement principles, laid down in the Ind AS 34- Interim Financial Reporting prescribed under Section 133 of the Companies Act, 2013 read with the recognition and measurement principles laid down in the Ind AS 34- Interim generally accepted in India.

Place : Hyderabad Date : 18-06-2020

#### TRIMURTHI LIMITED

(Formerly known as Trimurthi Drugs & Pharmaceuticals Ltd.) 4-4-231/1/2/ABC, Inderbagh, Sultanbazar, Hyderabad - 500 095, T.S. INDIA. | Tel: 040 24757370



### TRIMURTHI LIMITED Consolidated Statement of Assets and Liabilities

		(Amount in Lakh
Particulars	Year Ended 31-03-2020	Year Ende
ASSETS	01 00 2020	31-03-20
1 Non Current Assets		
a Property, Plant and Equipments	177.69	TRIMIDT
b Capital Work In Progress	177.09	GROUP-
c Investment Prpoerty		GROOF
d Goodwill		
e Other Intangable Assets	5.50	2.00
f Intangable Assets under development	3.30	3.0
Biological assets other than bearer plants Financial Assets:	-	
Investments		
Trade Receivables	29.66	49.1
Loans		79.1
Others	<u>.</u>	
Loans		
Others	-	
Deferred Tax Assets (net)	-	
Other Non Current Assets	-	
	20.15	21.06
Total Non Current Asets	233.00	261.95
Current Assets		
Inventories		
Financial Assets	90.68	79.40
Investments	<b>=</b> c	-
Trade Receivables	25.04	
Cash and Cash Equivalents	351.34	328.73
Bank balances other than above	111.78	19.93
Loans	445.00	
Others	445.00	424.23
Current Tax Assets (net)	140.40	=
Other Current Assets		240 70
Total Current Assets	1,139.21	219.78
	-/	1,072.07
EQUITY AND LIABILITIES Total Assets	1,372.21	1,334.02
Equity		2/334.02
Equity Share Capital		
Other Equity	810.00	810.00
Total - Equity	250.29	282.05
- Equity	1,060.29	1,092.05
Non Controlling Interest		1,092.03
and an ing anterest	52.48	50.05
iabilities		30.03
Non Current Liabilities		
inancial Liabilities		
Forrowings	-	2.0
rade Payables	76.72	93.07
Other Financial Liabilities	-	-
rovisions	240	<u>.</u>
eferred Tax Liabilities (net)	-	-
ther Non Current Liabilities	1.90	0.23
Total Non Current Liabilities	70.62	
	78.62	93.30
urrent Liabilities		
nancial Liabilities		
orrowings		
rade Payables	164.81	
ther Financial Liabilities	104.01	80.76
ther Current Liabilities ovisions	13.28	= -
	13.20	7.35
rrenr Tax Liabilities (net)	2.74	10.51
	2./7	10.51
Total Current Liabilities	180.82	
Total Current Liabilities  TRIMURTHI LIMITED Total - Equity and Liabilities	180.82	98.62

Place: Hyderapa 1/1/2/ABC, Inderbagh, Sultanbazar,
Date: 18-06-2020 1/1/2/ABC, Inderbagh, Sultanbazar,
Email: info@timuh.com

Website: www.trimurthidrugs.com CIN No: L67120TG1994PLC018956

For Trimurthi Ltd Arun Kumar Bhangadia Managing Director Din No. 00021024

#### TRIMURTHI LIMITED

SCHEDULE III OF THE COMPANIES ACT 2013

CONSOLIDATED AUDITED FINANCIAL RESULTS FOR THE QUARTER IV AND 12 MONTHS ENDED 31ST MARCI

PART-I

(Amount in lakhs Except EPS)

			Quarter Ended Year Ended					
	Particulars	31-03-2020	31-12-2019	31-03-2019	31-03-2020	31-03-2019		
		Audited	Unaudited	Audited	Audited	Audited		
I.	Income From Operations							
	Net Sales / Income from Operations	266.24	252.26	255.39	1024.44	1045.9		
	Other Income	21.30	14.38	34.93	60.11	37.7		
П.	Total Income	287.54	266.64	290.32	1084.55	1083.6		
III.	Expenses							
	a. Consumption of Raw Material	(9.27)	154.05	28.81	211.84	154.2		
	b. Purchase of Traded Goods/Shares	140.81	119.11	146.71	552.25	594.2		
	c. (Increase)/Decrease in stock in trade and work in Progress d. Manufacturing Expenses	(2.90)	3.30	19.23	(9.45)	1.9		
	e. Employee benefits expense	104.35 23.04	(45.92) 24.97	36.86 22.95	162.05	153.8		
	f. Rent	23.04	1.50	1.95	96.49	98.6		
	g. Finance Cost	2.07	3.01	3.36	6.75 11.45	7.8 12.9		
	h. Depreciation	4.01	5.07	5.77	19.14	21.2		
	i. Other Expenditure	18.66	11.50	10.37	55.52	51.1		
	Total	283.02	276.60	276.00	1106.04	1096.0		
IV.	Profit/ (Loss) before Exceptional and Tax (II-III)	4.52	(9.95)	14.32	(21.50)	(12.4		
V.	Exceptional Items/Prior Period Items	3.54	(3.23)	14.32	(21.50)	(12.4)		
VI.	Profit/ (Loss) before tax (IV-V)	4.52	(9.95)	14,32	(21.50)	(22.4)		
VII.	Tax expense:	1.40	0.86	5.42	(21.50)	(12.4)		
	(1) Current tax	0.87			4.41	2.38		
	(2) Deferred tax	0.87	0.65	5.09 0.34	2.74 1.68	10.5		
VIII.	Net Profit/ (Loss) for the period from continuing operations (VI-VII)	3.12	(10.81)	8.89	(25,91)	(14.79		
IX.	Profit/(loss) from discontinued operations	NIS	NET	N.T.Y.	N/III			
X.	Tax expenses of discontinued operations	-Nil-	-Nil-	-Nil-	-Nil-	-Nil		
Λ.		-Nil-	-Nil-	-Nil-	-Nil-	-Nil		
XI.	Profit/(loss) from Discontinued operations (after tax) (IX-X)	-Nil-	-Nîl-	-Nil-	-Nil-	-Nil		
XII.	Profit/(loss) for the period (VIII+XI)	3.12	(10.81)	8.89	(25.91)	(14.79		
XIII.	Other Comprehensive Income							
	A. (i) Items that will not be reclassifled to profit or loss	-Nil-	-Nil-	-Nil-	-Nil-	-Nil		
	(ii) Income tax relating to items that will not be reclassified to profit or loss	-Nil-	-Nil-	-Nil-	-Nil-	-Nil		
	B. (i) Items that will be reclassified to profit or loss	(2.01)	(0.19)	9.76	(3.43)	(0.43		
	(ii) Income tax relating to items that will be reclassified to profit or loss	-Nil-	-Nil-	-Nil-	-Nil-	-Nil		
XIV.	Total Comprehensive Income for the period (XII+XIII)Comprising Profit (Loss) and Other.comprehensive Income for the period )	1.11	(11.00)	18.65	(29.34)	(15.21		
XV.	Minority Interest	0.28	0.92	3.91	2.43	9.40		
XVI.	Total Comprehensive Income for the period after Minority Interest (XIV-XV)	0.83	(11.93)	14.74	(31.76)	(24.62		
VII.	Earnings per equity share (for continuing operation):							
	(1) Basic	0.04	(0.14)	0.00	(0.00)			
	(2) Diluted		(0.14)	0.06	(0.35)	(0.30		
VIII.	V. A. (200) (1990) (1990)	0.04	(0.14)	0.06	(0.35)	(0.30		
. , 111,	(1) Basic	N.121	2111					
	1000	-Nil-	-Nil-	-Nil-	-Nil-	-Nil-		
	(2) Diluted	-Nil-	-Nil-	-Nil-	-Nil-	-Nil		
XIX.	Earnings per equity share (for discontinuing & continuing operation):							
	(1) Basic	0.04	(0.14)	0.06	(0.35)	(0.30		
	(2) Diluted	0.04	(0.14)	0.06	(0.35)	(0.30		

### TRIMURTHI LIMITED

(Formerly known as Trimurthi Drugs & Pharmaceuticals Ltd.) 4-4-231/1/2/ABC, Inderbagh, Sultanbazar, Hyderabad - 500 095, T.S. INDIA. | Tel: 040 24757370



#### PART-II

### TRIMURTHI LIMITED SCHEDULE III OF THE COMPANIES ACT 2013

Particulars		Quarter Ended			Year Ended	
		31-03-2020	31-12-2019	31-03-2019	2   31-93-2020 7	31-03-2019
A.	Particulars Of Share Holding	Audited	Unaudited	Audited	Audited	Audited
1	Public Share Holding				GRUUP	
	- Number of Shares					
	- Percentage of shareholding	2900600	2900600	2900600	2900600	2000600
2.	Promoters and promoter group shareholding	35.81%	35.81%	35.18%	35.81%	2900600 35.81%
_	a. Pledged / encumbured				33.0176	33.617
	- No of Equity Shares					
	- Percentage of Shares (of the shareholding of promoter and	-Nil-	-Nil-	-Nil-	-Nil-	Nil
	promoter group)	-Nil-	-Nil-	-Nil-	-Nil-	
	- Percentage of Shares (of the total share capital of the			1.44	-1011-	Nil
	company)	-Nil-	-Nil-	-Nil-	-Nil-	N 7-11
	b. Non encumbured		102.420	-11.0	-1411-	Nil
	- No of Equity Shares	5100400				
	- Percentage of Shares (of the shareholding of promoter and	5199400	5199400	5199400	5199400	5199400
	promoter group)	100.00%	100.00%	100.00%	100.00%	
	- Percentage of Shares (of the total share capital of the			200.0030	100.00 %	100.00%
	company)	64.19%	64.19%	64.19%	64.19%	64 19%

	Particulars	
B.	Investor Complaints	3 Months Ended ( 31/03/2020)
	Pending at the beginning of the quarter	A 112
	Received during the quarter	-NIL-
Disposed during the quarter	Disposed during the quarter	-NIL-
	Remaining unsolved during the quarter	-NII -

### Segment Reporting

	D. et al.		Quarter Ended		Year Ended		
	Particulars	31-03-2020	31-12-2019	31-03-2019	31-03-2020	31-03-2019	
1.	Sagment Paragraph	Audited	Unaudited	Audited	Audited	Audited	
1.	Segment Revenue				rudited	Audited	
	a. Pharma Business	259.25	124.46	182.68	((2.5)		
_	b. Financial Services	24.43	13.08	12.83	663.56	663.5	
	c. Investments	7.98	1.23	11.14	57.78	57.7	
	d. Foods	16.80	109.46	73.69	12.99	12.9	
m	e. Trading in Shares	(21.81)	18.41	9.98	318.51	318.5	
Total		286.64	266.64	ACCOUNT.	30.81	30.8	
Less:	Inter Segment Revenue	-Nil-	-Nil-	290.32	1083.65	1083.6	
Net S	sales/ Income From Operations	286.64	27,2000	-Nil-	-Nil-	-Nil	
2.	Segment Profits ( Before tax & Interest From Each Segment)	200.04	266.64	290.32	1083.65	1083.6	
	a. Pharma Business						
	b. Financial Services	16.67	2.19	5.02	23.20	23.20	
	c. Investments	(0.73)	13.08	5.56	32.62	32.62	
	d. Foods	7.98	1.23	11.14	12.99	12.99	
	e. Trading in Shares	(69.76)	(13.20)	(12.20)	(95.19)	(95.19	
Total		59.45	(13.25)	4.81	13.97	13.97	
Less:		13.62	(9.95)	14.32	(12.40)	(12.40	
	i. Interest					1	
	ii. Other Un-allocable expenses net off	-Nil-	-Nil-	-Nil-	-Nil-	-Nil-	
	iii. Un-allocable Income	-Nil-	-Nil-	-Nil-	-Nil-	-Nil-	
Total	Profit Before Tax	-Nil-	-Nil-	-Nil-	-Nil-	-Nil-	
	Capital Employed	13.62	(9.95)	14.32	(12.40)	(12.40	
	a. Pharma Business				(32.10)	(12.40	
_	b. Financial Services	75.39	74.99	85.41	75.39	05.11	
	c. Investments	367.98	369.90	453.22	367.98	85.41	
	d. Foods	23.18	30.19	49.14		453.22	
-	ACTION ACTIONS	107.31	123.41	190.67	23.18	49.14	
otal	e. Trading in Shares	486.44	460.97	313.62		190.67	
Oldi		1060,29	1059.46	1092.06	486.44 1060.29	313.62	

### TRIMURTHI LIMITED

(Formerly known as Trimurthi Drugs & Pharmaceuticals Ltd.) 4-4-231/1/2/ABC, Inderbagh, Sultanbazar, Hyderabad - 500 095, T.S. INDIA. | Tel: 040 24757370 Email: info@trimurthidrugs.com

Website: www.trimurthidrugs.com CIN No: L67120TG1994PLC018956





#### Notes:

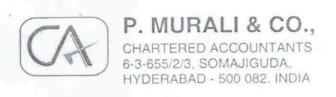
- Previous period figures have been regrouped, wherever necessary, for the purpose of comparison.
- The above results have been reviewed by the Audit Committee and approved by the Board of Directors of the Company at their meeting held on 18-06-2020
- The Standalone Unaudited Financial Results have been prepared and subjected to Limited Review by the Statutory Auditors in accordance with Indian Accounting Standards (Ind-AS) as notified by Ministry of Corporate Affairs; Regulation 33 of SEBI (LODR) Regulations, 2015 and Schedule III Division II of Corresponding previous Quarter ended 31st March, 2019 have not been subject to review or audit, however the Company's management has exercised necessary due deligence to ensure that such financial results provide a true and fair view of its affairs.
- 4 The results are also available on the webiste of the Company

Place: Hyderabad Date: 18-06-2020



(Formerly known as Trimurthi Drugs & Pharmaceuticals Ltd.) 4-4-231/1/2/ABC, Inderbagh, Sultanbazar, Hyderabad - 500 095, T.S. INDIA. | Tel: 040 24757370 Email: info@trimurthidrugs.com

Website: www.trimurthidrugs.com
CIN No: L67120TG1994PLC018956



Tel. : (91-40) 2332 6666, 2331 2554 2339 3967, 2332 1470

Fax : (91-40) 2339 2474 : pmurali.co@gmail.com E-mail

info@pmurali.com Website: www.pmurali.com

TO THE BOARD OF DIRECTORS OF TRIMURTHI LIMITED

Report on the audit of the Standalone Financial Results

#### Opinion:

We have audited the accompanying standalone quarterly financial results of M/s. Trimurthi Limited for the quarter ended 31st March, 2020 and the year to date results for the period from 01-04-2019 TO 31-03-2020, attached herewith, being submitted by the company pursuant to the requirement of Regulation 33 of the SEBI (Listing Obligations and Disclosure Requirements) Regulations, 2015, as amended ("Listing Regulations").

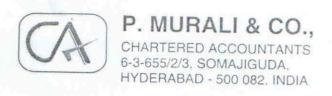
In our opinion and to the best of our information and according to the explanations given to us these standalone financial results:

- are presented in accordance with the requirements of Regulation 33 of the i. Listing Regulations in this regard; and
- give a true and fair view in conformity with the recognition and ii. measurement principles laid down in the applicable accounting standards and other accounting principles generally accepted in India of the net profit and other comprehensive income and other financial information for the quarter ended 31st March, 2020 as well as the year to date results for the period from 01-04-2019 to 31-03-2020.

#### Basis for Opinion:

We conducted our audit in accordance with the Standards on Auditing specified under section 143(10) of the Companies Act, 2013. Our responsibilities under those Standards are further described in the Auditor's Responsibilities for the Audit of the Standalone Financial Results section of our report. We are independent of the Company in accordance with the Code of Ethics issued by the Institute of Chartered Accountants of India together with the ethical requirements that are relevant to our audit of the financial results under the provisions of the Companies Act, 2013 and the Rules thereunder, and we have fulfilled our other ethical responsibilities in accordance with these requirements and the Code of Ethics. We believe that the audit evidence we have obtained is sufficient and appropriate to provide a basis for our opinion.





Tel.

: (91-40) 2332 6666, 2331 2554

2339 3967, 2332 1470

Fax : E-mail :

: (91-40) 2339 2474 : pmurali.co@gmail.com

info@pmurali.com

Website: www.pmurali.com

# Management's Responsibilities for the Standalone Financial Results

These quarterly financial results as well as the year to date standalone financial results have been prepared on the basis of the interim financial statements. The Company's Board of Directors are responsible for the preparation of these financial results that give a true and fair view of the net profit/loss and other comprehensive income and other financial information in accordance with the recognition and measurement principles laid down in Indian Accounting Standard 34, 'Interim Financial Reporting' prescribed under Section 133 of the Act read with relevant rules issued thereunder and other accounting principles generally accepted in India and in compliance with Regulation 33 of the Listing Regulations. This responsibility also includes maintenance of adequate accounting records in accordance with the provisions of the Act for safeguarding of the assets of the Company and for preventingand detecting frauds and other irregularities; selection and application of appropriate accounting policies; making judgments and estimates that are reasonable and prudent; and design, implementation and maintenance of adequate internal financial controls that were operating effectively for ensuring the accuracy and completeness of the accounting records, relevant to the preparation and presentation of the standalone financial results that give a true and fair view and are free from material misstatement, whether due to fraud or error.

In preparing the standalone financial results, the Board of Directors are responsible for assessing the Company's ability to continut as a going concern, disclosing, as applicable, matters related to going concern and using the going concern basis of accounting unless the Board of Directors either intends to liquidate the Company or to cease operations, or has no realistic alternative but to do so.

The Board of Directors are also responsible for overseeing the Company's financial reporting process.

# Auditor's Responsibilities for the Audit of the Standalone Financial Results

Our objectives are to obtain reasonable assurance about whether the standalone financial results as a whole are free from material misstatement, whether due to fraud or error, and to issue an auditor's report that includes our opinion. Reasonable assurance is a high level of assurance, but is not a guarantee that an audit conducted in accordance with SAs will always detect a material misstatement when it exists. Misstatements can arise from fraud or error and are considered material if, individually or in the aggregate, they could reasonably be expected to influence the economic decisions of users taken on the basis of these standalone financial results.





P. MURALI & CO.,

CHARTERED ACCOUNTANTS 6-3-655/2/3, SOMAJIGUDA, HYDERABAD - 500 082, INDIA Tel.

: (91-40) 2332 6666, 2331 2554

2339 3967, 2332 1470

Fax :

: (91-40) 2339 2474 : pmurali.co@gmail.com

info@pmurali.com

Website: www.pmurali.com

As part of an audit in accordance with SAs, we exercise professional judgment and maintain professional skepticism throughout the audit. We also:

- Identify and assess the risks of material misstatement of the standalone financial
  results, whether due to fraud or error, design and perform audit procedures
  responsive to those risks, and obtain audit evidence that is sufficient and
  appropriate to provide a basis for our opinion. The risk of not detecting a
  material misstatement resulting from fraud is higher than for one resulting from
  error, as fraud may involve collusion, forgery, intentional omissions,
  misrepresentations, or the override of internal control.
- Obtain an understanding of internal control relevant to the audit in order to design audit procedures that are appropriate in the circumstances, but not for the purpose of expressing an opinion on the effectiveness of the company's internal control.
- Evaluate the appropriateness of accounting policies used and the reasonableness
  of accounting estimates and related disclosures made by the Board of Directors.
- Conclude on the appropriateness of the Board of Directors' use of the going concern basis of accounting and, based on the audit evidence obtained, whether a material uncertainty exists related to events or conditions that may cast significant doubt on the Company's ability to continue as a going concern. If we conclude that a material uncertainty exists, we are required to draw attention in our auditor's report to the related disclosures in the financial results or, if such disclosures are inadequate, to modify our opinion. Our conclusions are based on the audit evidence obtained up to the date of our auditor's report. However, future events or conditions may cause the Company to cease to continue as a going concern.
- Evaluate the overall presentation, structure and content of the standalone financial results, including the disclosures, and whether the financial results represent the underlying transactions and events in a manner that achieves fair presentation.





# P. MURALI & CO.,

CHARTERED ACCOUNTANTS 6-3-655/2/3, SOMAJIGUDA, HYDERABAD - 500 082. INDIA

: (91-40) 2332 6666, 2331 2554

2339 3967, 2332 1470

: (91-40) 2339 2474 E-mail: pmurali.co@gmail.com

info@pmurali.com

Website: www.pmurali.com

We communicate with those charged with governance regarding, among other matters, the planned scope and timing of the audit and significant audit findings, including any significant deficiencies in internal control that we identify during our audit.

We also provide those charged with governance with a statement that we have complied with relevant ethical requirements regarding independence, and to communicate with them all relationships and other matters that may reasonably be thought to bear on our independence, and where applicable, related safeguards.

For P. Murali & Co, Chartered Accountants, FRN No: 007257S

A Krishna Rao

Partner

M.No:020085

UDIN: 20020085AAAAFW5409

Place: Hyderabad Date: June 18, 2020



# P. MURALI & CO.,

CHARTERED ACCOUNTANTS 6-3-655/2/3, SOMAJIGUDA, HYDERABAD - 500 082, INDIA Tel. : (91-40) 2332 6666, 2331 2554

2339 3967, 2332 1470

Fax : (91-40) 2339 2474 E-mail : pmurali.co@gmail.com

info@pmurali.com Website:www.pmurali.com

# INDEPENDENT AUDITOR'S REPORT

THE BOARD OF DIRECTORS OF TRIMURTHILIMITED

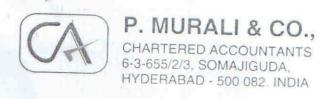
# Report on the audit of the Consolidated Financial Results

We have audited the accompanying Statement of Consolidated Financial Results of M/s Trimurthi("Holding company") and its subsidiaries (holding company and its subsidiaries together referred to as "the Group") for the quarter ended 31<sup>ST</sup> March 2020 and for the period from 01-04-2019 to 31-03-2020 ("the Statement"), being submitted by the holding company pursuant to the requirement of Regulation 33 of the SEBI (Listing Obligations and Disclosure Requirements) Regulations, 2015, as amended ("Listing Regulations"). Attention is drawn to the fact that the consolidated figures for the corresponding quarter ended 31<sup>ST</sup> March 2020 and the corresponding period from 01-04-2019 to 31-03-2020, as reported in these financial results have been approved by the holding company's Board of Directors, but have not been subjected to audit/review

In our opinion and to the best of our information and according to the explanations given to us, and based on the consideration of the reports on separate financial statements/ financial information of subsidiaries, the Statement:

- a. includes the results of the following entity:
  - i) Trimurthi Foods Limited
  - ii) Trimurthi Pharmaceuticals (INDIA, Private Limited.
- b. is presented in accordance with the requirements of Regulation 33 of the Listing Regulations, as amended; and
- c. gives a true and fair view, in conformity with the applicable accounting standards, and other accounting principles generally accepted in India, of consolidated total comprehensive income (comprising of net profit and other comprehensive income) and other financial information of the Group for the quarter ended 31st March 2020 and for the period from 01-04-2019 to 31-03-2020.





Tel. : (91-40) 2332 6666, 2331 2554 2339 3967, 2332 1470

Fax : (91-40) 2339 2474 E-mail : pmurali.co@gmail.com

info@pmurali.com Website: www.pmurali.com

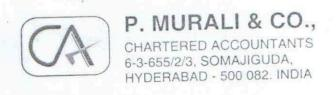
### Basis for Opinion

We conducted our audit in accordance with the Standards on Auditing (SAs) specified under section 143(10) of the Companies Act, 2013 (the Act). Our responsibilities under those Standards are further described in the Auditor's Responsibilities for the Audit of the Consolidated Financial Results section of our report. We are independent of the Group, its associates and jointly controlled extities in accordance with the Code of Ethics issued by the Institute of Chartered Accountants of India together with the ethical requirements that are relevant to our audit of the financial statements under the provisions of the Companies Act, 2013 and the Rules thereunder, and we have fulfilled our other ethical responsibilities in accordance with these requirements and the Code of Ethics. We believe that the audit evidence obtained by us and other auditors in terms of their reports referred to in "Other Matter" paragraph below, is sufficient and appropriate to provide a basis for our opinion.

# Management's Responsibilities for the Consolidated Financial Results

These quarterly financial results as well as the year to date consolidated financial results have been prepared on the basis of the interim financial statements.

The Holding Company's Board of Directors are responsible for the preparation and presentation of these consolidated financial results that give a true and fair view of the net profit/ loss and other comprehensive income and other financial information of the Group including its associates and jointly controlled entities in accordance with the recognition and measurement principles laid down in Indian Accounting Standard 34, 'Interim Financial Reporting' prescribed under Section 133 of the Act read with relevant rules issued thereunder and other accounting principles generally accepted in India and in compliance with Regulation 33 of the Listing Regulations. The respective Board of Directors of the companies included in the Group and of its associates and jointly controlled entities are responsible for maintenance of adequate accounting records in accordance with the provisions of the Act for safeguarding of the assets of the Group and its associates and jointly controlled entities and for preventing and detecting frauds and other irregularities; selection and application of appropriate accounting policies; making judgments and estimates that are reasonable and prudent; and the design, implementation and maintenance of adequate internal financial controls, that were operating effectively for ensuring accuracy and completeness of the accounting records, relevant to the preparation and presentation of the consolidated financial results that give a true and fair view and are free from material misstatement, whether due to fraud or error, which have been used for the purpose of preparation of the consolidated financial results by the Directors of the Holding Company, as aforesaid.



Tel. : (91-40) 2332 6666, 2331 2554

2339 3967, 2332 1470

Fax : (91-40) 2339 2474 E-mail : pmurali.co@gmail.com info@pmurali.com

Website: www.pmurali.com

In preparing the consolidated financial results, the respective Board of Directors of the companies included in the Group and of its associates and jointly controlled entities are responsible for assessing the ability of the Group and of its associates and jointly controlled entities to continue as a going concern, disclosing, as applicable, matters related to going concern and using the going concern basis of accounting unless the respective Board of Directors either intends to liquidate the Group or to cease operations, or has no realistic alternative but to do so.

The respective Board of Directors of the companies included in the Group and of its associates and jointly controlled entities are responsible for overseeing the financial reporting process of the Group and of its associates and jointly controlled entities.

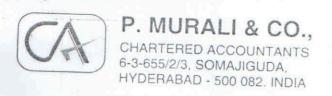
# Auditor's Responsibilities for the Audit of the Consolidated Financial Results

Our objectives are to obtain reasonable assurance about whether the consolidated financial results as a whole are free from material misstatement, whether due to fraud or error, and to issue an auditor's report that includes our opinion. Reasonable assurance is a high level of assurance, but is not a guarantee that an audit conducted in accordance with SAs will always detect a material misstatement when it exists. Misstatements can arise from fraud or error and are considered material if, individually or in the aggregate, they could reasonably be expected to influence the economic decisions of users taken on the basis of these consolidated financial results.

As part of an audit in accordance with SAs, we exercise professional judgment and maintain professional skepticism throughout the audit. We also:

- Identify and assess the risks of material misstatement of the consolidated financial results, whether due to fraud or error, design and perform audit procedures responsive to those risks, and obtain audit evidence that is sufficient and appropriate to provide a basis for our opinion. The risk of not detecting a material misstatement resulting from fraud is higher than for one resulting from error, as fraud may involve collusion, forgery, intentional omissions, misrepresentations, or the override of internal control.
- Obtain an understanding of internal control relevant to the audit in order to design audit procedures that are appropriate in the circumstances, but not for the purpose of expressing an opinion on the effectiveness of the company's internal control.
- Evaluate the appropriateness of accounting policies used and the reasonableness of accounting estimates and related disclosures made by the Board of Directors.





Tel. : (91-40) 2332 6666, 2331 2554 2339 3967, 2332 1470 Fax : (91-40) 2339 2474

Fax : (91-40) 2339 2474 E-mail : pmurali.co@gmail.com info@pmurali.com

Website: www.pmurali.com

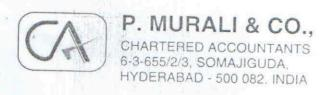
• Conclude on the appropriateness of the Board of Directors' use of the going concern basis of accounting and, based on the audit evidence obtained, whether a material uncertainty exists related to events or conditions that may cast significant doubt on the ability of the Group and its associates and jointly controlled entities to continue as a going concern. If we conclude that a material uncertainty exists, we are required to draw attention in our auditor's report to the related disclosures in the consolidated financial results or, if such disclosures are inadequate, to modify our opinion. Our conclusions are based on the audit or conditions may cause the Group and its associates and jointly controlled entities to cease to continue as a going concern.

- Evaluate the overall presentation, structure and content of the consolidated financial results, including the disclosures, and whether the consolidated financial results represent the underlying transactions and events in a manner that achieves fair presentation.
- Obtain sufficient appropriate audit evidence regarding the financial results/financial information of the entities within the Group and its associates and jointly controlled entities to express an opinion on the consolidated Financial Results. We are responsible for the direction, supervision and performance of the audit of financial information of such entities included in the consolidated financial results of which we are the independent auditors. For the other entities included in the consolidated Financial Results, which have been audited by other auditors, such other auditors remain responsible for the direction, supervision and performance of the audits carried out by them. We remain solely responsible for our audit opinion.

We communicate with those charged with governance of the Holding Company and such other entities included in the consolidated financial results of which we are the independent auditors regarding, among other matters, the planned scope and timing of the audit and significant audit findings, including any significant deficiencies in internal control that we identify during our audit.

We also provide those charged with governance with a statement that we have complied with relevant ethical requirements regarding independence, and to communicate with them all relationships and other matters that may reasonably be thought to bear on our independence, and where applicable, related safeguards.

We also performed procedures in accordance with the circular issued by the SEBI under Regulation 33(8) of the Listing Regulations, as amended, to the extent applicable.



Tel.

: (91-40) 2332 6666, 2331 2554

2339 3967, 2332 1470

Fax E-mail

: (91-40) 2339 2474 : pmurali.co@gmail.com

info@pmurali.com

Website: www.pmurali.com

### Other Matters

Based on our audit conducted as above, nothing has come to our attention that causes us to believe that the accompanying Statement prepared in accordance with the recognition and measurement principles laid down in the applicable Indian Accounting Standards ('Ind AS') specified under Section 133 of the Companies Act, 2013, as amended read with relevant rules issued thereunder and other accounting principles generally accepted in India, has not disclosed the information required to be disclosed in terms of Regulation, read with Circular, including the manner in which it is to be disclosed, or that it contains any material misstatement.

For P. Murali & Co, Chartered Accountants, FRN No: 007257S

A Krishna Rao

Partner

M.No:020085

UDIN: 20020085AAAAFX 2579

Place: Hyderabad Date: June 18, 2020



Date: 18.06.2020

To, The Secretary, The B.S.E Limited Floor 25, P.J. Towers, Dalal Street, Mumbai- 400 001

Sub: Declaration in respect of Audit Report with an Un-modified opinion for the Financial Year ended March 31, 2020

Dear Sir/ Madam,

With Reference to the Subject Cited, whereby we submitted Form A for the Audit Report on the Financial Results in accordance with Regulation 33 (3) (d) of the SEBI (Listing Obligation and Disclosure Requirements) Regulation, 2015, as applicable on that date.

In addition to the above and pursuant to SEBI Circular No. CIR/CFD/CMD/56/2016 dated May 27, 2016; we hereby give a declaration that the Statutory Auditors - M/s. P. Murali & Co., Chartered Accountants, have submitted their Audit Report for the year ended March 31, 2020 with an Un-modified opinion.

Request you take the same on records.

Thanking you
For TRIMURTHI LIMITED

Arun Kumar Bhangadia Managing Director

DIN: 0002102

Website: www.trimurthidrugs.com CIN No: L67120TG1994PLC018956

# Compliance under Regulation 33 of Securities and Exchange Board Of India (Listing Obligations and Disclosure Requirements) Requirements, 2015

#### FORM A Annual Audit Report

1.	Name of the company	Trimurthi Limited
2.	Annual financial statements for year	31 <sup>st</sup> March, 2020
	ended	(Board Meeting held on Thursday, 18/06/2020)
3.	Type of Audit observation	Un – Qu lified
4.	Frequency of observation	Not Applicable
5.	To be signed by-	
	Managing Director	Arun Kumar Bhangadia, Managing Director (DIN: 00021024)
		Ar um de u man
***************************************	Chief Financial Officer (CFO)	VANI MANDA (PAN No. AMPPV9380F)
		CONTRACTOR OF THE PARTY OF THE
	Statutory Auditor of the Company	M/s. P. Murali& Co. Chartered Accountants FRN: 007257S A Krishna Rao Partner M. No. 020085  Hyderabad  **Tored Accountants**
***************************************	Chairman of Audit Committee	Mr. Sagar Rajendera Karwa (DIN: 07535666)
		Roma.