

L. B. S. Cross Road, Mulund (W), Mumbai - 400 080. Ph.: 022-25937700 / 800 / 900 | Fax: 022-25937799

CIN: L80903MH2006PLC163888 Email: info@mteducare.com

Website www.mteducare.com

Ref: MTEL/QC/2018/028

2nd June, 2018

The BSE Limited	National Stock Exchange of India Ltd.
Phiroze Jeejeebhoy Towers,	Exchange Plaza, Plot no. C/1, G Block,
Dalal Street,	Bandra-Kurla Complex, Bandra (East)
Mumbai- 400001	Mumbai -400 051
Scrip Code : 534312	Scrip Code: MTEDUCARE

Sub: Submission of revised Financial Results for the Quarter and Year ended 31st March, 2018

Ref: Outcome of the Board Meeting dated 29th May, 2018

Dear Sir/Madam,

This is in reference to our letter bearing number MTEL/QC/2018/027 dated 29th May, 2018 submitted in respect of outcome of Board Meeting of the Company held on 29th May, 2018, we hereby submit the revised Standalone Audited Financial Results of the Company for the quarter and year ended on 31st March, 2018 for following reasons:

A typographical error in the Tax Figure of Standalone Financial Results for the quarter ended on 31st March, 2018 under the head Tax expenses/(Credit.

By way of aforesaid rectification of the error above, the total comprehensive income for the quarter ended 31st March, 2018 has reduced by Rs. 4,293.62 lakhs.

In addition to this there are certain changes on account of casting and typographical errors in the INDAS reconciliation schedules provided.

Request you to kindly take the same in your records.

Thanking you

Yours faithfully,

For MT EDUCARE LIMITED


Mahesh Shetty

Chairman & Managing Director

DIN: 01526975

Encl:

- 1) Standalone Audited Financial Results
- 2) Consolidated Audited Financial Results
- 3) Independent Auditors Report



R. O.: 220, 2nd Fir., "FLYING COLORS", Pandit Din Dayal Upadhyay Marg,

L. B. S. Cross Road, Mulund (W), Mumbai - 400 080. Ph.: 022-25937700 / 800 / 900 | Fax: 022-25937799

CIN: L80903MH2006PLC163888


Email: info@mteducare.com Website: www.mteducare.com

Statement of Standalone Financial Results for the quarter and year ended March 31, 2018

						s, except EPS data
Sr. No.	Particulars	Quarter Ended March 31, 2018 (Refer note 9)	Quarter Ended December 31, 2017	Quarter Ended March 31, 2017 (Refer note 9)	Year Ended March 31, 2018	Year Ended March 31, 2017
		Audited	Unaudited	Audited	Audited	Audited
1	Income					
	Revenue from operations	3,067.53	3,551.11	5,234.65	18,111.00	25,256.69
	Other income	307.81	369.32	363.22	1,441.84	1,296.31
	Total income	3,375.34	3,920.43	5,597.87	19,552.84	26,553.00
2	Expenses					
	Direct expenses (Refer note 4)	2,162.47	2,280.55	2,337.40	10,375.95	11,605.11
	Employee benefits expense	868.39	905.20	632.88	3,471.94	3,612.29
	Finance costs	507.81	504.25	566.11	2,054.64	1,346.68
	Depreciation and amortisation expense	439.29	464.56	452.94	1,860.98	1,729.01
	Other expenses (Refer note 5)	7,342.11	10,792.64	3,761.31	20,507.68	8,101.25
	Total expenses	11,320.07	14,947.20	7,750.64	38,271.19	26,394.34
3	Profit/(loss) before exceptional items and tax (1-2)	(7,944.73)	(11,026.77)	(2,152.77)	(18,718.35)	158.66
4	Exceptional items					
5	Profit/(loss) before tax (3-4)	(7,944.73)	(11,026.77)	(2,152.77)	(18,718.35)	158.66
6	Tax expense/(credit)	(4,171.71)	(2,581.89)	(693.75)	(6,571.32)	156.87
7	Net Profit / (Loss) for the period after tax (5-6)	(3,773.02)	(8,444.88)	(1,459.02)	(12,147.03)	1.79
8	Other comprehensive income (including tax effect) - Items that will not be reclassified to statement of profit and loss - remeasurement benefits of defined benefits plan	2.23	1.35	3.49	6.68	6.98
9	Total comprehensive income for the period (7+8)	(3,770.79)	(8,443.53)	(1,455.53)	(12,140.35)	8.77
10	Paid up equity share capital (Face Value Rs. 10 per share)	7,178.50	3 002 00	2.002.00	7.176.55	
	Earnings per share (Face Value of Rs. 10 each) (Not annualised):	7,178.50	3,982.08	3,982.08	7,178.50	3,987.08
	Basic and diluted	(9.36)	(21.21)	(3.66)	(30 14)	0.00







R. O.: 220, 2nd Flr., "FLYING COLORS", Pandit Din Dayal Upadhyay Marg,

L. B. S. Cross Road, Mulund (W), Mumbai - 400 080. Ph.: 022-25937700 / 800 / 900 | Fax: 022-25937799

CIN: L80903MH2006PLC163888 Email: info@mteducare.com

Website: www.mteducare.com

Standalone Statement of Assets and Liabilities as at 31.03.2018

(Rs. in lakhs)

ASSETS Non-current assets Property, plant and equipment Capital work-in-progress Goodwill Other Intangible assets Intangible assets under development Financial Assets - Investments	As at 31 March, 2018 3,052.53 10.57 1,230.65	As at 31 March, 2017 3,945.38
Non-current assets Property, plant and equipment Capital work-in-progress Goodwill Other Intangible assets Intangible assets under development Financial Assets - Investments	3,052.53 10.57	3,945.38
Non-current assets Property, plant and equipment Capital work-in-progress Goodwill Other Intangible assets Intangible assets under development Financial Assets - Investments	10.57	1.00
Property, plant and equipment Capital work-in-progress Goodwill Other Intangible assets Intangible assets under development Financial Assets - Investments	10.57	
Capital work-in-progress Goodwill Other Intangible assets Intangible assets under development Financial Assets - Investments	10.57	200
Goodwill Other Intangible assets Intangible assets under development Financial Assets - Investments		
Other Intangible assets Intangible assets under development Financial Assets - Investments	1,230.65	-
Intangible assets under development Financial Assets - Investments	1,200.00	2,117.88
Financial Assets - Investments	48.85	324.65
- Investments	40.05	524.0.
	1,761.96	1,759.96
-Loans	3,551.22	7,591.30
-Others	226.75	7,552.50
Deferred tax assets (net)	8,492.32	1,880.34
Other non-current assets	1,271.83	1,769.86
Total non-current assets	19,646.68	19,391.36
Current assets		
Inventories		
Financial Assets		
-Trade receivables	1,184.82	9,336.95
Cash and cash equivalents	118.45	1,578.01
- Bank Balances other than Cash and Cash Equivalents	20,026.71	30.12
-Loans	870.73	2,950.79
Other assets	3,247.19	
Other current assets	208.61	1,242.97
Total current assets	25,656.51	738.52 . 15,877.3 6
TOTAL ASSETS	45,303.19	35,268.72
EQUITY AND LIABILITIES		
Equity		
Equity share capital	7,178.50	3,982.08
Other equity	13,722.68	9,572.41
Total equity	20,901.18	13,554.49
Liabilities		
Non-current liabilities		
inancial Liabilities		
Borrowings	10,052.81	2,013.53
tovisions	275.07	211.84
Other non-current liabilities	325.09	210.94
fotal non-current liabilities	10,652.97	2,436.31
Current liabilities		
inancial Liabilities		
Borrowings	4,424.92	12,441.58
Trade payables	1,971.65	1,582.38
Other financial liabilities	2,379.53	448.99
Provisions	136.62	879.40
Other current liabilities	4,836.32	3,925.57
otal current liabilities	13,749.04	19,277.92
otal liabilities	24,402.01	21,714.23







Floor 2, Enterprise Centre, Nehru Road, Near Domestic Airport, Vile Parle (E), Mumbai - 400 099, INDIA Tel.: +91 22 3358 9700

Auditor's Report On Quarterly Financial Results and Year to Date Financial Results of the Company Pursuant to the Regulation 33 of the SEBI (Listing Obligations and Disclosure Requirements) Regulations, 2015

To the Board of Directors of MT Educare Limited

- We have audited the accompanying standalone financial results of MT Educare Limited ('the Company') for the quarter and year ended March 31, 2018 ('the Statement'), being submitted by the Company pursuant to the requirement of Regulation 33 of the SEBI (Listing Obligations and Disclosure Requirements) Regulations, 2015, as modified by Circular No. CIR/CFD/FAC/62/2016 dated July 5, 2016.
- 2. The Statement, as it relates to the quarter ended March 31, 2018 and the corresponding quarter ended in the previous year as reported in these standalone financial results are the balancing figures between audited standalone figures in respect of the full financial year and the published standalone year to date figures up to the end of the third quarter of the financial year, prepared in accordance with the recognition and measurement principles laid down in Indian Accounting Standard 34 "Interim Financial Reporting" ('Ind AS 34'). The Statements also as it relates to the year ended March 31, 2018, has been prepared on the basis of the related standalone financial statements for the year ended March 31, 2018, prepared in accordance with the Indian Accounting Standards prescribed under Section 133 of the Companies Act, 2013, read with the Companies (Indian Accounting Standards) Rules, 2015, as amended, and other accounting principles generally accepted in India. This Statement is the responsibility of the Company's Management and is approved by the Board of Directors. Our responsibility is to express an opinion on the Statement based on our audit of standalone financial statements for the year ended March 31, 2018 and our review of standalone financial results for the nine months period ended December 31, 2017.
- 3. We conducted our audit in accordance with the Standards on Auditing specified under Section 143(10) of the Act. Those Standards require that we comply with ethical requirements and plan and perform the audit to obtain reasonable assurance about whether the Statement is free from material misstatement.

An audit involves performing procedures to obtain audit evidence about the amounts and the disclosures in the Statement. The procedures selected depend on the auditor's judgment, including the assessment of the risks of material misstatement of the Statement, whether due to fraud or error. In making those risk assessments, the auditor considers internal control relevant to the Company's preparation of the Statement that give a fair presentation view in order to design audit procedures that are appropriate in the circumstances, but not for the purpose of expressing an opinion on the effectiveness of the Company's internal control. An audit also includes evaluating the appropriateness of the accounting policies used and the reasonableness of the accounting estimates made by the Company's Directors, as well as evaluating the overall presentation of the Statement.



Auditor's Report On Quarterly Financial Results and Year to Date Financial Results of the Company Pursuant to the Regulation 33 of the SEBI (Listing Obligations and Disclosure Requirements) Regulations, 2015 (continued)

We believe that the audit evidence we have obtained is sufficient and appropriate to provide a basis for our audit opinion on the Statement.

Opinion

- 4. In our opinion and to the best of our information and according to the explanations given to us, the Statement:
 - is presented in accordance with the requirements of Regulation 33 of the SEBI (Listing Obligations and Disclosure Requirements) Regulations, 2015, as modified by Circular No. CIR/CFD/FAC/62/2016 dated July 5, 2016; and
 - ii. gives a true and fair view in conformity with the aforesaid Indian Accounting Standards and other accounting principles generally accepted in India of the net loss, total comprehensive income and other financial information of the Company for the year ended March 31, 2018.

Other Matter

5. The comparative financial information of the Company for the year ended March 31, 2017 included in the Statement is based on the previously issued statutory financial statements prepared in accordance with the Companies (Accounting Standards) Rules, 2006 for the year ended March 31, 2017 on which we issued an unmodified audit opinion vide our reports dated May 11, 2017 on those standalone financial statements, as adjusted for the differences in the accounting principles adopted by the Company on transition to the Ind AS, which have also been audited by us.

Our opinion is not modified in respect of this matter.

For MSKA & Associates (Formerly known as MZSK & Associates)

Chartered Accountants


ICAI Firm Registration No. 105047W

Vishal Vilas Divadkar

Partner

Membership No.: 118247

Place: Mumbai Date: May 29, 2018



R. O.: 220, 2nd Flr., "FLYING COLORS", Pandit Din Dayal Upadhyay Marg.

L. B. S. Cross Road, Mulund (W), Mumbai - 400 080. Ph.: 022-25937700 / 800 / 900 | Fax: 022-25937799

CIN: L80903MH2006PLC163888

Email: info@mteducare.com Website: www.mteducare.com

Statement of Consolidated Audited Financial Results for the guarter and year ended March 31, 2018

(Rs. in Lakhs, except EPS data)

Sr	Particulars	Quarter Ended	Quarter Ended	Quarter Ended	Year Ended March	Year Ended March
No.		March 31, 2018 (Refer note 9)	December 31, 2017	March 31, 2017 (Refer note 9)	31, 2018	31, 2017
		Audited	Unaudited	Audited	Audited	Audited
1	Income					
	Revenue from operations	4,076.23	4,133.56	6,649.66	22,262.41	30,461.06
	Other income	313.37	369.77	419.50	1,450.10	1,342.04
	Total income	4,389.60	4,503.33	7,069.16	23,712.51	31,803.10
2	Expenses					
	Direct expenses (Refer note 4)	2,888.80	2,710.59	3,128.58	12,974.57	14,932.42
	Employee benefits expense	1,006.23	1,019.43	648.51	3,938.94	3,947.62
	Finance costs	602.14	554.01	655.45	2,297.90	1,435.46
	Depreciation and amortisation expense	510.88	537.80	477.29	2,136.34	1,884.38
	Other expenses (Refer note 5)	8,389.21	11,391.97	3,836.23	22,535.23	8,528.37
	Total expenses	13,397.26	16,213.80	8,746.06	43,882.98	30,728.25
3	Profit/(loss) before exceptional items and tax (1-2)	(9,007.66)	(11,710.47)	(1,676.90)	(20,170.47)	1,074.85
4	Exceptional items	-				
5	Profit/(loss) before tax (3-4)	(9,007.66)	(11,710.47)	(1,676.90)	(20,170.47)	1,074.85
6	Tax expense/(credit)	(4,542.07)	(2,706.22)	(581.88)	(6,987.91)	490.89
7	Net Profit / (loss) for the period after tax (5-6)	(4,465.59)	(9,004.25)	(1,095.02)	(13,182.56)	583.96
8	Share of profit of associates					
9	Minority interest	-	-	- 1	-	
10	Net profit after taxes, minority interest and share of profit of associates (7+8-9)	(4,465.59)	(9,004.25)	(1,095.02)	(13,182.56)	583.96
11	Other comprehensive income (including tax effect) - Items that will not					,
**	be reclassified to statement of profit and loss - remeasurement benefits of defined benefits plan	5.35	(3.41)	0.59	6.95	13.11
12	Total comprehensive income for the period (10+11)	(4,460.24)	(9,007.66)	(1,094.43)	(13,175.60)	597.07
13	Paid up equity share capital (Face Value Rs. 10)	7,178.50	3,982.08	3,982.08	7,178 50	3,982 08
14	Earnings per share (Face Value of Rs. 10 each) (Not annualised):			-,,-		4136. 40
	Basic and diluted	(11.08)	(22.61)	(2.75)	(32 71)	1.47



Churs-





R. O.: 220, 2nd Fir., "FLYING COLORS", Pandit Din Dayal Upadhyay Marg,

L. B. S. Cross Road, Mulund (W), Mumbai - 400 080. Ph. : 022-25937700 / 800 / 900 | Fax: 022-25937799

CIN: L80903MH2006PLC163888

Email: info@mteducare.com Website: www.mteducare.com


Consolidated Statement of Assets and Liabilities as at 31.03.2018

(Rs. in lakhs)

Particulars	As at 31	As at 31	
	March,	March, 2017	
	2018		
ASSETS			
Non-current assets			
Property, plant and equipment	3,293.38	4,278.67	
Capital work-in-progress	10.57	96.45	
Goodwill	1,627.52	1,627.52	
Other Intangible assets	1,556.95	2,534.66	
Intangible assets under development	69.13	324.65	
Investment Property		78.15	
Financial Assets			
- Investments	0.31	0.31	
-Loans	3,803.31	7,647.04	
	335.70	11.38	
-Others			
Deferred tax assets (net)	9,101.05	2,070.14	
Other non-current assets	1,284.20	1,776.96	
Total non-current assets	21,082.12	20,445.93	
Current assets			
Inventories			
Financial Assets			
-Trade receivables	1,376.99	11,502.73	
- Cash and cash equivalents	217.07	1,613.45	
- Bank Balances other than Cash and Cash	20,035.21	1,015.10	
	20,033.22	30.12	
Equivalents	1 100 02	1,501.79	
-Loans	1,100.03		
-Other assets	2,573.26	1,242.97	
Other current assets	954.16	1,183.78	
Asset classified as held for sale	64.25		
Total current assets	26,320.97	17,074.84	
TOTAL ASSETS	47,403.09	37,520.77	
EQUITY AND LIABILITIES			
Equity			
Equity share capital	7,178.50	3,982.08	
Other equity	13,308.62	10,193.59	
Total equity	20,487.12	14,175.67	
Tab Wal-			
Liabilitles			
Non-current liabilities			
Financial Liabilities	12.002.77	20125	
Barrowings	13,003 77	2,013.5	
Provisions	324.63	250.08	
Other non carrent liabilities	574.62	234.41	
Total non-current liabilities	13,903.02	2,498.02	
Current liabilities			
Financial Liabilities			
- Borrowings	2,151.17	12,464 30	
Trade payables	2,395.42	1,962.68	
Other financial liabilities	2,852.47	588.97	
Provisions	162.93	1,023.30	
Other current liabilities	5,450.96	4,807.83	
Total current liabilities	13,012.95	20,847.08	
Total liabilities	26,915.97	23,345.10	
TOTAL HADRICES	20,323.57	20,010,01	
TOTAL EQUITY AND LIABILITIES	47,403.09	37,520.77	







R. O.: 220, 2nd Fir., "FLYING COLORS", Pandit Din Dayal Upadhyay Marg.

L. B. S. Cross Road, Mulund (W), Mumbai - 400 080.

Ph.: 022-25937700 / 800 / 900 | Fax: 022-25937799 CIN: L80903MH2006PLC163888

Email: info@mteducare.com Website: www.mteducare.com

Notes:

- The Standalone and Consolidated audited Financial Results have been reviewed and recommended by the Audit Committee and approved by the Board of Directors at their respective meetings held on May 29, 2018.
- The Company is primarily engaged in one business segment namely coaching services as determined by the chief operating decision maker in accordance with IND AS 108 "Operating Segments".
- The Scheme of Arrangement ('Scheme') between Lakshya Forum for Competitions Private Limited (LFCPL), Lakshya Educare Private Limited (LEPL) and their respective Shareholders was filed with the High Court of Judicature at Bombay and the High Court of Punjab & Haryana at Chandigarh. The Hon'ble High Court of Judicature at Bombay approved the Scheme on May 4, 2016 subject to approval of the Scheme by High Court of Judicature at Punjab & Haryana. The Scheme was subsequently approved vide Order dated August 17, 2017 passed by National Company Law Tribunal Court Chandigarh Bench, Chandigarh on account of transfer from High Court of Judicature at Punjab & Haryana, effective April 1, 2014 which is the 'Appointed Date' prescribed in the Scheme. The Scheme has, accordingly, been given effect to in these audited Consolidated Financial Results.
- Direct expenses mainly includes purchase of tablets / SD cards which are issued to students as a part of course material, rent for coaching centres and fees paid to visiting faculties.
- The Company has adopted Indian Accounting Standards (Ind AS) prescribed under section 133 of the Companies Act, 2013, read with the relevant rules issued thereunder, from April 01,2017 and accordingly, these standalone and consolidated audited financial results (including figures for the quarter and year ended March 31, 2017) have been prepared in accordance with the recognition and measurement principles laid down in Ind AS 34 "Interim Financial Reporting" and the other accounting principles generally accepted in India.
- Zee Learn has entered into share purchase agreement dated February 14, 2018 with the Company and invested Rs. 200 crores by way of issue of 31,964,200 equity shares of the Company @ Rs. 62.57 per share on preferential basis. The said amount of Rs. 200 crores is held in Escrow account as on balance sheet date.
- 7 Reconciliation of net profit for the quarter and year ended March 31, 2017 under Indian GAAP (Previous GAAP) and Ind AS is as under:


Standalone Audited Financial Results

(Rs. in lakhs)

Particulars	For the quarter ended March 31, 2017	For the year ended March 31, 2017
Profit/(loss) after tax as reported under previous GAAP	(130.49)	1,070.56
Impact on account of deferred revenue	31.39	433.98
Impact on account of interest income recognition on security deposits	24.48	97.93
Impact on account of amortisation of prepaid rent	(24.48)	(97.93)
Impact on account of Actuarial (gain)/loss reclassified to OCI	(5.33)	(10.67)
Impact on account of provision for doubtful debts	(2,067.25)	(2.067.25)
Deferred tax impact of above adjustments	702.68	565.19
Others	9.98	9.98
Profit/(loss) after tax as reported under Ind AS	(1,459.02)	1.79
Other comprehensive income	3.49	6.98
Total comprehensive income as per reported under Ind AS	(1,455.53)	8.77







R. O.: 220, 2nd Fir., "FLYING COLORS", Pandit Din Dayal Upadhyay Marg,

L. B. S. Cross Road, Mulund (W), Mumbai - 400 080. Ph.: 022-25937700 / 800 / 900 | Fax: 022-25937799

CIN: L80903MH2006PLC163888 Email: info@mteducare.com

Website: www.mteducare.com

Consolidated audited Financial Results		(Rs. in lakhs)
Particulars	For the quarter ended March 31, 2017	For the year ended March 31, 2017
Profit/(loss) after tax as reported under previous GAAP	237.86	1,719.23
Impact on account of deferred revenue	36.53	351.25
Impact on account of interest income recognition on security deposits	24.48	97.93
Impact on account of amortisation of prepaid rent	(24.48)	(97.93)
Impact on account of Actuarial (gain)/loss reclassified to OCI	(5.97)	(18.49)
Impact on account of provision for doubtful debts	(2,067.25)	(2,067.25)
Deferred tax impact of above adjustments	693.83	589.24
Others	9.98	9.98
Profit/(loss) after tax as reported under Ind AS	(1,095.02)	583.96
Other comprehensive income	0.59	13.11
Total comprehensive income as per reported under Ind AS	(1,094.43)	597.07

Reconciliation of total equity for the quarter and year ended March 31, 2017 under Indian GAAP (Previous GAAP) and Ind AS is as under:

Standalone Audited Financial Results	(Rs. in lakhs)
Particulars	As at March 31, 2017
Total equity (shareholders funds) as reported under previous gaap	15,625.75
Impact on account of deferred revenue	(183.15)
IndAS impact on provisions (net of deferred tax)	(392.34)
Impact on account of Actuarial gain /loss reclassified to OCI	6.98
Adjustment in post employee benefit expenses	(10.67)
Impact on account of interest income recognition on security deposits	97.93
Impact on account of amortisation of prepaid rent	(97.93)
Impact on account of provision for doubtful debts	(2,067.25)
Deferred tax impact of above adjustments	565.19
Others	9.98
Total equity under INDAS	13,554.49

Consolidated Audited Financial Results	(Rs. in lakhs)
Particulars	As at March 31, 2017
Total equity (shareholders funds) as reported under previous gaap	16,575.83
Impact on account of deferred revenue	(517.75)
IndAS impact on provisions (net of deferred tax)	(392.34)
Impact on account of Actuarial gain /loss reclassified to OCI	13.11
Adjustment in post employee benefit expenses	(55.38)
Impact on account of interest income recognition on security deposits	97.93
Impact on account of amortisation of prepaid rent	(97.93)
Impact on account of provision for doubtful debts	(2,067.25)
Deferred tax impact of above adjustments	479.70
Others -	139.75
Total equity under INDAS	14,175.67

The figures for the quarter ended March 31, 2018/ March 31,2017 are the balancing figures between unaudited figures for the nine month period ended December 31, 2017/ December 31, 2016 and audited figures for the year ended March 31, 2018/ March 31, 2017 respectively.

10 Previous period figures have been regrouped / reclassified wherever necessary to make them comparable.







Floor 2, Enterprise Centre, Nehru Road, Near Domestic Airport, Vile Parle (E), Mumbai - 400 099, INDIA

Tel.: +91 22 3358 9700

Auditor's Report On Quarterly Consolidated Financial Results and Consolidated Year to Date Financial Results of the Company Pursuant to the Regulation 33 of the SEBI (Listing Obligations and Disclosure Requirements) Regulations, 2015

To the Board of Directors of MT Educare Limited

- 1. We have audited the accompanying consolidated financial results of MT Educare Limited ('the Company') and its subsidiaries (the Company and its subsidiaries together referred to as "the Group") for the year ended March 31, 2018 ('the Statement'), being submitted by the Company pursuant to the requirement of Regulation 33 of the SEBI (Listing Obligations and Disclosure Requirements) Regulations, 2015, as modified by Circular No. CIR/CFD/FAC/62/2016 dated July 5, 2016.
- 2. The Statement, as it relates to the quarter ended March 31, 2018 and the corresponding quarter ended in the previous year as reported in these consolidated financial results are the balancing figures between audited consolidated figures in respect of the full financial year and the published consolidated year to date figures up to the end of the third quarter of the financial year, prepared in accordance with the recognition and measurement principles laid down in Indian Accounting Standard 34 "Interim Financial Reporting" ('Ind AS 34'). The Statement also as it relates to the year ended March 31, 2018, has been prepared on the basis of the related consolidated financial statements for the year ended March 31, 2018, prepared in accordance with the Indian Accounting Standards (Ind AS) prescribed under Section 133 of the Companies Act, 2013, read with the Companies (Indian Accounting Standards) Rules, 2015, as amended, and other accounting principles generally accepted in India. This Statement is the responsibility of the Company's Management and is approved by the Board of Directors. Our responsibility is to express an opinion on the Statement based on our audit of consolidated financial statements for the year ended March 31, 2018 and our review of consolidated financial results for the nine months period ended December 31, 2017.
- 3. We conducted our audit in accordance with the Standards on Auditing specified under Section 143(10) of the Act. Those Standards require that we comply with ethical requirements and plan and perform the audit to obtain reasonable assurance about whether the Statement is free from material misstatement.

An audit involves performing procedures to obtain audit evidence about the amounts and the disclosures in the Statement. The procedures selected depend on the auditor's judgment, including the assessment of the risks of material misstatement of the Statement, whether due to fraud or error. In making those risk assessments, the auditor considers internal control relevant to the Company's preparation of the Statement that give a fair presentation view in order to design audit procedures that are appropriate in the circumstances, but not for the purpose of expressing an opinion on the effectiveness of the Company's internal control. An audit also includes evaluating the appropriateness of the accounting policies used and the reasonableness of the accounting estimates made by the Company's Directors, as well as evaluating the overall presentation of the Statement.

We believe that the audit evidence we have obtained is sufficient and appropriate to provide a basis for our audit opinion on the Statement.





Auditor's Report On Quarterly Consolidated Financial Results and Consolidated Year to Date Financial Results of the Company Pursuant to the Regulation 33 of the SEBI (Listing Obligations and Disclosure Requirements) Regulations, 2015 (continued)

Opinion

- 4. In our opinion and to the best of our information and according to the explanations given to us, the Statement:
 - includes the financial results of the entities (listed in Annexure A) considered for consolidation for the year ended March 31, 2018;
 - ii. is presented in accordance with the requirements of Regulation 33 of the SEBI (Listing Obligations and Disclosure Requirements) Regulations, 2015, as modified by Circular No. CIR/CFD/FAC/62/2016 dated July 5, 2016; and
 - iii. gives a true and fair view in conformity with the aforesaid Indian Accounting Standards and other accounting principles generally accepted in India of the consolidated net loss, total comprehensive income and other financial information of the Group for the year ended March 31, 2018.

Other Matter

5. The comparative financial information of the Group for the year ended March 31, 2017 included in the Statement is based on the previously issued statutory financial statements prepared in accordance with the Companies (Accounting Standards) Rules, 2006 for the year ended March 31, 2017 on which we issued an unmodified audit opinion vide our reports dated May 11, 2017 on those consolidated financial statements, as adjusted for the differences in the accounting principles adopted by the Group on transition to the Ind AS, which have also been audited by us.

Our opinion is not modified in respect of this matter.

For MSKA & Associates (Formerly known as MZSK & Associates)

Chartered Accountants

ICAI Firm Registration No. 105047W

Vishal Vilas Divadkar

Partner Membership No.: 118247

Place: Mumbai Date: May 29, 2018



Annexure A to Auditor's Report

List of Subsidiaries:

Name of Subsidiaries	Type of Subsidiary
MT Education Services Private Limited	Wholly Owned Subsidiary
Lakshya Educare Private Limited	Wholly Owned Subsidiary
Chitale's Personalised Learning Private Limited	Wholly Owned Subsidiary
Sri Gayatri Educational Services Private Limited	Subsidiary
Robomate Edutech Private Limited	Wholly Owned Subsidiary
Letspaper Technologies Private Limited	Wholly Owned Subsidiary
	MT Education Services Private Limited Lakshya Educare Private Limited Chitale's Personalised Learning Private Limited Sri Gayatri Educational Services Private Limited Robomate Edutech Private Limited



R. O.: 220, 2nd Flr., "FLYING COLORS", Pandit Din Dayal Upadhyay Marg,

L. B. S. Cross Road, Mulund (W), Mumbai - 400 080. Ph.: 022-25937700 / 800 / 900 | Fax: 022-25937799

CIN: L80903MH2006PLC163888 Email: info@mteducare.com Website: www.mteducare.com

Ref: MTEL/QC/2018/028

29th May, 2018

The BSE Limited	National Stock Exchange of India
Phiroze Jeejeebhoy Towers,	Limited
Dalal Street,	Exchange Plaza, Plot no. C/1, G Block,
Mumbai - 400 001	Bandra-Kurla Complex, Bandra (East)
	Mumbai - 400 051
Scrip Code : 534312	Scrip Code: MTEDUCARE

Subject: Declaration pursuant to Regulation 33(3)(d) of SEBI (Listing Obligations and Disclosures) Requirements, 2015

Dear Sir/Madam,

We declare that the statutory auditors of the Company, M/s. MSKA & Associates, Chartered Accountants, have issued the audit report with an unmodified opinion in respect of the Audited Standalone and Consolidated Financial Results of the Company for the year ended March 31, 2018.

Kindly take the same on your record.

Thanking You,

For MT EDUCARE LIMITED

Mahesh Shetty

Chairman & Managing Director

DIN: 01526975



Preferential Allotment of 3,19,64,200 Equity Shares to Zee Learn Ltd.

In continuation of earlier information shared on investment of Zee Learn Ltd. in MT Educare Ltd, Mr. Mahesh Shetty, Chairman & Managing Director, MT Educare Ltd, said that, we have allotted 3,19,64,200 Equity Shares by Preferential Allotment to Zee Learn Ltd for their investment of Rs. 200 Crores in the company. All other formalities related to the transactions are nearing completion. We truly believe that this investment with the extensive network of Zee Learn Ltd. and strong management team will help us grow at fast pace.

MT Educare Limited (MTEL), announced its audited consolidated financial results for the financial vear 2017-18. - Consolidated Operating Revenues for FY 17-18 at Rs. 222.62 crores as compared to 304.61 crores in FY 16-17 last year. This is largely due to a conscious call taken by management to cut down on the exposure to Government projects.

The Company has adopted Indian Accounting Standards (Ind AS) prescribed under section 133 of the Companies Act, 2013, read with the relevant rules issued thereunder, from April 01,2017 and accordingly, these standalone and consolidated audited financial results (including figures for the quarter and twelve months ended March 31, 2018) have been prepared in accordance with the recognition and measurement principles laid down in Ind AS 34 "Interim Financial Reporting" and the other accounting principles generally accepted in India.

As part of the transition, management has adopted Ind AS 109 Financial Instruments, expected credit and given effect to the credit losses of Rs. 62.94 crs on financial assets in addition to earlier credit losses booked till 31st December, 2017 under the general and simplified approaches prescribed in the standard.

MTEL reported Consolidated PAT for FY 17-18 at negative Rs. 131.82 crores as compared to Rs. 5.83 crores in FY 16-17 last year. This is due to the cut down on the exposure to Government projects and the credit losses on financial assets.

About MT Educare:

Established in 1988, MT Educare is one of the leading education support and coaching services provider in School, Science and Commerce (including UVA) streams across Maharashtra and has operations / presence in other states like Tamil Nadu, Kerala, Andhra Pradesh, Telangana, Karnataka, Punjab, Chandigarh, Haryana,

Assam, Odisha, Uttar Pradesh and Gujarat. MT Educare also offers specialized coaching for national level examinations like the JEE Advanced and Mains for engineering, NEET for medical, CPT/IPCC/CA Final for commerce, and CAT/CET for MBA aspirants. MT Educare has over 250+ coaching centres spread across 135+

locations in these states, with a faculty strength of over 1,100 well trained teachers. At MT Educare, technology enabled learning models, advanced teaching methodologies and learning management systems have replaced the conventional chalk and talk model of teaching students.

About Zee Learn:

Zee Learn Limited is an Essel Group Company listed on National Stock Exchange (NSE), Bombay Stock Exchange (BSE) and Luxemburg Stock Exchange and is India's leading company in the Education segment with the fastest growing chain of K-12 schools (MLZS - Mount Litera Zee Schools) and Asia's No 1 chain of Pre-schools (Kidzee) in its portfolio. The Company also operates in the Vocational segment through ZIMA – Zee Institute of Media Arts (for film and media training), ZICA – Zee Institute of Creative Arts (for animation and graphics courses) and ZITA - Zee Institute of Teaching Arts (for teacher's training courses). The Company recently launched its Kidzee Learning Tab (Kidzee Tab) for extending the learning experience of children in an aniovable manner even while outside the school premises. Through its various offerings ZLL has over 2 Lakhs students in their schools across 700 plus cities. The Company recently launched its offering in the Training & Manpower business through its 100 % subsidiary Liberium Global Resources Pvt Ltd.

Mumbai, May 29, 2018

For further information please contact:

Sandesh Naik

Tel: 022 -- 2593 7920

Email: sandeshnaik@mteducare.com