



Corporate Relationship Department BSE Limited

Pheeroze Jeejeebhoy Towers Dalal Street, Fort, Mumbai 400 001 Listing Department
National Stock Exchange of India Limited

Exchange Plaza, 5th Floor, Plot No.- 'C' Block, G Block Bandra-Kurla Complex, Bandra (East),

Mumbai - 400 051

Scrip Code: 531595 Scrip Code: CGCL

<u>Sub</u>: Outcome of the meeting of the board of directors of Capri Global Capital Limited (the "Company") held on November 4, 2022

Dear Sir / Madam,

We wish to inform you that, the Board of Directors of the Company, at its meeting held today, November 4, 2022, has inter-alia considered and approved the following:

- 1. Audited Financial Results (Standalone and Consolidated) for the quarter and half year ended September 30, 2022 along with the limited review report;
- 2. Increase in the issue size to upto Rs. 1,440 Crores for the proposed rights issue of equity shares of the Company by partial modification to earlier resolution passed by the Board at its meeting held on May 21, 2022.

Pursuant to Regulation 33 of the SEBI (Listing Obligations and Disclosure Requirements) Regulations, 2015, we are enclosing herewith the Unaudited Financial Results (Standalone & Consolidated) along with the Limited Review report of the Auditors for the quarter and half year ended on September 30, 2022.

The aforesaid Financial Results will be made available on the Company's website at www.capriloans.in.

The meeting of the Board of Directors commenced at 4.30 P.M. and concluded at 8.05 P.M.

You are requested to kindly take the above information on record.

Thanking you,

Yours faithfully, for Capri Global Capital Limited

Yashesh Bhatt Company Secretary & Compliance Officer Membership No.: A20491

Encl.: a/a





Regd. Office: Barodawala Mansion,

B-Wing, 3rd Floor, 81, Dr. Annie Besant Road,

Worli, Mumbai - 400 018.

Tel. : +91 22 2496 9900 Fax : +91 22 2496 9995 LLPIN : AAT - 7548

Website : www.mmnissim.com

Limited Review Report on unaudited standalone financial results of Capri Global Capital Limited for the quarter and half year ended 30th September, 2022 under Regulation 33 and Regulation 52 of the Securities and Exchange Board of India (Listing Obligations and Disclosure Requirements) Regulations, 2015

To the Board of Directors of Capri Global Capital Limited

- We have reviewed the accompanying Statement of unaudited standalone financial results of Capri Global Capital Limited ('the NBFC'), for the quarter and half year ended 30<sup>th</sup> September, 2022 ('the Statement') attached herewith, being submitted by the Company pursuant to the requirements of Regulation 33 and Regulation 52 of the Securities and Exchange Board of India ('SEBI') (Listing Obligations and Disclosure Requirements) Regulations, 2015 as amended (the 'Listing Regulations').
- The NBFC's management is responsible for preparation of the Statement in accordance with the recognition and measurement principles laid down in Indian Accounting Standard 34 "Interim Financial Reporting" ('Ind AS 34'), prescribed under Section 133 of the Companies Act, 2013, as amended read with relevant rules issued thereunder, the circulars, guidelines and directions issued by the Reserve Bank of India ('the RBI') from time to time, applicable to the NBFC ('the RBI guidelines') and other accounting principles generally accepted in India and in compliance with Regulation 33 and Regulation 52 of the Listing Regulations. The Statement has been approved by the Company's Board of Directors. Our responsibility is to express a conclusion on the Statement based on our review.
- We conducted our review of the Statement in accordance with the Standard on Review Engagements (SRE) 2410 "Review of Interim Financial Information Performed by the Independent Auditor of the Entity", issued by the Institute of Chartered Accountants of India. This standard requires that we plan and perform the review to obtain moderate assurance as to whether the Statement is free of material misstatement. A review of interim financial information consists of making inquiries, primarily of persons responsible for financial and accounting matters, and applying analytical and other review procedures. A review is substantially less in scope than an audit conducted in accordance with Standards on Auditing and consequently does not enable us to obtain assurance that we would become aware of all significant matters that might be identified in an audit. Accordingly, we do not express an audit opinion.



Based on our review conducted as above, nothing has come to our attention that causes us to believe that the accompanying Statement, prepared in accordance with the recognition and measurement principles laid down in the Ind AS 34 prescribed under Section 133 of the Companies Act, 2013, as amended read with relevant rules issued thereunder and other accounting principles generally accepted in India, has not disclosed the information required to be disclosed in terms of the Listing Regulations, including the manner in which it is to be disclosed, or that it contains any material misstatement, or that it has not been prepared in accordance with the relevant prudential norms issued by the RBI in respect of income recognition, asset classification, provisioning, to the extent applicable to the NBFC, and other related matters.

For M M Nissim & Co LLP

Chartered Accountants

Firm Registration No: 107122W/W100672

Sanjay Khemani

Partner

Membership No. 044577

UDIN: 22044577BCAWVX8299

Mumbai

04th November, 2022



Regd.Office: 502, Tower-A, Peninsula Business Park, Senapati Bapat Marg, Lower Parel, Mumbai - 400013 e-mail:investor.relation@capriglobal.in, Website: www.capriglobal.in, Tel No. - +91 22 40888100 Fax No. - +91 22 40888170

(₹ in Millions)

	Statement of Unaudited Sta		Quarter ended		Half Year E	nded	For the Year Ended
Sr. No	Particulars	30.09.2022	30.06.2022	30.09.2021	30.09.2022	30.09.2021	31.03.2022
31.140	T di ciculai 3	(Unaudited)	(Unaudited)	(Unaudited)	(Unaudited)	(Unaudited)	(Audited)
1	Income	(Oncuance)	(5.11.5.1.7.1.1.1.1.1.1.1.1.1.1.1.1.1.1.1	,,,,,,,,,,,,,,,,,,,,,,,,,,,,,,,,,,,,,,,			(risalica)
_	Revenue from Operations						
1)	Interest Income on financial instrument recognised at amortised cost	2,117.79	1,777.96	1,542.94	3,895.75	3,022.56	6,471.07
	Dividend Income			-		18:	1.23
iii)	Fees and Commission income	369.15	215.37	5.56	584.52	6.95	489.35
iv)	Net Gain on Derecognition of Financial Instrument	59.65	125.45		185.10		170.01
v)	Net gain on fair value changes	54.92		38.58	54.37	89.34	194.12
(vi)	Sale of Service	20.01	2.42	30.18	22.43	44.10	137.06
(vii)	Other Operating Income	69.29	50.53	140.57	119.82	171.37	171.89
1)	Total Revenue from Operations	2,690.81	2,171.73	1,757.83	4,861.99	3,334.32	7,634.73
11)	Other Income	19.13	8.07	3.05	27.20	6.86	20.44
III)	Total Income (I+II)	2,709.94	2,179.80	1,760.88	4,889.19	3,341.18	7,655.17
2	Expenses						
	Finance Cost	893.03	721.21	571.33	1,614.24	1,130.85	2,354.85
	Fees and commission Expense	67.92	26.40	52.96	94.32	66.44	190-79
10000	Net loss on fair value changes	07.52	0.55	-	3 1102	2	130.73
-	Impairment on financial instruments	(1.67)	189.50	64.63	187.83	195.49	796.89
	W. Shanes and D. Bornes and	821.53	595.18	371.14	1,416.71	650.24	1,514.48
	Employee benefit expense						CLUB - TOOL WE
vi)	Depreciation, amortisation and impairment	57,65	25.66	7.43	83.31	24.14	73.14
vii)	Other Expenses	258.06	154.82	127.05	412.88	201.18	555.77
IV)	Total expenses (IV)	2,096.52	1,713.32	1,194.54	3,809.29	2,268.34	5,485.92
V)	Profit/(loss) before tax for the period/year (IV-III)	613.42	466.48	566.34	1,079.90	1,072.84	2,169.25
VI)	Tax expenses						
	Current tax	181.95	129.99	145.93	311.94	290.82	624.71
		(27.32)	(9.35)	0.08	(36.67)	(17.00)	(80.10
	Deferred tax (credit)/charge	50.49	(0.09)	5.80	50.40	5.80	5.80
	Tax Pertaining to earlier years						
-	Profit/(loss) for the period/year (V-VI)	408.30	345.93	414.53	754.23	793.22	1,618.84
VIII)	Other comprehensive Income						
	(A) Items that will not be reclassified to profit or loss  Remeasurement of defined benefit liability (asset)	(3.52)		(2.18)	(3.52)	(2.18)	0.01
	Income Tax relating to items that will not be reclassified to profit	0.89	-	0.55	0.89	0.55	0.01
	or loss	0.69	-	0.33	0.65	0.33	
	Net other comprehensive income not to be reclassified subsequently to profit or loss	(2.63)	*	(1.63)	(2.63)	(1.63)	0.01
	(B) Items that will be reclassified to profit or loss						
	Fair Value Gain on time value of forward element of forward contract in hedging relationship	116.18	(25.79)	0.04	90.39	(6.66)	(4.30)
	Income Tax relating to items that will be reclassified to profit or	(29.24)	6.49	(0.01)	(22.75)	1.68	1.08
	loss Net other comprehensive income to be reclassified	86.94	(19.30)	0.03	67.64	(4.98)	(3.22)
	subsequently to profit or loss	***	(10.00)	44 881			
	Other Comprehensive Income	84.31	(19.30)	(1.60)	65.01	(6.61)	(3.21)
	Total comprehensive income for the period/year (VII+VIII) Paid up Equity Share Capital (Face value ₹ 2/- each)	492.61	326.63	412.93	819.24	786.61	1,615.63
-	Other Equity Share Capital (Face Value < 2/- each)	351.49	351.49	350.71	351.49	350.71	351.31
-	Earnings per equity share						17,543.22
_	Earnings per equity share (not annualised for quarters)						
	Basic (₹)	2.32	1.97	2.36	4.29	4.52	9.23
	Diluted (₹)	2.30	1.95	2.34	4.24	4.46	9.13
	Sudded (3)	2.30	1.95	2.34	4.24	4.46	




Regd.Office: 502, Tower-A, Peninsula Business Park, Senapati Bapat Marg, Lower Parel, Mumbai - 400013 e-mail:investor.relation@capriglobal.in, Website: www.capriglobal.in, Tel No. - +91 22 40888100 Fax No. - +91 22 40888170

1) Unaudited Standalone Statement of Assets and Liabilities as at September 30, 2022

(₹ in Millions)

Particulars	As at September 30, 2022	As at March 31, 2022	
ASSETS			
Financial assets			
Cash and Cash equivalents	2,657.48	910.86	
Bank Balances other than cash and cash equivalents	18.93	16.12	
Derivative financial instruments	216.41		
Receivables	174.20	81.64	
Loans	52,613.11	45,770.88	
Investments	5,470.82	6,441.71	
Other Financial Assets	403.70	217.01	
Total Financial Assets	61,554.65	53,438.22	
Non-Financial assets			
Current Tax Assets (Net)	94.93	90.94	
Deferred Tax assets (Net)	329.84	293.17	
Property, Plant and Equipment	1,160.68	253.42	
Capital work-in-progress	14.78		
Intangible Assets Under Development	0.92	12.39	
Other Intangible Assets	54.78	20.33	
Other Non-Financial assets	735.76	331.59	
Total Non-Financial Assets	2,391.69	1,001.84	
TOTAL ACCETS	62.046.24	F4 440 06	
TOTAL ASSETS	63,946.34	54,440.06	
EQUITY AND LIABILITIES			
LIABILITIES			
Financial Liabilities			
Derivative financial instruments		8.63	
Payables			
(A) Trade Payables			
(i) total outstanding dues of micro enterprises and small enterprises	0.36	0.99	
<ul><li>(ii) total outstanding dues of creditors other than micro enterprises and small enterprises</li></ul>	426.88	271.21	
(B) Other Payables			
(i) total outstanding dues of micro enterprises and small enterprises			
(ii) total outstanding dues of frield enterprises and small enterprises and	63.36	62.04	
small enterprises			
Debt Securities	4,165.40	4,330.90	
Borrowings (Other than Debt Securities)	38,416.02	29,174.62	
Other Financial Liabilities	1,874.91	2,460.43	
Total Financial Liabilities	44,946.93	36,308.82	
Non-Financial Liabilities			
Current Tax liabilities (Net)	62.93	24.85	
Provisions	182.23	135.53	
Other Non-Financial liabilities	47.15		
Total Non-Financial liabilities	292.31	76.33 <b>236.71</b>	
,			
Total Liabilities	45,239.24	36,545.53	
QUITY			
equity Share Capital	351.49	351.31	
Other Equity	18,355.61	17,543.22	
otal Equity	18,707.10	17,894.53	
OTAL EQUITY AND LIABILITIES	63,946.34	54,440.06	
	03,340.34	34,440.00	



(CIN: L65921MH1994PLC173469)



Regd.Office: 502, Tower-A, Peninsula Business Park, Senapati Bapat Marg, Lower Parel, Mumbai - 400013 e-mail:investor.relation@capriglobal.in, Website: www.capriglobal.in, Tel No. - +91 22 40888100 Fax No. - +91 22 40888170

2) Unaudited Standalone Cash Flow Statement for the half the year ended September 30, 2022

		(₹ in Million
Particulars	Half Year Ended	Half Year Ended
	September 30, 2022	September 30, 202
Cash Flow From Operating activities	4 070 00	4 070 0
Profit before tax from continuing operations	1,079.90	1,072.8
Adjustments for:		
Depreciation & amortisation	83.31	24.1
Impairment on financial instruments	187.83	195.4
Net Gain on Fair Valuation of Financial Instruments	(54.37)	(89.3
Net Gain on Derecognition of Financial Instruments	(185.10)	
Loss/(Gain) on sale of Fixed Assets	(5.69)	(0.6
Share Based Payments to employees	62.65	15.2
Fair Value value of Derivative	90.39	(6.6
Interest on Lease liability	27.04	10.1
Interest income	(3,895.75)	(3,022.5
Finance cost	1,614.24	1,130.8
Interest received	3,856.65	2,990.4
Interest Paid	(2,457.47)	(1,257.7
Operating Profit before working capital changes	403.63	1,062.2
Westing a sixt shows		
Working capital changes Loans	(6,957.75)	(2,447.1
Trade receivables & Other Financial Assets	(99.51)	(5.7
Other Non-financial Assets	(404.17)	(62.2
Trade payables	156.36	58.0
Other financial liability	(468.23)	(291.7
Other Non-financial liability	(29.17)	15.9
Provision	32.60	9.5
Cash flows (used in)/ generated from operating activities	(7,366.24)	(1,661.0
Income tax paid	(350.10)	(285.4
Net cash flows (used in)/ generated from operating activities	(7,716.34)	(1,946.4
Cash Flow From Investing activities		
Increase/(decrease) in Fixed deposits not considered as cash and cash equivalent	(3.00)	(762.6
Purchase of fixed and intangible assets	(249.27)	(33.7
Intangible Assets Under Development	(3.31)	0.2
Proceeds from sale of property and equipment	8.14	0.8
Sale/(Purchase) of investment in Mutual Funds (net)	852.92	(1,161.5
Proceeds from Sale of investment	221.95	3,012.6
Purchase of investment	(50.00)	(271.3
Net cash flows (used in)/ generated from investing activities	777.43	784.4
Cash Flow From Financing activities		
Debt securities Redeemed	(165.50)	(166.6
Proceed from Borrowings other than debt securities	12,550.73	3,500.0
Repayment of Borrowings other than debt securities Repaid	(3,446.04)	(3,478.7)
Other short term loan (net)	(88.31)	
Payments for the principal portion of the lease liability	(52.27)	(5.8
Payments for the interest portion of the lease liability	(27.04)	(10.1
Dividends paid	(86.43)	(70.1
ssue of Equity Share	0.18	4.8
let cash flows (used in)/ generated from financing activities	8,685.32	(226.6
let increase in each and each aquivalents	1746 44	/4 3B0 7
let increase in cash and cash equivalents ash and cash equivalents at the beginning of the Year	1,746.41 911.07	(1,388.7 1,537.9
ash and cash equivalents at the end of the Year	2,657.48	1,337.9.
components of cash and cash equivalents cash on hand	112.22	10.33
	112.22	10.3
alances with banks	1 100 05	120.00
In current accounts Cheques on hand	1,189.05	138.82
	5.93	
Current maturities of fixed deposits with Original Maturity of Less than 3 Months	1,350.28	440.44
otal cash and cash equivalents	2,657.48	149.19

The above cashflow statement has been prepared under indirect method as set out in IND AS 7 on statement of cashflow specified under section 133 of Companies Act ,2013





Regd.Office: 502, Tower-A, Peninsula Business Park, Senapati Bapat Marg, Lower Parel, Mumbai - 400013
e-mail:investor.relation@capriglobal.in, Website: www.capriglobal.in, Tel No. - +91 22 40888100 Fax No. - +91 22 40888170

Notes to Statement of Unaudited Standalone Financial Results for the Quarter and Half Year ended September 30, 2022

- 1) The Standalone Financial Results (the 'Statement' or 'Results') together with the results for the comparative reporting periods have been prepared in accordance with recognition and measurement principles laid down in Indian Accounting Standard 34 Interim Financial Reporting as prescribed under Section 133 of the Companies Act, 2013 ('the Act') read with Companies (Indian Accounting Standards) Rules, 2015 as amended from time to time and the other accounting principles generally accepted in India and in compliance with Regulation 33 and 52 of Securities and Exchange Board of India ('SEBI') (Listing Obligations and Disclosure Requirements) Regulations, 2015, as amended (the 'Listing Regulations').
- 2) The Company has applied its significant accounting policies in the preparation of this Statement consistent with those followed in the annual financial statements for the year ended March 31, 2022. Any application of guidance / clarification / directions issued by RBI or other regulations are implemented prospectively when they become applicable.
- 3) The Statement has been reviewed by the Audit Committee and approved by the Board of Directors at their respective meetings held on November 4, 2022. The Results for the quarter and half year ended September 30, 2022, have been reviewed by the statutory auditors, viz. M M Nissim & Co LLP, Chartered Accountants.
- 4) The Company is engaged primarily in the business of financing activity and accordingly there are no separate reportable segment as per Ind AS 108 dealing with Operating Segment.
- 5) Disclosures pursuant to RBI Notification RBI/DOR/2021-22/86 DOR.STR.REC.51/21.04.048/2021-22 dated September 24, 2021
  a) Details of transfer through assignment in respect of loans not in default during the quarter ended September 30, 2022

Particulars	Quarter ended September 30, 2022
Amount of Loan accounts assigned (₹ in millions)	460.93
Retention of Beneficial Economic Interest (in %)	20% to 30%
Weighted Average Maturity (in Years)	12.30
Weighted Average Holding Period (in Years)	0,37
Coverage of tangible security Coverage (in 94)	2129/

The above transaction is pursuant to Co-Lending option II (Direct Assignment) pursuant to RBI notification RBI/2020-21/63/FIDD.CO.Plan.BC.No.8/04.09.01/2020-21 dated September 04, 2020

- b) The Company has not acquired any loan not in default during the quarter ended September 30, 2022
- c) The Company has not transferred or acquired any stressed loan during the quarter ended September 30, 2022
- d) The Company does not hold any Security Receipts as on September 30, 2022
- 6) On November 12, 2021, Reserve Bank of India issued circular clarifying certain aspects of Income Recognition, Asset Classification and Provisioning (IRACP) norms. Vide Circular No. DOR.STR.REC.85/21.04.048/2021-22 dated February 15, 2022, the Reserve Bank of India had granted time till September 30, 2022 to implement the revised IRACP norms. The Company has accordingly implemented the revised IRACP norms with effect from September 30, 2022. The Company continues to hold loan loss provisions as per existing Expected Credit Loss (ECL) policy and maintains adequate ECL provision as per Ind AS 109, which are higher than the minimum provision stipulated in the IRACP norms.
- 7) Code of Wages 2019 and Code of Social Security 2020 contemplates changes in Wages and Social Security provisions as is presently applicable to the company. While the draft rules have been published for public comment, these have not yet been finalised. Further the date of implementation of these codes have not yet been notified. In the absence of definitive definition of wages and other applicable provisions, the company is not able to make reliable and reasonable estimate of financial impact, if any, these codes may have on the Company. Accordingly, the Company shall evaluate the impact, if any, once it is feasible to make reliable and reasonable estimate.
- 8) The compliance related to disclosure of certain ratios and other financial information as required under regulation 52(4) of the listing regulation is made in Annexure 1.
- 9) The extent to which any new wave of COVID-19 pandemic will impact the Company's results will depend on ongoing as well as future developments, including, among other things, any new information concerning the severity of the COVID-19 pandemic, and any action to contain its spread or mitigate its impact whether government-mandated or elected by us. Based on the present assessment, while the Company do not expect any further material adverse impact on the operations of the company, though the company continues to hold management overlay of \$355.36 millions to take care of any adverse impact of loans to borrowers impacted on account of COVID-19 and which were subjected to restructuring under the then prevailing guidelines.
- 10) During the quarter ended September 30, 2022 the company has allotted Nil equity shares (Quarter Ended September 30, 2021 70,000) in respect of stock option exercised aggregating to ₹ Nil (Quarter Ended September 30, 2021 ₹ 0.14 millions) and securities premium increased by ₹ Nil (Quarter Ended September 30, 2021 ₹ 0.14 millions) and securities premium increased by ₹ Nil (Quarter Ended September 30, 2021 ₹ 0.25 millions).
- 11) Figures for the previous period/year have been regrouped wherever necessary to conform to current period presentation.

On behalf of the Board of Directors For Capri Global Capital Limited

Place: Mumbai Date: November 4, 2022 (Rajesh Sharma) Managing Director DIN 00020037



Ratio

## CAPRI GLOBAL CAPITAL LIMITED CIN - L65921MH1994PLC173469

Regd.Office: 502, Tower-A, Peninsula Business Park, Senapati Bapat Marg, Lower Parel, Mumbai - 400013, Maharashtra, India e-mail:investor.relation@capriglobal.in, Website: www.capriglobal.in, Tel No. - +91 22 40888100 Fax No. - +91 22 40888170

#### Appendix 1

Disclosures pursuant to 52(4) and 54(2) of the SEBI (Listing Obligations & Disclosure Requirements) Regulations, 2015 as on September 30, 2022 for the Non-Convertible Debentures (NCDs) issued on Private Placement Basis

	Particulars	Ratio
(a)	Debt-Equity Ratio <sup>1</sup>	2.28
(b)	Debenture Redemption Reserve <sup>2</sup>	Not Applicable
	Pursuant to Rule 18(7) (b) (iii) of The Companies (Share Capital and Debenture ) Rules 2014 no debenture redemption reserve is required to be created in cases of privately placed debentures issued by NBFC registered with the RBI under Section 45-IA of the RBI (Amendment) Act, 1997.	
(c)	Net Worth (₹ in Million) <sup>3</sup>	18,377-26
(d)	Net Profit after Tax (₹ in Million)	754,23
(e)	Earnings per Share (₹): Basic Diluted	4.29 4.24
(f)	Current Ratio <sup>2</sup>	Not Applicable
(g)	Long term debt to working capital <sup>2</sup>	Not Applicable
(h)	Bad debts to Account receivable ratio <sup>2</sup>	Not Applicable
(i)	Current liability ratio <sup>2</sup>	Not Applicable
(j)	Total debts to total assets <sup>4</sup>	0.67
(k)	Debtors turnover <sup>2</sup>	Not Applicable
(I)	Inventory turnover <sup>2</sup>	Not Applicable
(m)	Operating margin (%) <sup>2</sup>	Not Applicable
(n)	Net profit margin (%) <sup>5</sup>	15.43%
(o) (p)	Sector specific equivalent ratios, as applicable CAR GNPA NNPA <sup>6</sup> Liquidity Coverage Ratio  Extent and nature of security created and maintained with respect to Secured Listed Non-Convertible Debentures:	25.65% 2.66% 1.91% 214.27%

### Note:

1 Debt-Equity Ratio = (Debt Securites + Borrowings (other than debt securities) + Derivative financial instruments)/Net Worth

in Chennai). The security cover is 1.94 times of the aggregate face value of Debentures issued.

The NCDs issued by the Company are secured by first pari-passu charge on book debts and immovable property (Located

- 2 The company is registered under the Reserve Bank of India Act,1934 as Non-Banking Financial Company, hence these ratios are generally not applicable
- 3 Networth is calculated as defined in section 2 (57) of Companies Act 2013
- 4 Total Debts to Total assets = (Debt securities + Borrowings (other than debt securities) + Derivative financial instruments)/Total Assets
- 5 Net Profit margin = Net Profit after tax/total income
- 6 NNPA Net NPAs to Net Advances (%) (Net of Provision on NPA)





Regd. Office: Barodawala Mansion,

81, Dr. Annie Besant Road,

B-Wing, 3rd Floor,

Worli, Mumbai - 400 018.

: +91 22 2496 9900 Fax +91 22 2496 9995 LLPIN : AAT - 7548

Website : www.mmnissim.com

Limited Review Report on unaudited consolidated financial results of Capri Global Capital Limited for the quarter and half year ended 30th September, 2022 under Regulation 33 and Regulation 52 of the Securities and Exchange Board of India (Listing Obligations and Disclosure Requirements) Regulations, 2015

To the Board of Directors of Capri Global Capital Limited

- We have reviewed the accompanying Statement of unaudited consolidated financial 1 results of Capri Global Capital Limited ('the Parent' or 'the Company') and its subsidiary (the Parent and its subsidiary together referred to as 'the Group'), for the quarter and half year ended 30th September, 2022 ('the Statement') attached herewith, being submitted by the Parent pursuant to the requirements of Regulation 33 and Regulation 52 ('SEBI') (Listing Obligations and Disclosure Requirements) Regulations, 2015 as amended (the 'Listing Regulations').
- The Parent's management is responsible for preparation of the Statement in accordance with the recognition and measurement principles laid down in Indian Accounting Standard 34 "Interim Financial Reporting" ('Ind AS 34'), prescribed under Section 133 of the Companies Act, 2013, as amended read with relevant rules issued thereunder and other accounting principles generally accepted in India and in compliance with Regulation 33 and Regulation 52 of the Listing Regulations. The Statement has been approved by the Parent's Board of Directors. Our responsibility is to express a conclusion on the Statement based on our review.
- We conducted our review of the Statement in accordance with the Standard on Review Engagements (SRE) 2410 "Review of Interim Financial Information Performed by the Independent Auditor of the Entity", issued by the Institute of Chartered Accountants of India. This standard requires that we plan and perform the review to obtain moderate assurance as to whether the Statement is free of material misstatement. A review of interim financial information consists of making inquiries, primarily of persons responsible for financial and accounting matters, and applying analytical and other review procedures. A review is substantially less in scope than an audit conducted in accordance with Standards on Auditing and consequently does not enable us to obtain assurance that we would become aware of all significant matters that might be identified in an audit. Accordingly, we do not express an audit opinion.

We also performed procedures in accordance with the circular No. CIR/CED/CMD/44/ 2019 dated March 29, 2019 issued by the SEBI under Regulation 33 (8) of the Listing Regulations, to the extent applicable.



4 The Statement includes the results of the following entities:

Name of the entity	Relationship
Capri Global Capital Limited	Holding Company
Capri Global Housing Finance Limited	Subsidiary

- Based on our review conducted and procedures performed as stated in paragraph 3 above and based on the consideration of the review reports of the other auditor referred to in paragraph 6 below, nothing has come to our attention that causes us to believe that the accompanying Statement, prepared in accordance with the recognition and measurement principles laid down in the Ind AS 34 prescribed under Section 133 of the Companies Act, 2013, as amended read with relevant rules issued thereunder and other accounting principles generally accepted in India, has not disclosed the information required to be disclosed in terms of the Listing Regulations, including the manner in which it is to be disclosed, or that it contains any material misstatement.
- We did not review the interim financial information of a subsidiary included in the Statement, whose interim financial information reflect total revenues (before consolidation adjustments) of Rs. 777.28 millions and Rs. 1,412.66 million, total net profit after tax (before consolidation adjustments) of Rs. 154.24 millions and Rs. 269.16 million and total comprehensive income (before consolidation adjustments) of Rs. 273.03 million and Rs. 376.72 million for the quarter and half year ended 30th September, 2022 respectively, and net cash outflow of Rs. 891.28 millions for the half year ended 30th September, 2022, as considered in the Statement. These interim financial information has been reviewed by other auditor whose report has been furnished to us by the management and our conclusion on the Statement, in so far as it relates to the amounts and disclosures included in respect of a subsidiary, is based solely on the reports of the other auditor and the procedures performed by us as stated in paragraph 3 above.

For M M Nissim & Co LLP

Chartered Accountants

Firm Registration No: 107122W/W100672

Sanjay Khemani

Partner

Membership No. 044577

UDIN: 22044577BCBATW4876

Mumbai

04th November, 2022



Regd.Office: 502, Tower-A, Peninsula Business Park, Senapati Bapat Marg, Lower Parel, Mumbai - 400013
e-mail:investor.relation@capriglobal.in, Website: www.capriglobal.in, Tel No. - +91 22 40888100 Fax No. - +91 22 40888170


			Quarter ended		Half Year	Ended	For the Year Ended
Sr. No	Particulars	30.09.2022 30.06.2022 30.09.2021		30.09.2022 30.09.2021		31.03.2022	
	7 4 3 3 3 3 3 3	(Unaudited)	(Unaudited)	(Unaudited)	(Unaudited)	(Unaudited)	(Audited)
1	Income						V. 12.11.0.7
-	Revenue from Operations						
13	Interest Income on financial instrument recognised at	2,786.66	2,360.75	1,979.86	5,147.41	3,854.91	8,395.7
1)	amortised cost						
II)	Dividend Income				2.1		1,2
iii)	Fees and Commission Income	382.41	220.78	9.73	603.19	11.91	506.7
iv)	Net Gain on Derecognition of Financial Instrument	59.65	125.45		185.10		170.0
v)	Net gain on fair value changes	90.05	11.89	44.53	101.94	112.12	236.1
vi)	Sale of Service	47.49	6.02	46.76	53.51	87.95	250.6
vii)	Other Operating Income	89.63	65.05	141.05	154.68	193.35	242.5
1)	Total Revenue from Operations	3,455.89	2,789.94	2,221.93	6,245.83	4,260.24	9,803.1
(1)	Other Income	8.26	6.30	28.31	14.56	2.07	14.4
III)	Total Income (I+II)	3,464.15	2,796.24	2,250.24	6,260.39	4,262.31	9,817.5
2	Expenses				+		
1)	Finance Cost	1,258,18	1,021.30	799.40	2,279.48	1,570.76	3,308.4
ii)	Fees and commission Expense	67.92	26.40	52.96	94.32	66.44	190.7
iii)	Impairment on financial instruments	40.06	245.62	106.76	285.68	289.13	1,056.3
iv)	Employee benefit expense	919.66	680.18	423.66	1,599.84	746.70	1,746.0
v)	Depreciation, amortisation and impairment	68.17	33,47	8.05	101,64	27,86	98.7
vi)	Other Expenses	304.02	179.34	155.16	483.36	250.92	690.8
IV)	Total expenses (IV)	2,658.01	2,186.31	1,545.99	4,844.32	2,951.81	7,091.3
V)	Profit/(loss) before tax for the period/year (III-IV)	806.14	609.93	704.25	1,416.07	1,310.50	2,726.2
VI)	Tax expenses						
(a)	Current tax	249.44	159.96	180.80	409.40	359.56	779.5
(b)	Deferred tax (credit)/charge	(56.38)	(10.76)	(6.87)	(67.14)	(38.68)	(109,5
(c)	Tax Pertaining to earlier years	50.49	(0.09)	5.80	50.40	5.80	5.8
VII)	Profit/(loss) for the period/year (V-VI)	562.59	460.82	524.52	1,023.41	983.82	2,050.4
VIII)	Other comprehensive Income						
	(A) Items that will not be reclassified to profit or loss						
	Remeasurement of defined benefit plans	(4.81)	5	(3.42)	(4.81)	(3.42)	(0.4
1	Income Tax relating to items that will not be reclassified to profit or loss	1.21	.T.	0.86	1.21	0.86	0.1
	Net other comprehensive income that will not be reclassified subsequently to profit or loss	(3.60)	•	(2.56)	(3.60)	(2.56)	(0.3
	(B) Items that may be reclassified to profit or loss						
	Fair Value Gain on time value of forward element of forward contract in hedging relationship	276.24	(40.80)	(0.63)	235.44	(8.46)	(6.10
	Income tax relating to items that may be reclassified to profit or loss	(69.53)	10.27	0.16	(59.26)	2.13	1.5
	Net other comprehensive Income that may be reclassified subsequently to profit or loss	206.71	(30.53)	(0.47)	176.18	(6.33)	(4.5
	Other Comprehensive Income	203.11	(30.53)	(3.03)	172.58	(8.89)	(4.92
$\overline{}$	Total comprehensive income for the period/year (VII+VIII)	765.70	430.29	521.49	1,195.99	974.93	2,045.49
	Paid up Equity Share Capital (Face Value ₹2/- each)	351.49	351.49	350.71	351.49	350.71	351.3
_	Other Equity						18,873.4
_	Earnings per equity share (not annualised for quarter)						
	Basic (₹)	3.20	2.62	2.99	5.82	5.61	11.69
	Diluted (₹)	3.16	2.59	2.97	5.76	5.56	11.5



Regd.Office: 502, Tower-A, Peninsula Business Park, Senapati Bapat Marg, Lower Parel, Mumbai - 400013 e-mail:investor.relation@capriglobal.in, Website: www.capriglobal.in, Tel No. - +91 22 40888100 Fax No. - +91 22 40888170

### 1) Unaudited Consolidated Statement of Assets and Liabilities as at September 30, 2022

		(₹ in Million:
Particulars	As at September 30, 2022	As at March 31, 202
ASSETS		
Financial assets		
Cash and Cash equivalents	4,080.40	3,225.06
Bank Balances other than cash and cash equivalents	314.33	306.15
Derivative Financial Instruments	416.42	
Receivables	176.85	93.26
Loans	72,644.57	62,708.03
Investments	4,204.17	3,774.84
Other Financial Assets	416.93	210.52
Total Financial Assets	82,253.67	70,317.86
Non-Financial assets		
Current Tax Assets (Net)	104.79	100.38
Deferred Tax assets (Net)	433.96	366.83
Property, Plant and Equipment	1,318.49	318.02
Capital work-in-progress	14.78	310.02
Intagible Assets under development	24.74	23.20
Other Intangible assets	69.02	25.66
Other Non-Financial assets	770.57	
		375.74
Total Non-Financial Assets	2,736.35	1,209.83
TOTAL ASSETS	84,990.02	71,527.69
EQUITY AND LIABILITIES		
LIABILITIES		
Financial Liabilities		
Derivative financial instruments	. <del></del>	12.42
Payables		22.12
Trade Payables		
(i) total outstanding dues of micro enterprises and small enterprises	0.56	1.75
(ii) total outstanding dues of creditors other than micro enterprises and small	499.23	333.10
enterprises		
Other Payables		
(i) total outstanding dues of micro enterprises and small enterprises		
(ii) total outstanding dues of creditors other than micro enterprises and small enterprises	76.06	78.25
Debt Securities	4.165.40	4,330.90
Borrowings (Other than Debt Securities)	57,138.91	43,752.97
Other Financial Liabilities	2,319.58	3,508.81
Total Financial Liabilities	64,199.74	52,018.20
Non-Financial Liabilities		
Current Tax liabilities (Net)	114.24	27.89
Provisions	212.98	166.19
Other Non-Financial liabilities	49.09	90.70
Total Non-Financial Liabilities	376.31	284.78
Total Liabilities	64,576.05	52,302.98
COULTY		
EQUITY Equity Share Capital	351.49	351.31
Other Equity	20,062.48	18,873.40
Total Equity	20,413.97	19,224.71
TOTAL FOLITY AND LIABILITIES	84.000.00	74 F27 C0
OTAL EQUITY AND LIABILITIES	84,990.02	71,527.6






Regd.Office: 502, Tower-A, Peninsula Business Park, Senapati Bapat Marg, Lower Parel, Mumbai - 400013 e-mail:investor.relation@capriglobal.in, Website: www.capriglobal.in, Tel No. - +91 22 40888100 Fax No. - +91 22 40888170

### 2) Unaudited Consolidated Cash Flow Statement for the period ended September 30, 2022

(₹ in Millions)

		(₹ in Millions
	Period Ended	Period Ended
Particulars	September 30, 2022	September 30, 2021
Cash Flow From Operating activities		
Profit before tax from continuing operations	1,416.07	1,310.50
Adjustments for:		
Depreciation & amortisation	101.64	27.86
Impairment on financial instruments	285.68	289.13
Net gain on fair valuation of financial instruments	(101.94)	(112.12
Net Gain on Derecognition of Financial Instruments	(185.10)	48.1
Loss/(Gain) on sale of Fixed Assets	(5.69)	(0.67
Gain on sale of Investment Property	(6.30)	
Share Based Payments to employees	73.62	15.38
Fair Value value of Derivative	90.39	(6.66
Interest on Leased Assets	31.62	10.54
Interest income	(5,147.41)	(3,854.91
Finance cost	2,279.48	1,570.7€
	2,2731,10	2,0,0,0
Interest received	5,080.19	3,799.34
Interest Paid	(3,077.12)	(1,686.29
Operating Profit before working capital changes	835.13	
Specaring Front Delote working capital changes	833.13	1,362.86
Working capital changes		
Loans	(10,126.17)	(4,072.35
Trade receivables and contract asset	(95.20)	(3.86
Other Non-financial Assets	(399.29)	(74.84
Trade payables and contract liability	151.77	47.85
Other financial liability	(1,179.38)	(281.65
Other Non-financial liability	(29.17)	17.46
Provision	34.22	9.84
Cash flows (used in)/ generated from operating activities	(10,808.09)	(2,994.69
Income tax paid	(435.92)	(390.49
Net cash flows (used in)/ generated from operating activities	(11,244.01)	(3,385.18
Cash Flow From Investing activities		
Increase in Fixed deposits not considered as cash and cash equivalent	(6.50)	(606.03
Purchase of fixed and intangible assets	(285.25)	(40.68
Intangible Assets Under Development	(3.31)	0.22
Proceeds from sale of property and equipment	8.14	2.34
Sale/(Purchase) of investment in Mutual Funds (net)	852.92	(1,161.58
Proceeds from Sale of investment	339.73	5,358.29
Purchase of investment	(1,567.99)	(1,713.16
Proceeds from sale of Investment Properties	10.76	*
Net cash flows (used in)/ generated from investing activities	(651.50)	1,839.40
Cash Flow From Financing activities		
Debt securities Redeemed	(165.50)	(166.67
Proceed from Borrowings other than debt securities	18,050.71	5,390.00
Repayment of Borrowings other than debt securities Repaid	(4,860.25)	(5,084.47
Other short term loan (net)	(88.31)	(3,084.47
Payments for the principal portion of the lease liability		
	(68.14)	(5.46
Payments for the interest portion of the lease liability	(31.62)	(10.54
Dividends paid	(86.43)	(70.14
Issue of Equity Share	0.18	4.89
Net cash flows (used in)/ generated from financing activities	12,750.64	57.61
Net increase in cash and cash equivalents	855.13	(1,488.17
Cash and cash equivalents at the beginning of the Year	3,225.27	1,705.82
Cash and cash equivalents at the end of the Year	4,080.40	217.65
Components of cash and cash equivalents		
Cash on hand	116.64	13.67
Balances with banks		
In current accounts	1,504.67	203.98
Cheques on hand	8.81	
Current maturities of fixed deposits with Original Maturity of Less than 3 Months	2,450.28	*
otal cash and cash equivalents	4,080.40	217.65

The above cashflow statement has been prepared under indirect method as set out in IND AS 7 on statement of cashflow specified under section 133 of Companies Act, 2013



(CIN: L65921MH1994PLC173469)



Regd.Office : 502, Tower-A, Peninsula Business Park, Senapati Bapat Marg, Lower Parel, Mumbai - 400013 e-mail:investor.relation@capriglobal.in, Website : www.capriglobal.in, Tel No. - +91 22 40888100 Fax No. - +91 22 40888170

Notes to Unaudited Statement of Financial Results for the Quarter & Half Year ended September 30, 2022

- 1) The Consolidated Financial Results of Capri Global Capital Limited ('the Parent' or 'the Company') and its subsidiary (the Parent and its subsidiary together referred to as 'the Group'), for the quarter and Half year ended September 30, 2022 (the 'Statement' or 'Results') together with the results for the comparative reporting periods have been prepared in accordance with recognition and measurement principles laid down in Indian Accounting Standard 34 Interim Financial Reporting as prescribed under Section 133 of the Companies Act, 2013 ('the Act') read with Companies (Indian Accounting Standards) Rules, 2015 as amended from time to time and the other accounting principles generally accepted in India and in compliance with Regulation 33 and 52 of Securities and Exchange Board of India ('SEBI') (Listing Obligations and Disclosure Requirements) Regulations, 2015, as amended (the 'Listing Regulations').
- 2) The Group has applied its significant accounting policies in the preparation of this Statement consistent with those followed in the annual financial statements for the year ended March 31, 2022. Any application of circulars / directions issued by RBI or other regulations are implemented prospectively when they become applicable.
- 3) The Statement includes the financial results / financial information of the following entities:

Name of Entity	Relationship
Capri Global Capital Limited	Holding Company
Capri Global Housing Finance Limited	Subsidiary

- 4) The Statement has been reviewed by the Audit Committee and approved by the Board of Directors at their respective meetings held on November 04, 2022. The Results for the quarter and half year ended September 30, 2022, have been reviewed by the statutory auditors, viz. M M Nissim & Co LLP, Chartered Accountants.
- 5) The Group is engaged primarily in the business of financing activity and accordingly there are no separate reportable segment as per Ind AS 108 dealing with Operating Segment.
- 6) Disclosures pursuant to RBI Notification RBI/DOR/2021-22/86 DOR.STR.REC.51/21.04.048/2021-22 dated September 24, 2021

a) Details of transfer through assignment in respect of loans not in default during the quarter ended September 30, 2022

Particulars	Quarter ended September 30, 2022
Amount of Loan accounts assigned (₹ in millions)	460.93
Retention of Beneficial Economic Interest (in %)	20% to 30%
Weighted Average Maturity (in Years)	12.30
Weighted Average Holding Period (in Years)	0.37
Coverage of tangible security Coverage (in %)	212%

The above transaction is pursuant to Co-Lending option || (Direct Assignment) pursuant to RBI notification RBI/2020-21/63/FIDD.CO.Plan.BC.No.8/04.09.01/2020-21 dated September 04, 2020

- b) The Group has not acquired any loan not in default during the quarter ended September 30, 2022
- c) The Group has not transferred or acquired any stressed loan during the quarter ended September 30, 2022
- d) The Group does not hold any Security Receipts as on September 30, 2022

7) Disclosure pursuant to RBI Notification -RBI/2021-22/31/DOR.STR.REC.11/21.04.048/2021-22 dated May 05, 2021

	Format for disclosures to l	e made half yearly ended	September 30, 2022		
Type of borrower	Exposure to accounts classified as 5tandard consequent to implementation of resolution plan – Position as at the end of the previous half-year (A)	Of (A), aggregate debt that slipped into NPA during the half-year	Of (A) amount written off during the half-year	Of (A) amount paid by the borrowers during the half-year	Exposure to accounts classified as Standard consequent to implementation of resolution plan – Position as at the end of this half-year
Personal Loans	132.26		6.89	2.73	122,64
Corporate persons*					
Of which MSMEs					
Others	- 1				
Total	132.26		6.89	2.73	122.64

- As defined in Section 3(7) of the Insolvency and Bankruptcy Code, 2016
- 8) On November 12, 2021, Reserve Bank of India issued circular clarifying certain aspects of Income Recognition, Asset Classification and Provisioning (IRACP) norms. Vide Circular No. DOR.STR.REC.85/21.04.048/2021-22 dated February 15, 2022, the Reserve Bank of India has granted time till September 30, 2022 to implement the revised IRACP norms. The Group has accordingly implemented the revised IRACP norms with effect from September 30, 2022. The Group continues to hold loan loss provisions as per existing Expected Credit Loss (ECL) policy and maintains adequate ECL provision as per Ind AS 109, which are higher than the minimum provision stipulated in the IRACP norms.
- 9) Code of Wages 2019 and Code of Social Security 2020 contemplates changes in Wages and Social Security provisions as is presently applicable to the Group. While the draft rules have been published for public comment, these have not yet been finalised. Further the date of implementation of these codes have not yet been notified. In the absence of definition of wages and other applicable provisions, the Group is not able to make reliable and reasonable estimate of financial impact, if any, these codes may have on the Group. Accordingly, the Group shall evaluate the impact, if any, once it is feasible to make reliable and reasonable estimate.
- 10) The compliance related to disclosure of certain ratios and other financial information as required under regulation 52(4) of the listing regulation is made in Annexure 1.
- 11) The extent to which any new wave of COVID-19 pandemic will impact the Group's results will depend on ongoing as well as future developments, including, among other things, any new information concerning the severity of the COVID-19 pandemic, and any action to contain its spread or mitigate its impact whether government-mandated or elected by us. Based on the present assessment, while the Group do not expect any further material adverse impact on the operations of the Group, though the Group continues to hold management overlay of ₹ 463.05 millions to take care of any adverse impact of loans to borrowers impacted on account of COVID-19 and which were subjected to restructuring under the then prevailing guidelines.
- 12) During the quarter ended September 30, 2022 the company has allotted Nil equity shares (Quarter Ended September 30, 2021 ₹ 0.000) in respect of stock option exercised aggregating to ₹ Nil (Quarter Ended September 30, 2021 ₹ 0.14 millions) and securities premium increased by ₹ Nil (Quarter Ended September 30, 2021 ₹ 0.14 millions) and securities premium increased by ₹ Nil (Quarter Ended September 30, 2021 ₹ 0.25 millions).
- 13) Figures for the previous period/year have been regrouped wherever necessary to conform to current period presentation

On behalf of the Board of Directors For Capri Global Capital Limited

Place: Mumbai Date: November 4, 2022 (Rajesh Sharma) Managing Director DIN 00020037





Regd.Office: 502, Tower-A, Peninsula Business Park, Senapati Bapat Marg, Lower Parel, Mumbai - 400013, Maharashtra, India e-mail:investor.relation@capriglobal.in, Website: www.capriglobal.in, Tel No. - +91 22 40888100 Fax No. - +91 22 40888170

#### Appendix :

Disclosures pursuant to Regulation 52(4) and 54(2) of the SEBI (Listing Obligations & Disclosure Requirements) Regulations, 2015 as on September 30, 2022 for the Non-Convertible Debentures (NCDs) issued on Private Placement Basis

	Particulars	Ratio	
(a)	Debt-Equity Ratio <sup>1</sup>		3.00
(b)	Debenture Redemption Reserve <sup>2</sup>	Not Appl	icable
	Pursuant to Rule 18(7) (b) (iii) of The Companies (Share Capital and Debenture) Rules 2014 no debenture redemption reserve is required to be created in cases of privately placed debentures issued by NBFC registered with the RBI under Section 45-IA of the RBI (Amendment) Act, 1997.		
(c)	Net Worth (₹ in Million) <sup>3</sup>	19,98	30.01
(d)	Net Profit after Tax (₹ in Million)	1,02	3.41
(e)	Earnings per Share (₹): Basic Diluted		3.20 3.16
(f)	Current Ratio <sup>2</sup>	Not Appl	cable
(g)	Long term debt to working capital <sup>2</sup>	Not Appl	cable
(h)	Bad debts to Account receivable ratio <sup>2</sup>	Not Appl	cable
(i)	Current liability ratio <sup>2</sup>	Not Appli	cable
(j)	Total debts to total assets <sup>4</sup>		0.72
(k)	Debtors turnover <sup>2</sup>	Not Appli	cable
(1)	Inventory turnover <sup>2</sup>	Not Appli	cable
(m)	Operating margin (%) <sup>2</sup>	Not Appli	cable
(n)	Net profit margin (%) <sup>5</sup>	1	6.3%
(0)	Sector specific equivalent ratios, as applicable GNPA NNPA <sup>6</sup>		36%
(p)	Extent and nature of security created and maintained with respect to Secured Listed Non-Convertible Debentures:		
	The NCDs issued by the Company are secured by first pari-passu charge on book debts and immovable property (Located in Chennai). The security cover is 1.94 times of the aggregate face value of Debentures issued.		

#### Note

- $1\ \ \text{Debt-Equity Ratio} = (\text{Debt Securites} + \text{Borrowings (other than debt securities)} + \text{Derivative financial instruments)}/\text{Net Worth}$
- 2 The company is registered under the Reserve Bank of India Act,1934 as Non-Banking Financial Company, hence these ratios are generally not applicable
- 3 Networth is calculated as defined in section 2 (57) of Companies Act 2013
- 4 Total Debts to Total assets = (Debt securities + Borrowings (other than debt securities) + Derivative financial instruments)/Total Assets
- 5 Net Profit margin = Net Profit after tax/Total Income
- 6 NNPA Net NPAs to Net Advances (%) (Net of Provision on NPA)

