A MEMBER OF THE LALBHAI GROUP

Corporate Office: Du Parc Trinty, 8th Floor, 17, M.G. Road, Bengaluru - 560 001 Tel: 91-80-4155 0601, Fax: 91-80-41550651 Website: http://www.arvindfashions.com

August 10, 2022

BSE Limited Listing Dept. / Dept. of Corporate Services Phiroze Jeejeebhoy Towers Dalal Street

Mumbai - 400 001

Security Code: 542484 Security ID: ARVINDFASN National Stock Exchange of India Ltd. Listing Dept., Exchange Plaza, 5th Floor Plot No. C/1, G. Block Bandra-Kurla Complex Bandra (E)

Mumbai - 400 051

Symbol : ARVINDFASN

Dear Sir/ Madam,

Sub: Outcome of the Meeting of the Board of Directors of Arvind Fashions Limited ("the Company") held on August 10, 2022.

Ref: Regulation 30 and 33 of Securities and Exchange Board of India (Listing Obligations and Disclosure Requirements) Regulations, 2015 ("SEBI LODR Regulations")

Further to our letters dated August 02, 2022 for intimation of Board Meeting, and in accordance with the provisions of Regulation 30 of the SEBI LODR Regulations, this is to inform you that the Board of Directors of the Company, at its meeting held today (i.e., on August 10, 2022) has, *inter alia*, considered and approved the following business:

1. The unaudited Standalone and Consolidated Financial Results of the Company for the quarter ended on June 30, 2022.

Pursuant to Regulations 30 and 33 of the SEBI (Listing Obligations and Disclosure Requirements) Regulations, 2015 (SEBI LODR Regulations"), we hereby enclose herewith the following:

- 1. Unaudited Standalone and Consolidated Financial Results of the Company for the quarter ended on June 30, 2022, along with Limited Review Reports issued by the Joint Statutory Auditors of the company i.e. M/s. Deloitte Haskins & Sells and M/s Sorab S. Engineers & Co.
- 2. A copy of the press release being issued by the Company in respect of unaudited financial results for the quarter ended on June 30, 2022.
- 3. Investor Presentation for Q1 issued in this regard.

The meeting of the Board of Directors commenced at 02:00 p.m. and concluded at 4:15 P.M.

You are requested to take the above on your record and bring this to the Notice of all concerned.

Thanking you,

For Arvind Fashions Limited

Lipi JhaCompany Secretary

Encl: As above.

INDEPENDENT AUDITOR'S REVIEW REPORT ON REVIEW OF INTERIM STANDALONE FINANCIAL RESULTS

TO THE BOARD OF DIRECTORS OF ARVIND FASHIONS LIMITED

- We have reviewed the accompanying Statement of Standalone Unaudited Financial Results of Arvind Fashions Limited ("the Company"), for the quarter ended June 30, 2022 ("the Statement"), being submitted by the Company pursuant to the requirement of Regulation 33 of the SEBI (Listing Obligations and Disclosure Requirements) Regulations, 2015, as amended.
- 2. This Statement, which is the responsibility of the Company's Management and approved by the Company's Board of Directors, has been prepared in accordance with the recognition and measurement principles laid down in the Indian Accounting Standard 34 "Interim Financial Reporting" ("Ind AS 34"), prescribed under Section 133 of the Companies Act, 2013 read with relevant rules issued thereunder and other accounting principles generally accepted in India. Our responsibility is to express a conclusion on the Statement based on our review.
- 3. We conducted our review of the Statement in accordance with the Standard on Review Engagements (SRE) 2410 'Review of Interim Financial Information Performed by the Independent Auditor of the Entity', issued by the Institute of Chartered Accountants of India (ICAI). A review of interim financial information consists of making inquiries, primarily of the Company's personnel responsible for financial and accounting matters, and applying analytical and other review procedures. A review is substantially less in scope than an audit conducted in accordance with Standards on Auditing specified under section 143(10) of the Companies Act, 2013 and consequently does not enable us to obtain assurance that we would become aware of all significant matters that might be identified in an audit. Accordingly, we do not express an audit opinion.
- 4. Based on our review conducted as stated in paragraph 3 above, nothing has come to our attention that causes us to believe that the accompanying Statement, prepared in accordance with the recognition and measurement principles laid down in the aforesaid Indian Accounting Standard and other accounting principles generally accepted in India, has not disclosed the information required to be disclosed in terms of Regulation 33 of the SEBI (Listing Obligations and Disclosure Requirements) Regulations, 2015, as amended, including the manner in which it is to be disclosed, or that it contains any material misstatement.





5. The comparative financial results of the Company for the quarter ended June 30, 2021 included in this Statement had been reviewed by one of the joint auditor, who had expressed an unmodified opinion thereon as per their report dated August 06, 2021.

FIRM REG. No. 110417W

BENGALURU

ED ACCO

Another joint auditor's conclusion is not modified in respect of these matters.

For SORAB S. ENGINEER & CO.

Chartered Accountants (Firm's Registration No. 110417W)

Chokshi Shreyas B.

Chook Sherr

(Partner)

(Membership No. 100892)

(UDIN:

22100892 AOTF DQ 7791

Place: Bengaluru

Date: August 10, 2022

For **DELOITTE HASKINS & SELLS**

Chartered Accountants

K artheya Kanal

(Firm's Registration No. 117365W)

Kartikeya Raval

(Partner)

(Membership No. 106189)

(UDIN: 22106189A OTCB m 6714

Place: Bengaluru

Date: August 10, 2022



Corporate Office: Du Parc Trinty, 8th Floor, 17, M.G. Road, Bengaluru - 560 001 Tel: 91-80-4155 0601, Fax: 91-80-41550651 Website: http www.arvindfashions.com

Statement of Standalone Unaudited Financial Results for the Quarter Ended June 30, 2022

₹ in Crores except per share data **Quarter Ended** Year ended **Particulars** 31.03.2022 30.06.2021 31.03.2022 30.06.2022 Unaudited (Refer Note 3) Unaudited Audited 1 Income 71.40 (a) Revenue from Operations 115.95 106.91 514.01 (b) Other Income 1.90 2.35 9.44 2.63 **Total Income** 117.85 109.26 74.03 523.45 2 Expenses (a) Purchases of stock-in-trade 94.48 76.59 54.44 254.27 (27.86)(b) Changes in inventories of stock-in-trade (7.55)(19.57)67.52 (c) Employee benefits expense 14.35 9.96 11.27 50.72 (d) Finance costs 2.82 1.89 2.93 12.36 (e) Depreciation and amortisation expense 3.29 5.94 4.87 18.07 (f) Other expenses 29.07 25.99 19.94 111.63 **Total Expenses** 116.15 112.82 73.88 514.57 3 Profit/(Loss) before tax (1-2) 1.70 (3.56)0.15 8.88 Tax Expense (2.10)Current Tax Short provision related to earlier years 1.20 1 20 Deferred Tax Charge/ (Credit) 0.03 0.21 0.01 0.24 Total Tax Expense/(Credit) 0.03 (0.69)0.01 1.44 Profit/(Loss) for the period after tax (3-4) 1.67 (2.87)0.14 7.44 Other Comprehensive Income/ (Loss) (Net of Tax) Items that will not be classified to profit and loss (i) Re-measurement gain/(loss) on defined benefit plans (0.08)(0.58)(0.03)(0.67)(ii) Income Tax related to the item above 0.03 0.21 0.01 0.24 Total other comprehensive income/(loss), net of tax (0.05)(0.37)(0.02)(0.43)Total Comprehensive Income/ (Loss) for the Period (5+6) 1.62 (3.24)0.12 7.01 Paid-up Equity Share Capital (Face Value ₹ 4/- per share) 53.03 52.97 45.35 52.97 Other Equity 2,249.30 Earning Per Share in ₹ (Annualised, except for quarters) 10 0.13 (0.26)0.01 - Basic 0.61 - Diluted 0.13 (0.26)0.01 0.61 (See accompanying notes to the Standalone Financial Results)

Bengaluru August 10, 2022





For Arvind Fashions Limited

Shailesh Chaturvedi Managing Director & CEO DIN:03023079

A MEMBER OF THE LALBHAI GROUP

Corporate Office: Du Parc Trinty, 8th Floor, 17, M.G. Road, Bengaluru - 560 001 Tel: 91-80-4155 0601, Fax: 91-80-41550651 Website: http://www.arvindfashions.com

Notes:

- 1 The above standalone unaudited financial results have been prepared in accordance with Indian Accounting Standards as prescribed under section 133 of the Companies Act 2013 read with Rule 3 of the Companies (Indian Accounting Standards) Rules, 2015 as amended from time to time.
- 2 The above standalone financial results were reviewed and recommended by the Audit Committee and subsequently approved by the Board of Directors at their meeting held on August 10, 2022 in terms of Regulation 33 of the SEBI (Listing Obligations and Disclosure Requirements) Regulation 2015.
- 3 The figure for the quarter ended March 31, 2022 are the balancing figures between the audited figures in respect of full financial year and the unaudited published year to date figures upto the third quarter of the financial year which were subjected to limited review by the statutory auditors.
- 4 The Company is primarily engaged in the business of Branded Apparels (Garments and Accessories) which in the terms of Ind AS 108 on 'Operating Segments', constitutes a single reporting segment.
- 5 ESOP Share Allotment: Pursuant to various Employees Stock Option Schemes, following equity shares of ₹ 4/- each were allotted to the option grantees:

Particulars		Quarter Ended		Year Ended	
Particulars	30.06.2022	31.03.2022	30.06.2021	31.03.2022	
Shares allotted	1,36,000	9,691	-	6,67,702	

For Arvind Fashions Limited

Shailesh Chaturvedi

Managing Director and CEO

DIN:03023079

Bengaluru August 10, 2022





INDEPENDENT AUDITOR'S REVIEW REPORT ON REVIEW OF INTERIM CONSOLIDATED FINANCIAL RESULTS

TO THE BOARD OF DIRECTORS OF Arvind Fashions Limited

- We have reviewed the accompanying Statement of Consolidated Unaudited Financial Results of Arvind Fashions Limited ("the Parent") and its subsidiaries (the Parent and its subsidiaries together referred to as "the Group"), for the quarter ended June 30, 2022 ("the Statement") being submitted by the Parent pursuant to the requirement of Regulation 33 of the SEBI (Listing Obligations and Disclosure Requirements) Regulations, 2015, as amended.
- 2. This Statement, which is the responsibility of the Parent's Management and approved by the Parent's Board of Directors, has been prepared in accordance with the recognition and measurement principles laid down in the Indian Accounting Standard 34 "Interim Financial Reporting" ("Ind AS 34"), prescribed under Section 133 of the Companies Act, 2013 read with relevant rules issued thereunder and other accounting principles generally accepted in India. Our responsibility is to express a conclusion on the Statement based on our review.
- 3. We conducted our review of the Statement in accordance with the Standard on Review Engagements (SRE) 2410 "Review of Interim Financial Information Performed by the Independent Auditor of the Entity", issued by the Institute of Chartered Accountants of India (ICAI). A review of interim financial information consists of making inquiries, primarily of Parent's personnel responsible for financial and accounting matters, and applying analytical and other review procedures. A review is substantially less in scope than an audit conducted in accordance with Standards on Auditing specified under Section 143(10) of the Companies Act, 2013 and consequently does not enable us to obtain assurance that we would become aware of all significant matters that might be identified in an audit. Accordingly, we do not express an audit opinion.

We also performed procedures in accordance with the circular issued by the SEBI under Regulation 33(8) of the SEBI (Listing Obligations and Disclosure Requirements) Regulations, 2015, as amended, to the extent applicable.

- 4. The Statement includes the results of the parent and the subsidiaries as given in the Annexure to this Report.
- 5. Based on our review conducted and procedures performed as stated in paragraph 3 above and based on the consideration of the review reports of one of the joint auditor referred to in paragraph 6 below, nothing has come to our attention that causes us to believe that the accompanying Statement, prepared in accordance with the recognition and measurement principles laid down in the aforesaid Indian Accounting Standard and other accounting principles generally accepted in India, has not disclosed the information required to be disclosed in terms of Regulation 33 of the SEBI (Listing Obligations and Disclosure Requirements) Regulations, 2015, as amended, including the manner in which it is to be disclosed, or that it contains any material misstatement.





Page 1 of 3

6. The financial results of 5 subsidiaries included in the consolidated unaudited financial results, whose interim financial results reflect total revenues of Rs. 820.41 crores for the quarter ended June 30, 2022, total net loss after tax of Rs. 1.37 crores for the quarter ended June 30, 2022 and total comprehensive loss of Rs. 0.65 crores for the quarter June 30, 2022 as considered in the Statement, whose interim financial results have been reviewed by one of the joint auditor. These interim financial results have been reviewed by one of the joint auditor whose reports have been furnished to us by the Management and our conclusion on the Statement, in so far as it relates to the amounts and disclosures included in respect of these subsidiaries, is based solely on the reports of one of the joint auditor.

Another joint auditor's conclusion on the Statement is not modified in respect of these matters.

7. The comparative financial results of the Group for the quarter ended June 30,2021 included in this Statement had been reviewed by one of the joint auditor who had expressed an unmodified opinion thereon as per their report dated August 06, 2021.

Another joint auditor's conclusion is not modified in respect of these matters.

FIRM REG. No. 110417W

BENGALURU

DACC

For SORAB S. ENGINEER & CO.

Chartered Accountants (Firm's Registration No. 110417W)

Chook Sher- b.

Chokshi Shreyas B.

(Partner)

(Membership No. 100892)

UDIN:

72100892AOTETF3596

Place: Bengaluru

Date: August 10, 2022

For **DELOITTE HASKINS & SELLS**

Chartered Accountants

Kartikeya Raval

(Firm's Registration No. 117365W)

Kartikeya Raval

(Partner)

(Membership No. 106189)

(UDIN:

22106189 AOTBUA 2163

Place: Bengaluru

Date: August 10, 2022

Annexure to Independent Auditor's Review Report

The Parent

1. Arvind Fashions Limited

List of Subsidiaries

- 1. Arvind Lifestyle Brands Limited
- 2. Arvind Beauty Brands Retail Private Limited
- 3. PVH Arvind Fashion Private Limited
- 4. Arvind Youth Brands Private Limited
- 5. Value Fashion Retail Limited





A MEMBER OF THE LALBHAI GROUP

Corporate Office: Du Parc Trinty, 8th Floor, 17, M.G. Road, Bengaluru - 560 001 Tel: 91-80-4155 0601, Fax: 91-80-41550651 Website: http www.arvindfashions.com

Particulars Particulars 30.09.2022 31.09.2022 3		Statement of Consolidated Unaudited Financial Re	sults for the Qua	arter Ended June		at nor share det	
Particulars 30.06.2022 31.05.2022 30.06.2021 31.05.2022 30.06.2021 31.05.2022 30.06.2021 31.05.2022 30.06.2021 31.05.2022 30.06.2021 31.05.2022 30.06.2021 31.05.2022 30.06.2021 31.05.2022 30.06.2021 31.05.2022 30.06.2021 31.05.2022 30.06.2021 31.05.2022 30.06.2021 31.05.2022 30.06.2021 31.05.2022 30.06.2021 31.05.2022 31.02 30.06.2021 31.05.2022 31.02 30.06.2021 31.05.2022 31.02 30.06.2021 31.05.2022 31.02 30.06.2021 30.06.2021 31.05.2022 31.02 30.06.2021 3			₹ in Crores except per share of Quarter Ended Year Ende				
(a) Revenue from Operations (b) Other Income Total Income Total Income Total Income 2.15 20.98 21.19 66.88 Total Income 1922.47 9937.68 319.24 3,055.00 Total Income 1922.47 9937.68 340.43 3,122.69 Expenses (a) Purchases of stock-in-trade (100.41) (38.83) 12.09 (54.22 (c) Employee benefits expense (d) Employee benefits expense (d) Finance costs of stock-in-trade costs of stock		Particulars				31.03.2022	
(a) Revenue from Operations (b) Other Income Total Income Total Income Total Income 2.15 20.98 21.19 66.88 Total Income 1922.47 9937.68 319.24 3,055.00 Total Income 1922.47 9937.68 340.43 3,122.69 Expenses (a) Purchases of stock-in-trade (100.41) (38.83) 12.09 (54.22 (c) Employee benefits expense (d) Employee benefits expense (d) Finance costs of stock-in-trade costs of stock	1	Income					
(b) Other Income Total Income	-		920.32	916.70	319.24	3,056.04	
Expenses Say Purchases of stock-in-trade S74.53 S43.74 169.90 1,764.05 1,7			2.15	20.98	21.19	66.88	
(a) Purchases of stock-in-trade (b) Changes in inventories of stock-in-trade (c) Employee benefits expense (d) Employee benefits expense (d) Employee benefits expense (e) Expense Employee Expense (f) Employee Expense (g) Expense Employee Expense (g) Expense Expens		Total Income	922.47	937.68	340.43	3,122.92	
(a) Purchases of stock-in-trade (b) Changes in inventories of stock-in-trade (c) Employee benefits expense (d) Employee benefits expense (d) Employee benefits expense (e) Expense Employee Expense (f) Employee Expense (g) Expense Employee Expense (g) Expense Expens	2	Expenses					
(b) Changes in inventories of stock-in-trade (20 5 and 10 stock) (38.83) 12.09 (54.22 (2) Employee benefits expense (5.99 5c.23 51.02 236.7c (1) Finance costs (2) Employee benefits expense (5.99 5c.23 51.02 236.7c (1) Finance costs (2) Employee benefits expense (2) Finance costs (2) Employee benefits expense (30 5) 20 20 20 20 20 20 20 20 20 20 20 20 20	_		574.53	543.74	169.90	1,764.09	
(d) Finance costs (e) Depreciation and amortisation expense (f) Other expenses (f) Other			(109.14)	(38.83)	12.09	(54.28	
(e) Depreciation and amortisation expense 52.93 61.03 57.06 233.01 (f) Other expenses 297.08 282.51 132.14 9293.31 7012 14 9293.31 7012 14 9293.31 7012 14 9293.31 7012 14 9293.31 7012 14 9293.31 7012 14 9293.31 7012 14 9293.31 7012			65.99	56.23	51.02	236.76	
(f) Other expenses Total Expenses 1990;25 927.63 460,3 2,323.60 3 109.85 109.25 927.63 460,3 2,323.60 3 109.85 109.25 927.63 460,3 2,323.60 3 109.85						123.92	
Total Expenses 3 Profit/(Loss) Before Tax (1-2) 13.22 10.05 11.22 10.05 (119.93) (109.88 Tax Expense Current Tax Short provision related to earlier years Short provision related to the provision of the provision (2.04) Short Profit/(Loss) for the period from Continuing Operations Tax Expense/(Credit) on Discontinued Operatio						233.00	
Tax Expense							
4 Tax Expense Current Tax Short provision related to earlier years Deferred Tax Charge/ (Credit) Total Tax Expense/(Credit) Net Profit/(Loss) for the period from Continuing Operations (3-4) Discontinued Operations (Refer Note ?) Profit/(Loss) for the period from Discontinued Operations Tax Expense/(Credit) Net Profit/(Loss) for the period from Discontinued Operations Tax Expense/(Credit) Net Profit/(Loss) for the period from Discontinued Operations Tax Expense/(Credit) on Discontinued Operations Net Profit/(Loss) for the period from Discontinued Operations Tax Expense/(Credit) on Discontinued Operations Net Profit/(Loss) for the period from Discontinued Operations Tax Expense/(Credit) on Discontinued Operations Net Profit/(Loss) for the period from Discontinued Operations (6-7) Net Profit/(Loss) for the period from Continuing Operations and Discontinued Operations (3-8) Attributable to: Equity Molders of the Parent Non-controlling interest (0.51) 0.78 (a) Items that will not be classified to profit and loss (1) Income Tax related to the item above (0.65) (b) Items that will be classified to profit and loss (1) Income Tax related to the item above (0.65) (b) Items that will be classified to profit and loss (1) Income Tax related to the item above (0.65) (c) Items that will be classified to profit and loss (1) Income Tax related to the item above (0.65) (d) Items that will be classified to profit and loss (1) Income Tax related to the item above (0.65) (d) Income Tax related to the item above (0.65) (d) Income Tax related to the item above (0.67) (d) Income Tax related to the item above (0.69) (d) Income Tax related to the item above (0.69) (d) Income Tax related to the item above (0.69) (d) Income Tax related to the item above (0.69) (d) Income Tax related to the item above (0.69) (d) Income Tax related to the item above (0.69) (d) Income Tax related to the item above (0.69) (d) Income Tax related to the item above (0.69) (d) Income Tax related to the item above (0.69) (d) Income Tax related to the item abo		Total Expenses	909.25	927.63	460.36	3,232.80	
Current Tax S.09 4.37 11.22 2.08 Deferred Tax Charge/ (Credit) (0.04) (18.76) (0.63) (19.13 10.14 10.	3	Profit/(Loss) Before Tax (1-2)	13.22	10.05	(119.93)	(109.88	
Short provision related to earlier years	4	Tax Expense					
Deferred Tax Charge/ (Credit) (0.04) (18.76) (0.63) (19.12 Total Tax Expense/(Credit) 5.05 (12.33) (0.63) (6.58) (5.80			5.09		-	11.27	
Total Tax Expense/(Credit) 5. Net Profit/(Loss) for the period from Continuing Operations (3-4) Discontinued Operations (Refer Note 7) Profit/(Loss) Before Tax for the period from Discontinued Operations 7 Tax Expense/(Credit) on Discontinued Operations 8. Net Profit/(Loss) for the period from Discontinued Operations 9 Net Profit/(Loss) for the period from Continuing Operations and Discontinued Operations (5-8) 9 Net Profit/(Loss) for the period from Continuing Operations and Discontinued Operations (5-8) 9 Net Profit/(Loss) for the period from Continuing Operations and Discontinued Operations (5-8) 9 Net Profit/(Loss) for the period from Continuing Operations and Discontinued Operations (5-8) 9 Net Profit/(Loss) for the period from Continuing Operations and Discontinued Operations (5-8) 9 Net Profit/(Loss) for the period from Continuing Operations and Discontinued Operations (5-8) 9 Net Profit/(Loss) for the period from Continuing Operations and Discontinued Operations (6-7) 9 Net Profit/(Loss) for the period from Continuing Operations and Discontinued Operations (6-7) 9 Net Profit/(Loss) for the Period (7-8) 9 Net Profit/(Loss) for the Period Interest (0.51) 9 Net Profit/(Loss) for the Period Interest (0.51) 9 Net Profit/(Loss) for the Period Interest (0.06) 10.07 (0.07) 10.07 (0.08) 10.07 (0.09) 10.08 (0.08) 10.08 (0.08) 10.08 (0.08) 10.08 (0.08) 10.09 (0.09) 10.09 (0				100000000000000000000000000000000000000		2.06	
Net Profit/(Loss) for the period from Continuing Operations (3-4) 8.17 22.38 (119.30) (104.08							
Discontinued Operations (Refer Note 7) 6 Profit/(Loss) Before Tax for the period from Discontinued Operations		Total Tax Expense/(Credit)	5.05	(12.33)	(0.63)	(5.80	
6 Profit/(Loss) Before Tax for the period from Discontinued Operations 7 Tax Expense/(Credit) on Discontinued Operations (6-7) 8 Net Profit/(Loss) for the period from Discontinued Operations (6-7) 9 Net Profit/(Loss) for the period from Continuing Operations and Discontinued Operations (5+8) Attributable to: Equity Holders of the Parent Non-controlling interest 8.68 21.60 (5.59) 30.70 (a) Items that will not be classified to profit and loss (i) Income Tax related to the item above (b) Items that will not assified to profit and loss (i) Effective portion of gains / (loss) on cash flow hedges (i) Income Tax related to the item above (b) Items that will be classified to profit and loss (i) Effective portion of gains / (loss) on cash flow hedges (i) Income Tax related to the item above (b) Items that will be classified to profit and loss (i) Effective portion of gains / (loss) on cash flow hedges (ii) Income Tax related to the item above (b) Items that will be classified to profit and loss (ii) Income Tax related to the item above (c) Other Comprehensive Income/ (Loss) (Net of Tax) (ii) Income Tax related to the item above (iii) Income Tax related to the item above (iv) Items that will be classified to profit and loss (iv) Effective portion of gains / (loss) on cash flow hedges (iv) Items that will be classified to profit and loss (iv) Items that will be classified to profit and loss (iv) Items that will be classified to profit and loss (iv) Items that will be classified to profit and loss (iv) Items that will be classified to profit and loss (iv) Items that will be classified to profit and loss (iv) Items that will be classified to profit and loss (iv) Items that will be classified to profit and loss (iv) Items that will be classified to profit and loss (iv) Items that will be classified to profit and loss (iv) Items that will be classified to profit and loss (iv) Items that will be classified to profit and loss (iv) Items that will be classified to profit and loss (iv) Items that will be classified to profit and	5	Net Profit/(Loss) for the period from Continuing Operations (3-4)	8.17	22.38	(119.30)	(104.08)	
6 Profit/(Loss) Before Tax for the period from Discontinued Operations 7 Tax Expense/(Credit) on Discontinued Operations (6-7) 8 Net Profit/(Loss) for the period from Discontinued Operations (6-7) 9 Net Profit/(Loss) for the period from Continuing Operations and Discontinued Operations (5+8) Attributable to: Equity Holders of the Parent Non-controlling interest 8.68 21.60 (5.59) 30.70 (a) Items that will not be classified to profit and loss (i) Income Tax related to the item above (b) Items that will not assified to profit and loss (i) Effective portion of gains / (loss) on cash flow hedges (i) Income Tax related to the item above (b) Items that will be classified to profit and loss (i) Effective portion of gains / (loss) on cash flow hedges (i) Income Tax related to the item above (b) Items that will be classified to profit and loss (i) Effective portion of gains / (loss) on cash flow hedges (ii) Income Tax related to the item above (b) Items that will be classified to profit and loss (ii) Income Tax related to the item above (c) Other Comprehensive Income/ (Loss) (Net of Tax) (ii) Income Tax related to the item above (iii) Income Tax related to the item above (iv) Items that will be classified to profit and loss (iv) Effective portion of gains / (loss) on cash flow hedges (iv) Items that will be classified to profit and loss (iv) Items that will be classified to profit and loss (iv) Items that will be classified to profit and loss (iv) Items that will be classified to profit and loss (iv) Items that will be classified to profit and loss (iv) Items that will be classified to profit and loss (iv) Items that will be classified to profit and loss (iv) Items that will be classified to profit and loss (iv) Items that will be classified to profit and loss (iv) Items that will be classified to profit and loss (iv) Items that will be classified to profit and loss (iv) Items that will be classified to profit and loss (iv) Items that will be classified to profit and loss (iv) Items that will be classified to profit and		Discontinued Operations (Refer Note 7)					
7 Tax Expense/(Credit) on Discontinued Operations - -	6				(63.19)	(132.62	
9 Net Profit/(Loss) for the period from Continuing Operations and Discontinued Operations (5+8) Attributable to: Equity Holders of the Parent Non-controlling interest (0.51) 0.78 (176.90) (236.70 (3.) Kem-leasurement gain/(loss) (Net of Tax) (a) Items that will not be classified to profit and loss (i) Re-measurement gain/(loss) on defined benefit plans (ii) Income Tax related to the them above (iii) Income Tax related to the them above (iv) Income Tax related to the Income (Loss) (Net of Tax) (iv) Income Tax related to the Income (Income (7		-	-	-	-	
Discontinued Operations (5+8)	8	Net Profit/(Loss) for the period from Discontinued Operations (6-7)	-	-	(63.19)	(132.62	
Equity Holders of the Parent Non-controlling interest 8.68 21.60 (5.59) 30.70 10 Other Comprehensive Income / (Loss) (Net of Tax) (a) Items that will not be classified to profit and loss (ii) Re-measurement gain/(loss) on defined benefit plans (iii) Income Tax related to the Item above (b) Items that will not be classified to profit and loss (ii) Effective portion of gains / (loss) on cash flow hedges (ii) Income Tax related to the Item above (iii) Income Tax related to the Item above (iv) Items that will be classified to profit and loss (ii) Effective portion of gains / (loss) on cash flow hedges (ii) Income Tax related to the Item above (iii) Income Tax related to the Item above (iv) Items that will be classified to profit and loss (ii) Effective portion of gains / (loss) on cash flow hedges (iii) Income Tax related to the Item above (iv) Items that will be classified to profit and loss (iii) Income Tax related to the Item above (iv) Items that will be classified to profit and loss (iii) Income Tax related to the Item above (iv) Items that will be classified to profit and loss (iii) Income Tax related to the Item above (iv) Items that will be classified to profit and loss (iii) Income Tax related to the Item above (iv) Items that will be classified to profit and loss (iii) Income Tax related to the Item above (iv) Items that will be classified to profit and loss (iv) Items that will be classified to profit and loss (iii) Income Tax related to the Item above (iv) Items that will be classified to profit and loss (iii) Income Tax related to the Item above (iii) Items that will be classified to profit and loss (iv) Items that will be classified to profit and loss (iii) Income Tax related to the Item above (iii) Items that will be classified to profit and loss (iv) Items that will be classified to profit and loss (iv) Items that will be classified to profit and loss (iv) Items that will be classified to profit and loss (iv) Items that will be classified to profit and loss (iv) Items that will be classified to p	9		8.17	22.38	(182.49)	(236.70	
Non-controlling interest 8.68 21.60 (5.59) 30.70							
Section Sec		Equity Holders of the Parent	(0.51)	0.78	(176.90)	(267.40)	
1.0 Content Comprehensive Income / (Loss) (Net of Tax) (a) Items that will not be classified to profit and loss (ii) Income Tax related to the item above (0.06) 0.60 (0.12) 0.25 (b) Items that will be classified to profit and loss (ii) Income Tax related to the item above (0.06) 0.60 (0.12) 0.25 (b) Items that will be classified to profit and loss (ii) Income Tax related to the item above (0.09) 0.09 0.09 0.09 (ii) Income Tax related to the item above (0.19) (0.09) - (0.09) 0.09 (Other Comprehensive Income / (Loss) (Net of Tax) (0.19) (0.09) - (0.09) 0.09 (Income Tax related to the item above (0.67 (1.50) 0.92 (0.43 0.67 (1.50) (1.5		Non-controlling interest				30.70	
(a) Items that will not be classified to profit and loss			8.17	22.38	(182.49)	(236.70	
(i) Re-measurement gain/(loss) on defined benefit plans (ii) Income Tax related to the item above (b) Items that will be classified to profit and loss (i) Effective portion of gains / (loss) on cash flow hedges (ii) Income Tax related to the item above (iii) Income Tax related to the item above (iii) Income Tax related to the item above (iii) Income Tax related to the item above (iv) Income Tax related to the item above (ii) Income Tax related to the item above (iii) Income Tax related to the item above (iiii) Income Tax	10						
(ii) Income Tax related to the item above (b) Items that will be classified to profit and loss (i) Effective portion of gains / (loss) on cash flow hedges (ii) Income Tax related to the item above Other Comprehensive Income/ (Loss) (Net of Tax) Attributable to: Equity holders of the Parent Non-controlling interest 1.1 Total Comprehensive Income/ (Loss) for the Period (9+10) Attributable to: Equity holders of the Parent Non-controlling interest 1.2 Paid-up Equity Share Capital (Face Value ₹ 4/- per share) Other Comprehensive Income/ (Loss) for the Period (9+10) Other Equity Share in ₹ (Annualised, except for quarters) Continuing Operations -Basic -Diluted Continuing and Discontinued Operations -Basic -Diluted Continuing All Discontinued Operations -Basic -Diluted Continuing All Discontinued Operations -Basic -Diluted -D			0.17	(2.04)	0.36	(0.00	
(b) Items that will be classified to profit and loss			and the second	Salar Salar Salar			
(i) Effective portion of gains / (loss) on cash flow hedges (ii) Income Tax related to the item above Other Comprehensive Income/ (Loss) (Net of Tax) Attributable to: Equity holders of the Parent Non-controlling interest 10.40 11. Total Comprehensive Income/ (Loss) for the Period (9+10) Attributable to: Equity holders of the Parent Non-controlling interest 10.40 11. Total Comprehensive Income/ (Loss) for the Period (9+10) Attributable to: Equity holders of the Parent Non-controlling interest 10.11 11. Total Comprehensive Income/ (Loss) for the Period (9+10) Attributable to: Equity holders of the Parent Non-controlling interest 10.11 11. Total Comprehensive Income/ (Loss) for the Period (9+10) Attributable to: Equity holders of the Parent Non-controlling interest 10.11 10.55 10.55 10.633 10.67 10.47 10.33 10.47 10.47 10.47 10.55 10.47 10.47 10.55 10.47 10.433 10.57 10.47 10.47 10.433 10.57 10.47 10.433 10.57 10.43 10.44 10.55 10.55 10.633 10.65 10.65 10.65 10.633 10.65 10.67 10.49 10.49 10.49 10.49 10.49 10.40 10.69 10.49 10.40 10.69 10.49 10.86 10.			(0.00)	0.00	(0.12)	0,23	
Other Comprehensive Income/ (Loss) (Net of Tax)			0.75	0.03	0.68	0.39	
Attributable to: Equity holders of the Parent Non-controlling interest					-	(0.09	
Equity holders of the Parent Non-controlling interest 1.1 Total Comprehensive Income/ (Loss) for the Period (9+10) Attributable to: Equity holders of the Parent Non-controlling interest 1.2 Paid-up Equity Share Capital (Face Value ₹ 4/- per share) 1.3 Other Equity Continuing Operations - Basic - Diluted Discontinued Operations - Basic - Diluted - Di			0.67	(1.50)	0.92	(0.43	
Non-controlling interest 0.27 (0.17) 0.35 0.04			0.40	(1 22)	0.57	(0.47	
Total Comprehensive Income/ (Loss) for the Period (9+10) 8.84 20.88 (181.57) (237.13				A contract of the contract of	A contractor of		
Attributable to: Equity holders of the Parent Non-controlling interest Paid-up Equity Share Capital (Face Value ₹ 4/- per share) Other Equity Earning Per Share in ₹ (Annualised, except for quarters) Continuing Operations -Basic -Diluted Discontinued Operations -Basic -Diluted Continuing and Discontinued Operations -Basic -Diluted		Hori conditing interest				(0.43)	
Attributable to: Equity holders of the Parent Non-controlling interest Paid-up Equity Share Capital (Face Value ₹ 4/- per share) Other Equity Earning Per Share in ₹ (Annualised, except for quarters) Continuing Operations -Basic -Diluted Discontinued Operations -Basic -Diluted Continuing and Discontinued Operations -Basic -Diluted							
Equity holders of the Parent Non-controlling interest 1.2 Paid-up Equity Share Capital (Face Value ₹ 4/- per share) 53.03 52.97 45.35 52.97 1.3 Other Equity 53.03 52.97 45.35 52.97 1.4 Earning Per Share in ₹ (Annualised, except for quarters)	11	The second state of the second	8.84	20.88	(181.57)	(237.13)	
S.84 20.88 (181.57) (237.13 1.2		Equity holders of the Parent	(0.11)	(0.55)	(176.33)	(267.87)	
Paid-up Equity Share Capital (Face Value ₹ 4/- per share) S3.03 S2.97 45.35 S2.97 697.28		Non-controlling interest				30.74	
Continuing Operations			8.84	20.88	(181.57)	(237.13)	
L4 Earning Per Share in ₹ (Annualised, except for quarters) Continuing Operations -Basic -Diluted Discontinued Operations -Basic -Diluted Continuing and Discontinued Operations -Basic -Diluted Continuing and Discontinued Operations -Basic -Diluted Continuing and Discontinued Operations -Basic -Diluted Continuing And Discontinued Operations -Basic -Diluted -Dilut			53.03	52.97	45.35	52.97 697.28	
Continuing Operations		300.000 (300 a 200 a					
-Basic (0.04) 0.69 (10.49) (11.04 -Diluted (0.04) 0.69 (10.49) (11.04 Discontinued Operations -Basic (5.83) (10.86 -Diluted (5.82) (10.86 Continuing and Discontinued Operations -Basic (0.04) 0.69 (16.32) (21.90 -Diluted (0.04) 0.69 (16.31) (21.90	14						
-Diluted (0.04) 0.69 (10.49) (11.04 Discontinued Operations - Basic (5.83) (10.86 - Diluted (5.82) (10.86 Continuing and Discontinued Operations - Basic - Diluted (0.04) 0.69 (16.32) (21.90 - Diluted (0.04) 0.69 (16.31) (21.90			10.00	2.55	440.45		
Discontinued Operations							
-Basic - (5.83) (10.86 - 1.20) (10.8		-bildted	(0.04)	0.69	(10.49)	(11.04)	
-Diluted (5.82) (10.86 Continuing and Discontinued Operations -Basic (0.04) 0.69 (16.32) (21.90 -Diluted (0.04) 0.69 (16.31) (21.90							
Continuing and Discontinued Operations -Basic -Diluted (0.04) 0.69 (16.32) (21.90			-	-		(10.86)	
-Basic (0.04) 0.69 (16.32) (21.90 (0.04) 0.69 (16.31)		-Diluted		-	(5.82)	(10.86)	
-Diluted (0.04) 0.69 (16.31) (21.90							
(2007)			, , , ,		, ,	(21.90)	
(See accompanying notes to the Consolidated Einancial Results)		-Diluted	(0.04)	0.69	(16.31)	(21.90	
		(See accompanying notes to the Consolidated Financial Results)					

Bengaluru August 10, 2022



AHMEDABAD SA

a statueli

Shailesh Chaturvedi Managing Director & CEO DIN:03023079

Regd Office: Arvind Limited Premises, Naroda Road, Ahmedabad - 380 025. CIN: L52399GJ2016PLC085595

A MEMBER OF THE LALBHAI GROUP

Corporate Office: Du Parc Trinty, 8th Floor, 17, M.G. Road, Bengaluru - 560 001 Tel: 91-80-4155 0601, Fax: 91-80-41550651

Website: http www.arvindfashions.com

Notes:

- 1 The above consolidated unaudited financial results have been prepared in accordance with Indian Accounting Standards as prescribed under section 133 of the Companies Act 2013 read with Rule 3 of the Companies (Indian Accounting Standards) Rules, 2015 as amended from time to time.
- 2 The above consolidated financial results were reviewed and recommended by the Audit Committee and subsequently approved by the Board of Directors at their meeting held on August 10, 2022 in terms of Regulation 33 of the SEBI (Listing Obligations and Disclosure Requirements) Regulation 2015.
- 3 The figures for the quarter ended March 31, 2022 are the balancing figures between the audited figures in respect of full financial year and the unaudited published year to date figures upto the third quarter of the financial year which were subjected to limited review by the statutory auditors.
- 4 The Group is primarily engaged in the business of Branded Apparels (Garments and Accessories) which in the terms of Ind AS 108 on 'Operating Segments', constitutes a single reporting segment.
- 5 The Ministry of Corporate Affairs vide notification dated July 24, 2020, issued an amendment to Ind AS 116-Leases, by inserting a practical expedient w.r.t "Covid-19-Related Rent Concessions" effective from the period beginning on or after April 01, 2020 and vide notification dated June 18, 2021, extended practical expedient up to June 30, 2022.

Pursuant to the above amendment, the Group has applied the practical expedient by accounting the unconditional rent concessions in "Other Income". The details are as under:

F in Crores

Particulars		Quarter Ended			
Fai Liculai S	30.06.2022	31.03.2022	30.06.2021	31.03.2022	
Rent concessions accounted in the period	-	3.12	19.31	38.20	
Rent concessions pertaining to periods after reporting period		-	5.99	-	

6 ESOP Share Allotment: Pursuant to various Employees Stock Option Schemes, following equity shares of ₹ 4/- each were allotted to the option grantees:

Particulars	Quarter Ended			Year Ended	
Particulars	30.06.2022	31.03.2022	30.06.2021	31.03.2022	
Shares allotted	1,36,000	9,691	-	6,67,702	

7 During the year ended March 31, 2021, Arvind Lifestyle Brands Limited (ALBL), a wholly owned subsidiary of the Company has decided to discontinue brands like GAP, Hanes, New Port, The Childrens Place and Ruf & Tuf.

During the period ending September 30, 2021, ALBL has entered into definitive agreements for strategic sale of assets of the Unlimited Retail Business, consisting of fixed assets, lease deposits, identified inventory and other current assets of Unlimited Retail stores and warehouse, along with Unlimited brand to V-Mart at its book value of ₹ 175.19 Crores.

Accordingly, the activities of the above brands and the Unlimited Retail business are presented as a discontinued operation in accordance with the provisions of Indian Accounting Standard 105 – 'Non-current Assets Held for Sale and Discontinued Operations'. Consequently, Loss before tax and tax expenses relating to these brands business have been disclosed separately as discontinued operations as part of the above results. The previous periods have been re-classified to give effect to the presentation requirements of Ind AS 105: Non-current Assets Held for Sale and Discontinued Operations.

Bengaluru August 10, 2022

ENGINE

TIRM REG. No 110417W BENGALURU



Shailesh Chaturvedi Managing Director & CEO DIN:03023079

For Arvind Fashions Limited



PRESS RELEASE

Arvind Fashions records highest ever Q1 sales & profitability;

Sales & EBITDA growth of 40% and 52% (compared to pre-Covid)

Bengaluru, Aug 10, 2022: Arvind Fashions Limited (AFL), India's leading casual and denim player, has declared its financial results for the first quarter ended June 30, 2022.

Key Highlights for Q1 FY23

- Revenues grew by 40% to Rs. 920 Crs compared to pre-Covid level (Q1 FY20). This was led through sharp execution across retail channel witnessing ~25% LTL growth. It was also aided by robust performance in other channels including online and MBO which grew by 1.9x and 2.5x respectively over pre-Covid levels
- Power brands revenues witnessed growth of 44% (vs. pre-Covid) with USPA and Tommy Hilfiger continuing its trajectory of double-digit EBITDA margins (pre-IndAS)
- Record full price sell-thru's across brands and lower discount resulted in increase in gross margins by 640 bps (Y-o-Y)
- EBITDA increased to Rs. 94 Crs; growth of 52% over pre-Covid level

Commenting on the performance of the company, **Mr. Shailesh Chaturvedi**, **MD & CEO** said "It has been a great start to FY23 with strong consumer demand across channels and categories, resulting in record performance with highest ever Q1 sales and profitability. We expect this momentum to continue for rest of the year leading to significant improvement in our return on capital employed (ROCE). Further, we will continue to invest behind omni-channel and retail capabilities to build stronger consumer engagement"

Consolidated Financial Performance Summary

Rs. Crore	Q1 FY23	Q1 FY22	Y-o-Y Growth	Growth (vs. Q1 FY20)
Revenues	920	319	188%	40%
EBITDA	94	(25)	-	52%
PBT	13	(120)	-	-

About AFL

Arvind Fashions Ltd is India's no. 1 casual and denim player, a lifestyle powerhouse with a strong portfolio of fashion brands catering to consumers across the sub-categories and price points. With a host of renowned brands, both international and indigenous, like US Polo Assn., Arrow, Tommy Hilfiger, Calvin Klein, Flying Machine and Sephora, it has presence across lifestyle brands and prestige beauty.

For more information, please contact:

Ankit Arora
Head – Investor Relations
Arvind Fashions Limited
Ankit.arora@arvindbrands.co.in

Mobile: +91 99206 64475



Disclaimer:

This document by Arvind Fashions Limited ('the Company') contains forward-looking statements that represent our beliefs, projections and predictions about future events or our future performance. These forward-looking statements are necessarily subjective and involve known and unknown risks, uncertainties and other important factors that could cause our actual results performance to differ materially from any future results or performance described in or implied by such statements. The forward-looking statements contained herein include statements about the Company's business prospects, its ability to attract customers, its expectation for revenue generation and its outlook. These statements are subject to the general risks inherent in the Company's business. These expectations may or may not be realized. Some of these expectations may be based upon assumptions or judgments that prove to be incorrect. In addition, the Company's business and operations involve numerous risks and uncertainties, many of which are beyond the control of the Company, which could result in the Company's expectations not being realized or otherwise materially affect the financial condition, results of operations and cash flows of the Company. The forward-looking statements are made only as of the date hereof, and the Company does not undertake any obligation to (and expressly disclaims any obligation to) update any forward-looking statements to reflect events or circumstances after the date such statements were made, or to reflect the occurrence of unanticipated events.



Arvind Fashions Limited

Q1 FY23 Results Presentation Aug 2022



Disclaimer

This document by Arvind Fashions Limited ('the Company') contains forward-looking statements that represent our beliefs, projections and predictions about future events or our future performance. These forward-looking statements are necessarily subjective and involve known and unknown risks, uncertainties and other important factors that could cause our actual results performance to differ materially from any future results or performance described in or implied by such statements. The forward-looking statements contained herein include statements about the Company's business prospects, its ability to attract customers, its expectation for revenue generation and its outlook. These statements are subject to the general risks inherent in the Company's business. These expectations may or may not be realized. Some of these expectations may be based upon assumptions or judgments that prove to be incorrect. In addition, the Company's business and operations involve numerous risks and uncertainties, many of which are beyond the control of the Company, which could result in the Company's expectations not being realized or otherwise materially affect the financial condition, results of operations and cash flows of the Company. The forward-looking statements are made only as of the date hereof, and the Company does not undertake any obligation to (and expressly disclaims any obligation to) update any forward-looking statements to reflect events or circumstances after the date such statements were made, or to reflect the occurrence of unanticipated events.





FY23 Objectives - What we have set for ourselves

Targets & Objectives

- 1. Sales & Profitability
- Amongst industry leading growth rates (over FY22)
- Expansion in operating margins with significant growth in PAT

Inventory

• Further improvement in inventory turns to >4x

Omni-channel business model

- Build scalable omni-channel model with higher contribution of direct-to-consumer (D2C NNNOW + Marketplace) helping drive higher customer loyalty
- Working capital & Balance sheet
- Efficient working capital management leading to free cash flow generation
- De-leveraging to continue

- 5. Return on capital employed (ROCE)
- Significant improvement in ROCE profile
- Deeper penetration
 and store
 expansion
- Acceleration in store network expansion across smaller towns by opening 200+ stores



Q1 FY23 Business Highlights



Record sales quarter

- 2.9x sales growth Y-o-Y; 40% growth (vs. pre-COVID; Q1 FY20)
- Retail LTL growth of ~25%; despite pushing out EOSS



Power Brands

- **Double-digit** EBITDA margin (pre-IndAS) trajectory continued in USPA & Tommy Hilfiger
- 150 bps improvement in overall margin profile (vs. pre-Covid)



Growing category extensions

- 3.6x growth in footwear business (vs. pre-COVID)
- **97**% Y-o-Y growth in innerwear category



Profitability

- Record full price sell-thru's across brands and efficient discount management
- **52**% growth in EBITDA to Rs. 94 crores (vs. pre-COVID)



Channel-wise performance

- 35% growth in retail channel (compared to pre-COVID); sharp execution continued
- 1.9x growth in online channel (vs pre-COVID); 20% Y-o-Y growth
- 2.5x growth in MBO channel (vs pre-Covid)



Working capital management

- Strong debtor controls yielding better cashflow
- Continued focus on inventory levels despite conscious decision on delayed EOSS and build-up of AW'22



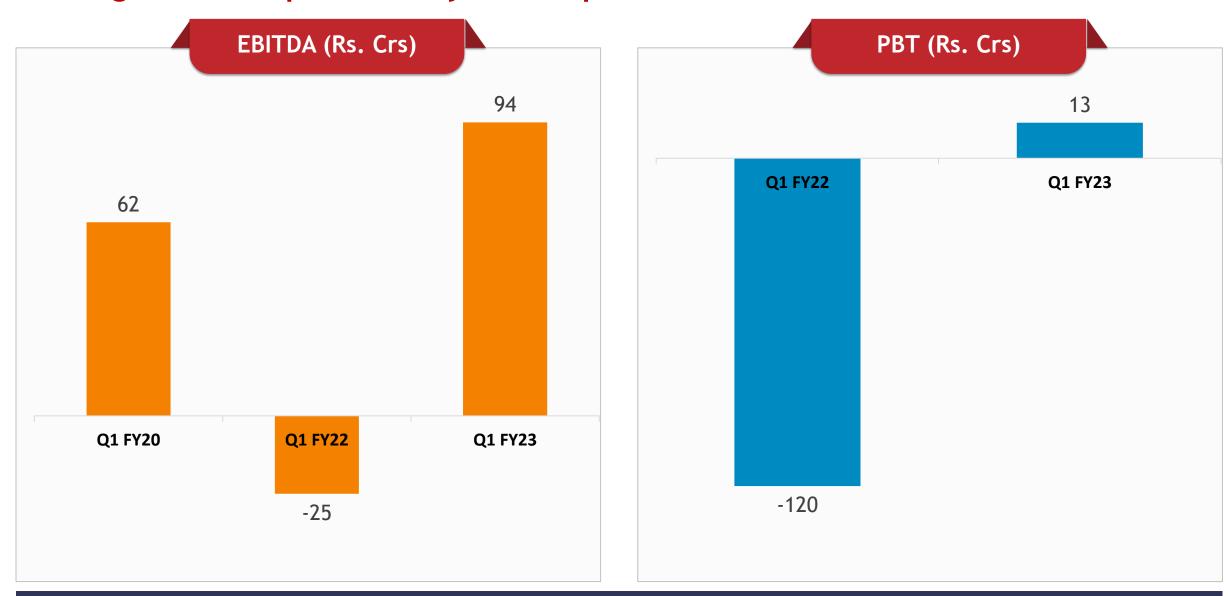
The biggest ever Q1 in terms of sales



- Delivered best ever Q1 results through sharper retail execution in the first steady-state quarter after 2 years
- Recorded highest ever full price sellthru's across brands with significant improvement over Spring Summer'19 (SS'19; pre-Covid)
- Healthy multi-channel play and investment in brand adjacencies yielding stronger outcomes



Leading to record profitability in the quarter



Gross margin improvement of 640 bps (Y-o-Y) to 49.4% aided sharp jump in profitability

USPA: Investment in brand marketing campaigns and adjacencies










U.S. POLO ASSN.

SINCE 1890

Tommy Hilfiger: Investing behind brands to drive premiumization



TOMMY HILFIGER X SHAWN MENDES





Q1 FY23 - Groupwise Performance

	Sales (Rs. Crs)				EBITDA (Rs. Crs)	
	Q1 FY23	Q1 FY22	Q1 FY20	% Growth vs Q1 FY20	Q1 FY23	Q1 FY22
Power Brands	749	262	521	44%	83	(12)
Emerging Brands	171	57	137	25%	11	(13)
Total	920	319	658	40%	94	(25)

Note:



Continued focus on inventory and working capital control

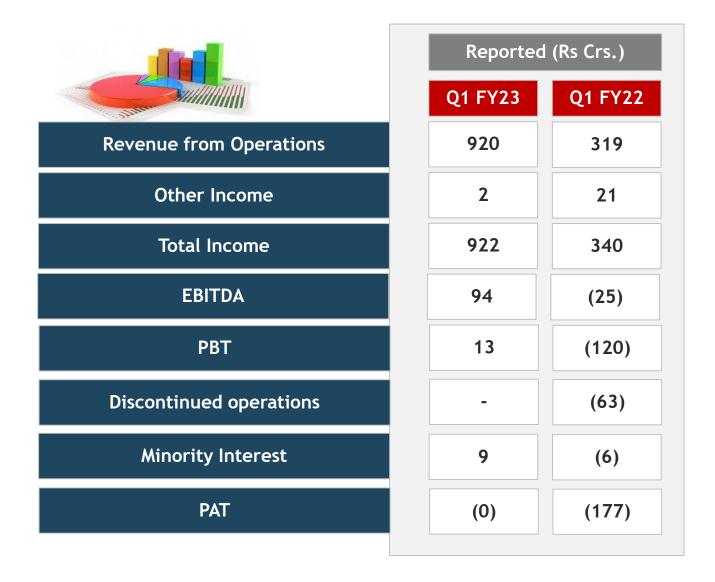
	Figures in Rs Crs.					
	June'22	June'21	Change	Mar'22		
Inventory	1013	879	134	965		
Receivables	549	554	(5)	572		
GWC	1562	1433	129	1537		
Payables	996	1071	(62)	1048		
NWC	566	362	204	489		

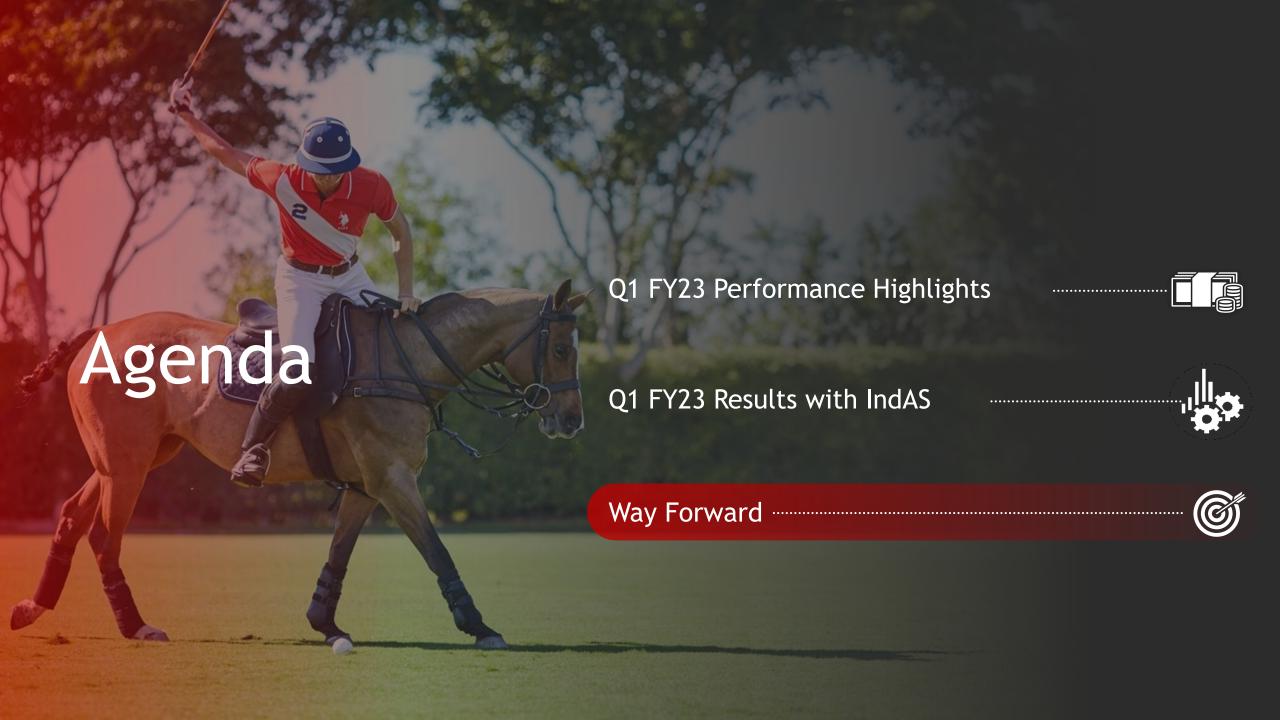
 Strong retail mix and better collections led to reduction in debtors





Q1 FY23 - Performance Snapshot






Way forward

Short term

- Revenue momentum to stay strong led by better quality on-time launch of AW'22 coupled with continued growth across online & other channels
- Profitability to improve further by better full price sell-thru's, operating leverage etc.
- Continued focus on inventory turns and working capital efficiency
- Raw material costs & inflation remains a key monitorable



Thank You