

June 15, 2020

BSE Limited

Sir Phiroze Jeejeebhoy Towers Dalal Street, Fort, Mumbai – 400001 Security Code: 532628

Dear Sir/Madam.

Sub: Discrepancies in standalone/consolidated Financial Results for the quarter and year ended March 31, 2020

Apropos the caption, the Company has received mail from the Exchange wherein the Company was required to rectify the discrepancies i.e. "Results Figures are Not Clear" in the Financial Results submitted on May 22, 2020 for the quarter and year ended March 31, 2020.

We hereby enclose the Financial Results (Standalone/Consolidated) for the quarter and year ended March 31, 2020.

Kindly take the above on record and acknowledge receipt.

Thanking you,

Yours faithfully,

For 3i Infotech Limited

Rajeev Limaye Company Secretary



3rd & 4th Floor, Vaastu Darshan, B'wing, Above Central Bank of India, Azad Road, Andheri (East), Mumbai - 400 069.

022-6191 9293 / 222 /200 Tel 022-2684 2221 / 6191 9256

E-mail: admin@gmj.co in

Independent Auditor's Report on Consolidated Quarterly and Year to Date Financial Results of the Company Pursuant to the Regulation 33 of the SEBI (Listing Obligations and Disclosure Requirements) Regulations, 2015, as

TO THE BOARD OF DIRECTORS OF 31 INFOTECH LIMITED

Report on the audit of the Consolidated Financial Results

Opinion

We have audited the accompanying statement of Consolidated Financial Results of 3i Infotech Limited (the "Company"), its subsidiaries (the Company and its subsidiaries together referred to as the "Group") and a joint venture for the quarter and year ended March 31, 2020 ("the statement") attached herewith, being submitted by the company pursuant to the requirement of Regulation 33 of the SEBI (Listing Obligations and Disclosure Requirements) Regulations, 2015, as amended ("Listing

In our opinion and to the best of our information and according to the explanations given to us, and based on the consideration of the reports of the other auditors on separate financial statements/ financial information of subsidiaries and a joint venture, the Statement:

includes the results of the entities listed in the Annexure - 1 to this report; i.

is presented in accordance with the requirements of Regulation 33 of the Listing ii. Regulations; and

gives a true and fair view in conformity with Indian Accounting Standard prescribed iii. under Section 133 of the Companies Act 2013 (the "Act") read with relevant rules issued thereunder and other accounting principles generally accepted in India of the consolidated net profit and consolidated total comprehensive income and other financial information of the Group for the three months and year ended March 31, 2020.

Basis for Opinion

We conducted our audit in accordance with the Standards on Auditing ("SA"s) specified under Section 143(10) of the Act. Our responsibilities under those Standards are further described in the Auditor's Responsibilities for the Audit of the Consolidated Financial Results section of our report. We are independent of the Group in accordance with the Code of Ethics issued by the Institute of Chartered Accountants of India (the "ICAI") together with the ethical requirements that are relevant to our audit of the Interim Consolidated Financial Results under the provisions of the Act and the Rules thereunder, and we have fulfilled our other ethical responsibilities in accordance with these requirements and the ICAI's Code of Ethics. We believe that the audit evidence obtained by us is sufficient and appropriate to provide a basis for our audit opinion.

Emphasis of Matter

We draw attention to Note No. 7 of the Consolidated Financial Results, which relates to differences in balances of the subsidiary 3i Infotech Saudi Arabia LLC amounting to INR 430 Lakhs due to certain transactions not being considered for consolidation purpose, which the management is in the process

Page 1 of 5



Our opinion is not modified in respect of this matter.

Management's Responsibilities for the Consolidated Financial Results

These quarterly financial results as well as the year to date Consolidated Financial Results have been prepared on the basis of the audited consolidated financial statements. The quarterly financial results are derived figures between the audited figures in respect of the year ended March 31, 2020 and the published year-to-date figures up to December 31, 2019, being the date of the end of the third quarter of the current financial year, which were subject to limited review.

The holding company's Board of Directors are responsible for the preparation and presentation of the Consolidated Financial Results that give a true and fair view of the consolidated net profit and consolidated other comprehensive income and other financial information of the Group in accordance with the recognition and measurement principles laid down in India Accounting Standards, prescribed under Section 133 of the Act, read with relevant rules issued thereunder and other accounting principles generally accepted in India and in compliance with Regulation 33 of the Listing Regulations.

The respective Boards of Directors of the companies included in the Group are responsible for maintenance of adequate accounting records in accordance with the provisions of the Act for safeguarding of the assets of the Group and for preventing and detecting frauds and other irregularities; selection and application of appropriate accounting policies; making judgments and estimates that are reasonable and prudent; and the design, implementation and maintenance of adequate internal financial controls, that were operating effectively for ensuring the accuracy and completeness of the accounting records, relevant to the preparation and presentation of the respective financial results that give a true and fair view and are free from material misstatement, whether due to fraud or error, which have been used for the purpose of preparation of this Consolidated Financial Results by the Directors of the Company, as aforesaid.

In preparing the Consolidated Financial Results, the respective Board of Directors of the companies included in the Group are responsible for assessing the ability of the respective entities to continue as a going concern, disclosing, as applicable, matters related to going concern and using the going concern basis of accounting unless the respective Boards of Directors either intend to liquidate their respective entities or to cease operations, or have no realistic alternative but to do so.

The respective Boards of Directors of the companies included in the Group are responsible for overseeing the financial reporting process of the Group.

Auditor's Responsibilities for the Audit of the Consolidated Financial Results

Our objectives are to obtain reasonable assurance about whether the Consolidated Financial Results as a whole, are free from material misstatement, whether due to fraud or error, and to issue an auditor's report that includes our opinion. Reasonable assurance is a high level of assurance, but is not a guarantee that an audit conducted in accordance with SAs will always detect a material misstatement when it exists. Misstatements can arise from fraud or error and are considered material if, individually or in the aggregate, they could reasonably be expected to influence the economic decisions of users taken on the basis of this Consolidated Financial Results.

As part of an audit in accordance with SAs, we exercise professional judgment and maintain professional scepticism throughout the audit. We also:

 Identify and assess the risks of material misstatement of the Consolidated Financial Results, whether due to fraud or error, design and perform audit procedures responsive to those risks, and obtain audit evidence that is sufficient and appropriate to provide a basis for our opinion.
 The risk of not detecting a material misstatement resulting from fraud is higher than for one



resulting from error, as fraud may involve collusion, forgery, intentional omissions, misrepresentations, or the override of internal control.

- Obtain an understanding of internal financial controls relevant to the audit in order to design
 audit procedures that are appropriate in the circumstances, but not for the purpose of
 expressing an opinion on the effectiveness of such controls.
- Evaluate the appropriateness of accounting policies used and the reasonableness of accounting estimates made by the Board of Directors.
- Evaluate the appropriateness and reasonableness of disclosures made by the Board of Directors in terms of the requirements specified under Regulation 33 of the Listing Regulations.
- Conclude on the appropriateness of the Board of Directors' use of the going concern basis of accounting and, based on the audit evidence obtained, whether a material uncertainty exists related to events or conditions that may cast significant doubt on the ability of the Company to continue as a going concern. If we conclude that a material uncertainty exists, we are required to draw attention in our auditor's report to the related disclosures in the Statement or, if such disclosures are inadequate, to modify our opinion. Our conclusions are based on the audit evidence obtained up to the date of our auditor's report. However, future events or conditions may cause the Company to cease to continue as a going concern.
- Evaluate the overall presentation, structure and content of the Consolidated Financial Results, including the disclosures, and whether the Consolidated Financial Results represent the underlying transactions and events in a manner that achieves fair presentation.
- Obtain sufficient appropriate audit evidence regarding the financial information of the entities
 within the Group to express an opinion on the Consolidated Financial Results. We are
 responsible for the direction, supervision and performance of the audit of financial
 information of such entities included in the Consolidated Financial Results of which we are
 the independent auditors.

Materiality is the magnitude of misstatements in the Consolidated Financial Results that, individually or in aggregate, makes it probable that the economic decisions of a reasonably knowledgeable user of the Consolidated Financial Results may be influenced. We consider quantitative materiality and qualitative factors in (i) planning the scope of our audit work and in evaluating the results of our work; and (ii) to evaluate the effect of any identified misstatements in the Consolidated Financial Results.

We communicate with those charged with governance regarding, among other matters, the planned scope and timing of the audit and significant audit findings, including any significant deficiencies in internal control that we identify during our audit.

We also provide those charged with governance with a statement that we have complied with relevant ethical requirements regarding independence, and to communicate with them all relationships and other matters that may reasonably be thought to bear on our independence, and where applicable, related safeguards.

Other Matters

The Consolidated Financial Results include the Financial Results of 3 subsidiaries whose financial information reflect Group's share of total assets of Rs. 3,685.19 Lakhs as at 31 March, 2020, Group's share of total revenue of Rs.1,244.45 Lakhs and Rs.4,861.01 Lakhs and Group's share of total net profit/(loss) after tax of Rs. 3,093.76 Lakhs and Rs.285.44 Lakhs for the quarter ended 31 March,





2020 and for the period from 1 April, 2019 to 31 March, 2020 respectively, which have been audited by us.

The consolidated Financial Results include the audited Financial Results of 8 subsidiaries, whose financial information reflect Group's share of total assets of Rs.66,478.35 Lakhs as at 31 March, 2020, Group's share of total revenue of Rs. 17,398.54 Lakhs and Rs. 68,437.42 Lakhs and Group's share of total net profit/(loss) after tax of Rs. (16,592.28) Lakhs and Rs. (568.26) Lakhs for the quarter ended 31 March, 2020 and for the period from 1 April, 2019 to 31 March, 2020 respectively, as considered in the Consolidated Financial Results, which have been audited by their respective independent auditors. The independent auditors' reports on financial information of these entities have been furnished to us and our opinion on the Consolidated Financial Results, in so far as it relates to the amounts and disclosures included in respect of these entities, is based solely on the report of such auditors and the procedures performed by us are as stated in paragraph above.

Certain of these subsidiaries are located outside India whose financial information have been prepared in accordance with the accounting principles generally accepted in their respective countries and which have been audited by other auditor's under generally accepted accounting standards applicable in their respective countries. The Holding Company's management has converted the financial statements of such subsidiaries located outside India from accounting principles generally accepted in their respective countries to accounting principles generally accepted in India. We have audited these conversion adjustments made by the Holding Company's management. Our opinion in so far as it relates to the balances and affairs of such subsidiaries and joint ventures located outside India is based on the reports of other auditors and the conversion adjustments prepared by the management of the Company and audited by us.

The Consolidated Financial Results include the unaudited Financial Results of 12 subsidiaries and 1 Joint venture, whose financial information reflect Group's share of total assets of Rs. 7,351.82 Lakhs at 31 March, 2020, Group's share of total revenue of Rs. 3,052.55 Lakhs and Rs.10,474.93 Lakhs and Group's share of total net profit/(loss) after tax of Rs.(4,693.78) Lakhs and Rs. (1,225.27) Lakhs for the quarter ended 31 March, 2020 and for the period from 1 April, 2019 to 31 March, 2020 respectively, as considered in the Consolidated Financial Results. These unaudited financial information have been furnished to us by the Board of Directors and our opinion on the Consolidated Financial Results, in so far as it relates to the amounts and disclosures included in respect of these subsidiaries and a joint venture is based solely on such unaudited financial information. In our opinion and according to the information and explanations given to us by the Board of Directors, these interim Financial Statements are not material to the Group.

Our opinion on the Consolidated Financial Results is not modified in respect of the above matters with respect to our reliance on the work done and the reports of the other auditors and the Financial Results/financial information certified by the Board of Directors.

For GMJ & Co

Chartered Accountants

FRN: 103429W

CA Sanjeev Maheshwari

Partner

Membership No.: 038755

UDIN: 20038755AAAABF7192

Place : Navi Mumbai

Date: May 22, 2020



Annexure 1 - List of entities consolidated

Sr. No.	Subsidiaries audited :				
1	3i Infotech Consultancy Services Limited				
2	3i Infotech BPO Limited				
3	1 Total Tices Software Development Private I imited				
4	3i Infotech (Middle East) FZ LLC				
5	3i Infotech Software Solutions LLC				
6	3i Infotech Inc				
7	-3i Infotech SDN BHD				
8	3i Infotech (Thailand) Limited				
9	3i Infotech Asia Pacific Pte Limited				
10	3i Infotech Services SDN BHD				
11	3i Infotech (South Africa) (Pty) Limited				
12	Locuz Enterprise Solutions Limited (Stake sold on November 01, 2019)				
Sr. No.	Subsidiaries not audited:				
1	3i Infotech (UK) Limited				
2	3i Infotech (Western Europe) Group Limited				
3	3i Infotech (Western Europe) Holdings Limited				
4	Rhyme Systems Limited				
5	3i Infotech Saudi Arabia LLC				
6	3i Infotech (Africa) Limited				
7	3i Infotech Holdings Private Limited				
8	Elegon Infotech Limited				
	3i Infotech (Cyprus) Limited				
9	(formerly known as Black-Barret Holdings Limited)				
10	3i Infotech Netherlands B.V				
11	3i Infotech Nigeria Limited				
12	3i Infotech (Canada) INC.				
Sr. No.	Joint Venture not audited.				
1	Process Central Limited, Nigeria- Joint Venture				





Chartered Accountants

3rd & 4th Floor, Vaastu Darshan, 'B'wing, Above Central Bank of India, Azad Road, Andheri (East),

Mumbai - 400 069.

Tel 022-6191 9293 / 222 /200 Fax 022-2684 2221 / 6191 9256

E-mail: admin@gmj.co in info@gmj.co in

Independent Auditor's Report on Quarterly and Year to Date Financial Results of the Company Pursuant to the Regulation 33 of the SEBI (Listing Obligations and Disclosure Requirements) Regulations, 2015, as amended TO THE BOARD OF DIRECTORS OF 3I INFOTECH LIMITED

Report on the audit of the Standalone Financial Results

Opinion

We have audited the accompanying statement of Standalone Financial Results of 3I Infotech Limited (the "Company") for the quarter and year ended March 31, 2020 attached herewith, being submitted by the company pursuant to the requirement of Regulation 33 of the SEBI (Listing Obligations and Disclosure Requirements) Regulations, 2015, as amended ("Listing Regulations").

In our opinion and to the best of our information and according to the explanations given to us these standalone financial results:

- are presented in accordance with the requirements of Regulation 33 of the Listing Regulations in this regard; and
- ii. give a true and fair view in conformity with the recognition and measurement principles laid down in the applicable accounting standards and other accounting principles generally accepted in India of the net profit and total comprehensive income and other financial information for the quarter and year ended March 31, 2020.

Basis for Opinion

We conducted our audit in accordance with the Standards on Auditing (SAs) specified under section 143(10) of the Companies Act, 2013 (the Act). Our responsibilities under those Standards are further described in the Auditor's Responsibilities for the Audit of the Standalone Financial Results section of our report. We are independent of the Company in accordance with the Code of Ethics issued by the Institute of Chartered Accountants of India together with the ethical requirements that are relevant to our audit of the Standalone Financial Results under the provisions of the Companies Act, 2013 and the Rules thereunder, and we have fulfilled our other ethical responsibilities in accordance with these requirements and the ICAI's Code of Ethics. We believe that the audit evidence we have obtained is sufficient and appropriate to provide a basis for our audit opinion.

Emphasis of Matter

We draw attention to Note No. 7 of the Standalone Financial Results, which relates to differences in balances with the subsidiary 3i Infotech Saudi Arabia LLC amounting to INR 7,556 Lakhs, relating to various previous financial years, for which the company is in the process of obtaining approvals for compliances.

Our opinion is not modified in respect of this matter.



Management's Responsibilities for the Standalone Financial Results

These quarterly financial results as well as the year to date Standalone Financial Results have been prepared on the basis of the audited standalone financial statements. The quarterly financial results are derived figures between the audited figures in respect of the year ended March 31, 2020 and the published year-to-date figures up to December 31, 2019, being the date of the end of the third quarter of the current financial year, which were subject to limited review.

The Company's Board of Directors are responsible for the preparation and presentation of the standalone financial results that give a true and fair view of the net profit and other comprehensive income and other financial information in accordance with the recognition and measurement principles laid down in Indian Accounting Standards prescribed under Section 133 of the Act, read with relevant rules issued thereunder and other accounting principles generally accepted in India and in compliance with Regulation 33 of the Listing Regulations. This responsibility also includes maintenance of adequate accounting records in accordance with the provisions of the Act for safeguarding the assets of the Company and for preventing and detecting frauds and other irregularities; selection and application of appropriate accounting policies; making judgments and estimates that are reasonable and prudent; and the design, implementation and maintenance of adequate internal financial controls that were operating effectively for ensuring the accuracy and completeness of the accounting records, relevant to the preparation and presentation of the Standalone Financial Results that give a true and fair view and is free from material misstatement, whether due to fraud or error.

In preparing the Standalone Financial Results, the Board of Directors are responsible for assessing the Company's ability, to continue as a going concern, disclosing, as applicable, matters related to going concern and using the going concern basis of accounting unless the Board of Directors either intends to liquidate the Company or to cease operations, or has no realistic alternative but to do so.

The Board of Directors are also responsible for overseeing the financial reporting process of the Company.

Auditor's Responsibilities for the Audit of the Standalone Financial Results

Our objectives are to obtain reasonable assurance about whether the Standalone Financial Results as a whole is free from material misstatement, whether due to fraud or error, and to issue an auditor's report that includes our opinion. Reasonable assurance is a high level of assurance, but is not a guarantee that an audit conducted in accordance with SAs will always detect a material misstatement when it exists. Misstatements can arise from fraud or error and are considered material if, individually or in the aggregate, they could reasonably be expected to influence the economic decisions of users taken on the basis of this Standalone Financial Results.

As part of an audit in accordance with SAs, we exercise professional judgment and maintain professional scepticism throughout the audit. We also:

Identify and assess the risks of material misstatement of the Standalone Financial Results, whether due to fraud or error, design and perform audit procedures responsive to those risks, and obtain audit evidence that is sufficient and appropriate to provide a basis for our opinion. The risk of not detecting a material misstatement resulting from fraud is higher than for one resulting from error, as fraud may involve collusion, forgery, intentional omissions, misrepresentations, or the override of internal control.





- Obtain an understanding of internal financial controls relevant to the audit in order to design audit procedures that are appropriate in the circumstances, but not for the purpose of expressing an opinion on the effectiveness of such controls.
- Evaluate the appropriateness of accounting policies used and the reasonableness of accounting estimates made by the Board of Directors.
- Evaluate the appropriateness and reasonableness of disclosures made by the Board of Directors in terms of the requirements specified under Regulation 33 of the Listing Regulations.
- Conclude on the appropriateness of the Board of Directors' use of the going concern basis of
 accounting and, based on the audit evidence obtained, whether a material uncertainty exists
 related to events or conditions that may cast significant doubt on the ability of the Company
 to continue as a going concern. If we conclude that a material uncertainty exists, we are
 required to draw attention in our auditor's report to the related disclosures in the Statement
 or, if such disclosures are inadequate, to modify our opinion. Our conclusions are based on
 the audit evidence obtained up to the date of our auditor's report. However, future events or
 conditions may cause the Company to cease to continue as a going concern.
- Evaluate the overall presentation, structure and content of the Standalone Financial Results, including the disclosures, and whether the Standalone Financial Results represent the underlying transactions and events in a manner that achieves fair presentation.
- Obtain sufficient appropriate audit evidence regarding the Standalone Financial Results of the Company to express an opinion on the Standalone Financial Results.

Materiality is the magnitude of misstatements in the Standalone Financial Results that, individually or in aggregate, makes it probable that the economic decisions of a reasonably knowledgeable user of the Standalone Financial Results may be influenced. We consider quantitative materiality and qualitative factors in (i) planning the scope of our audit work and in evaluating the results of our work; and (ii) to evaluate the effect of any identified misstatements in the Standalone Financial Results.

We communicate with those charged with governance regarding, among other matters, the planned scope and timing of the audit and significant audit findings, including any significant deficiencies in internal control that we identify during our audit.

We also provide those charged with governance with a statement that we have complied with relevant ethical requirements regarding independence, and to communicate with them all relationships and other matters that may reasonably be thought to bear on our independence, and where applicable, related safeguards.

For GMJ & Co

Chartered Accountants

FRN: 103429W

CA Sanjeev Maheshwari

Partner

Membership No.: 038755 UDIN :20038755AAAABE1111

Place : Mumbai Date : May 22, 2020

CONSOLIDATED



3i Infotech Limited (CIN: L67120MH1993PLC074411)

Regd. office: Tower # 5, 3rd to 6th Floors, International Infotech Park,Vashi, Navi Mumbai 400 703

Email: Investors@3i-Infotech.com Website: www.3i-Infotech.com Tel No.:022-7123 8000

Statement of Audited Consolidated Financial Results for the quarter and year ended March 31, 2020

		Quarter Ended			(Rupees in Lakhs) Except EPS Year Ended		
	Particulars	(31/03/2020) (Audited)	(31/12/2019) (Unaudited)	(31/03/2019) (Audited)	(31/03/2020) (Audited)	(31/03/2019) (Audited)	
T	Revenue from Operations	27,771	28,734	29,960	114,132	112,175	
II	Other Income	150	1,389	686	1,954	2,105	
	Total Income (I+II) = III	27,921	30,123	30,646	116,086	114,280	
IV	Expenses	and the second				火工地的扩大	
(a)	Employee benefits expense	. 16,603	16,804	15,717	65,809	60,435	
(b)	Cost of third party products and services	2,435	3,638	5,634	17,207	23,606	
(c)	Finance costs (excluding unwinding of discount under Ind AS 109 on Fair Valuation of Preference Share Capital, FCCBs and Interest free debts) (See Note 3)	1,110	1,149	1,038	4,701	4,481	
(d)	Depreciation and amortization expense*	255	574	(413)	1,908	211	
	Other expenses	3,136	3,785	3,766	13,270	13,181	
101	Total Expenses (IV)	23,539	25,950	25,742	102,896	101,914	
V	Profit / (Loss) before Forex loss / (gain) and Tax (III-IV)	4,382	4,173	4,904	13,190	12,366	
VI	Foreign exchange loss/(gain) (net)	550	(57)	84	705	513	
	Profit / (Loss) before Tax (V-VI)	3,832	4,230	4,820	12,485	11,853	
VIII	Unwinding of discount under Ind AS 109 on Fair Valuation of Preference Share Capital, FCCBs and Interest free debts (See Note 3)	1,102	1,114	987	4,339	3,942	
IX	Profit / (Loss) before Tax (VII-VIII)	2,730	3,116	3,833	8,146	7,911	
X	Tax expense	248	396	313	1,343	1,096	
	Profit / (Loss) for the period (IX-X)	2,482	2,720	3,520	6,803	6,815	
	Other Comprehensive Income	APPLEADANCE OF THE PARTY OF THE					
2345	A.(i) Other Comprehensive income not to be reclassified to profit and loss	649	(144)	193	305	185	
	(ii) Income tax relating to items that will not be reclassified to profit and loss.	(33)	20	5	(7)	2	
XIII	Total Comprehensive income for the period (XI+XII)	3,098	2,596	3,718	7,100	7,002	
- 10 miles	Profit for the year attributable to:						
	Equity holders of the parent	2,482	2,748	3,489	6,761	6,725	
Deking.	Non-controlling interests	(0)	(26)	31	42	90	
rationis.	Total comprehensive income for the year attributable to:	A STATE OF THE BUILDING STATE OF THE STATE O					
1850	Equity holders of the parent	3,098	2,622	3,686	7,058	6,912	
57	Non-controlling interests	(0)	(26)	31	42	90	
XIV	Paid-up equity share capital (Face value of Rs.10 per share)	161,665	161,664	161,664	161,665	161,664	
	Earnings per equity share (Rs.)			0.5-4707.3		the many transfer	
10.55	Basic & Diluted EPS (on Profit for the period)	0.15	0.17	0.22	0.42	0.42	
	The below EPS is calculated on Profit for the period before unwinding of discount under Ind AS 109 (See Note 3)						
	Basic & Diluted EPS (on Profit for the period before unwinding of discount under Ind AS 109)	0.22	0.24	0.28	0.69	0.67	
	*(Includes reversal of impaired Intangible Assets amounting to Rs. 281 Lakhs in Quarter 4 FY1819)						









3l Infotech Limited (CIN: L67120MH1993PLC074411)

Regd. office: Tower # 5, 3rd to 6th Floors, International Infotech Park,Vashi, Navi Mumbai 400 703


Noom Website: www.3l-Infotech.com

Audited Consolidated Statement of Assets and Liabilities as at March 31, 2020

Tel No.:022-7123 8000

	Particulars	As at 31/03/2020	(Rupees in Lakhs As at 31/03/2019
	ASSETS		
1	Non-current assets		
	Property, plant and equipment	13,896	14,095
	Right-to-use assets	4,615	
	Capital Work-in-Progress		
	Goodwill arising on consolidation	43,506	43,508
	Other Intangible assets	23,058	23,032
	Financial assets		
	(i) Investments	16	88
-	(ii)Other financial assets	387	36
_	Deferred tax assets (net) Income tax assets	13,168	12,41
	Other non-current assets	1,188	2,02
	Total non-current assets	100,982	96,33
	Total for Current assets		
2	Current assets		
	Inventories		60
	Financial assets		
	(i) Investments		
	(ii) Trade receivables	19,172	24,44
	(iii) Cash and cash equivalents	8,953	10,11
	(iv) Other balances with banks	147	35
	(iv) Loans		
	(v) Other financial assets	20,754	15,44
	Other current assets	2,858 51,884	2,40 52,83
	Total current assets	011,004	52,63
	TOTAL ASSETS	152,866	149,16
	EQUITY AND LIABILITIES		
	Equity	Constitution of the second	
	Equity Share capital	161,665	161,66
	Other equity	(122,518)	(129,34
	Equity attributable to shareholders of the Company	39,147	32,32
	Non-controlling interests		44
	Total equity	39,147	32,76
2	Liabilities		
	Non-current liabilities		
a.	Financial liabilities		
	(i) Borrowings	76,591	81,37
8.8	(ii) Lease Liabilities	4,301	
b.	Other Non Current Liabilities		
C.	Provisions	1,962	2,02
	Total non-current liabilities	82,854	83,39
- 47	Current liabilities		
	Financial liabilities		
	(i) Short - term borrowings (ii) Lease Liabilities		3,17
	(ii) Trade and other payables	650	8,09
12.00	(ii) Trade and other payables (iv) Other financial liabilities	5,119 13,807	9,6
723	((v) Other manicial liabilities	13,807	9,6
b.	Provisions	245	4
C.	Other current liabilities	9,692	10,3
	Current income tax liabilities (net)	1,352	1,3
386	Total current liabilities	30,865	33,0
_			









3i Infotech Limited (CIN: L67120MH1993PLC074411)

Regd, office: Tower # 5, 3rd to 6th Floors, International Infotech Park, Vashi, Navi Mumbai 400 703

Email: investors@3i-infotech.com

Website: www.3i-infotech.com

Tel No.:022-7123 8000

		Quarter Ended				
	Particulars	(31/03/2020) (Audited)	(31/12/2019) (Unaudited)	(31/03/2019) (Audited)	(31/03/2020) (Audited)	(31/03/2019) (Audited)
1	Segment Revenue					
а	IT Solutions	26,300	27,260	28,499	108,361	106,726
b	Transaction Services	1,472	1,474	1,461	5,771	5,449
	Total Net Sales/Income From Operations (a+b)	27,772	28,734	29,960	114,132	112,175
2	Segment Results (Gross Profit)					
а	IT Solutions	8,659	7,840	8,062	30,159	27,700
b	Transaction Services	367	298	516	1,296	1,550
	Total	9,026	8,138	8,578	31,455	29,250
Less						
(i)	Operating, Selling and Other expenses	3,427	3,631	3,735	13,610	14,297
(ii)	Finance cost (including unwinding of discount under Ind AS 109) (See Note 3)	2,213	2,263	2,025	9,040	8,423
(iii)	Depreciation & Amortization	255	574	(413)	1,908	211
(iv)	Foreign Exchange loss/(gain)	550	(57)	84	705	513
Add:						
(v)	Un-allocable income	149	1,389	686	1,954	2,105
_	Total Profit Before Tax	2,730	3,116	3,833	8,146	7,911

The 3i Infotech Group (the "Group") undertakes sale of 'IT Solutions' (software products & services, software development, consulting and IT infrastructure services) and 'Transaction Services' (IT enabled services). These businesses have been considered as "Primary segments". The segment results have been arrived at before allocating certain expenses which are un-allocable in nature and are disclosed as "Seiling and other expenses". Considering the nature of the Group's businesses, the assets and liabilities cannot be identified with any specific business segment and hence, the figures for capital employed have not been disclosed.

Notes:

recovered.

Profit / (Loss) Before Tax

Profit (Loss) for the period

Total comprehensive income for the period

- The consolidated financial results of the Company for the quarter and year ended March 31, 2020 have been reviewed by the Audit Committee and approved by the Board of Directors at its meeting 1 held on May 22, 2020. The statutory auditors have expressed an unmodified audit opinion on these results.
- The statement of consolidated cash flows for the year ended March 31, 2020 is enclosed as Annexure A.
- As required under ind AS 109, there has been an additional charge of interest (notional) on financial instruments, viz. Preference Shares; FCCBs and interest free debts, which has been shown as a separate line item; viz. (Item no. VIII) in the Financial Results.
- During the quarter, the Company has allotted 10,004 equity shares at a price of Rs. 16.50 per share aggregating to Rs. 1.65 lakhs against conversion of Foreign Currency Convertible Bonds 4 (FCCBs).
- During the quarter ended March 31, 2020, the Company has, as per the terms of the FCCB Trust Deeds, redeemed an amount of USD 31,85,966.56, which represents one-sixth (1/6th) of the 5 outstanding principal amount (as of March 31, 2020) of each outstanding Bond.
- The Group has adopted ind AS 116, effective annual reporting period beginning April 1, 2019 and applied the standard to its leases, retrospectively, with the cumulative effect of initially applying the Standard, recognised on the date of initial application (April 1, 2019). Accordingly, the Group has not restated comparative information, instead, the cumulative effect of initially applying this standard has been recognised as an adjustment to the opening balance of retained earnings as on April 1, 2019. The Group has adopted Ind AS 116 using the Modified Retrospective method for transitioning.
- The books of accounts of 3l Infotech Saudi Arabia LLC reflect debit balances /credit balances net amounting to INR 4.30 crores. This net difference represents entries passed in previous financial years in various accounts based on local accounting and compliance requirements which has not been incorporated in the above consolidated results. The Company is in the process of reconciling the differences.
- Estimation of uncertainties relating to the global health pandemic from COVID-19 (COVID-19):
 The Group has considered the possible effects that may result from the pandemic relating to COVID-19 on the carrying amounts of receivables, unbilled revenues, goodwill and intangible assets. In developing the assumptions relating to the possible future uncertainties in the global economic conditions because of this pandemic, the Group, as at the date of approval of these financial statements has used internal and external sources of information including credit reports and related information, economic forecasts and consensus estimates from market sources on the expected future performance of the Group. The Group has performed sensitivity analysis on the assumptions used and based on current estimates expects the carrying amount of these assets will be
- The figures of the last quarter are the balancing figures between audited figures for the full financial year and unaudited published year to date figures upto the third quarter of the financial year.
- Figures for the previous period have been regrouped/rearranged wherever necessary to conform to the presentation of the current period.
- The results for the quarter and year ended March 31, 2020 are available on BSE Limited's website (www.bseindia.com), National Stock Exchange of India Limited's website (www.nseindia.com) and on the Company's website (www.3i-infotech.com). 12

Quarter Ended Year Ended Particulars (31/03/2020) (31/12/2019) (31/03/2019) (31/03/2020) (31/03/2019) (Audited) (Unaudited) (Audited) (Audited) (Audited) 9,148 Net Sales/Income from Operations 9,160 33,827 28,393 Profit / (Loss) before unwinding of discount under Ind AS 109 and Tax 7,724 3,530 2.705 14,934 26,912 7,183 7,176



The disclosure in respect of standalone financials are as under-




2,250

2,250

2.382

3.000

3,000



12,796

12,789

(Rupees in Lakhs)

25,085

25.085

By order of the Board for 3I Infotech Limited

Navi Mumbai May 22, 2020 Padmanabhan lyer Managing Director and Global CEO

STANDALONE



3i Infotech Limited (CIN: L67120MH1993PLC074411)

Regd. office: Tower # 5, 3rd to 6th Floors, International Infotech Park, Vashi, Navi Mumbal 400 703


Email: investors@3i-infotech.com

Statement of Standalone Audited Financial Results for the quarter and year ended March 31, 2020

Tel No.:022-7123 8000 .

(Rupees in Lakhs) Except EPS Quarter Ended Year Ended (31/03/2020) (31/03/2019) Particulars (31/12/2019) (31/03/2019) (31/03/2020) (Audited) (Audited) (Unaudited) (Audited) (Audited) 28,393 7.528 33.827 9,148 9,160 Revenue from Operations Other Income (excluding unwinding of discount under Ind AS 109 on Fair Valuation of 702 1,272 14,976 212 519 Investment in Preference Shares) (See Note 3) 35,099 43,369 9,360 9,679 8,230 Total Income (I+II) = III IV Expenses 8,863 2,090 12,869 3 520 2.821 (a) Employee benefits expense 2,901 4,372 1,117 1,169 557 (b) Cost of third party products and services Finance costs (excluding unwinding of discount under Ind AS 109 on Fair Valuation of 933 4,435 4,217 1,065 1.109 Preference share Capital, FCCBs and Interest free debts) (See Note 3) 682 434 178 1,631 401 (d) Depreciation and amortization expense 1,475 1,395 3,799 4,961 626 (e) Other expenses 7,707 5,153 27,106 21,624 6,030 Total Expenses (IV) 7,992 21,745 3,330 1,972 3,077 V Profit / (Loss) before Forex loss / (gain) and Tax (III-IV) (1,558)(6,942)(5,167)(4,394)372 VI Foreign exchange loss/(gain) (net) 7,724 3,530 2,705 14,934 26,912 VII Profit / (Loss) before Tax (V-VI) Unwinding of discount under Ind AS 109 expenses / (income) (net) on Fair Valuation of Investment in Preference Shares, Preference Share Capital, FCCBs and interest free 541 530 455 2,138 1,827 VIII debts (See Note 3) IX Profit / (Loss) before Tax (VII-VIII) 7,183 3,000 2,250 12,796 25,085 Tax expense 7,176 3.000 2,250 12,789 XI Profit / (Loss) for the period (IX-X) 25,085 XII Other Comprehensive Income A.(i) Other Comprehensive income not to be reclassified to profit and loss (61) 132 332 141 140 (ii) Income tax relating to items that will not be reclassified to profit and loss. 25,225 7,508 2,939 2,382 12,931 XIII Total Comprehensive income for the period (XI+XII) XIV Paid-up equity share capital (Face value of Rs.10 per share) 161,665 161,664 161,664 161,665 161,664 XV Earnings per equity share (Rs.) Basic & Diluted EPS (on Profit for the period) 0.44 0.19 0.14 0.79 1.55 The below EPS is calculated on Profit for the period before unwinding of discount under Ind AS 109 (See Note 3) Basic & Diluted EPS (on Profit for the period before unwinding of discount under Ind AS 0.92 0.48 0.22 0.17 1.67 109)









3i Infotech Limited (CIN: L67120MH1993PLC074411)

Regd. office: Tower # 5, 3rd to 6th Floors, International Infotech Park,Vashi, Navi Mumbai 400 703

Email: investors@3i-infotech.com

Website: www.3i-infotech.com

Audited Standalone Statement of Assets and Liabilities as at 31/03/2020

Tel No.:022-7123 8000

	Particulars	As at 31/03/2020	(Rupees in Lakhs As at 31/03/2019
		7,000	
_	ASSETS		
1	Non-current assets		
a.	Property, plant and equipment	13,802	13,86
b.	Right-to-use assets	4,458	-
C.	Capital work-in-progress	•	-
d.	Other Intangible assets	22,407	22,46
e.	Financial assets		
-	(i) investments	119,984	116,72
	(ii) Loans	4,083	4,08
_	(iii) Other financial assets	1,073	5
f.	Income tax asset (net)	11,229	9,8
-	Other non-current assets	510	80
g.	Total non-current assets	177,546	168,26
	Total non-current assets		100,21
2			
2	Current assets		-
a.	Inventories		
b.	Financial assets		
_	(i) Investments	00.004	60.00
	(ii) Trade receivables	65,304	62,9
	(iii) Cash and cash equivalents	6,725	7,9
	(iv) Other balances with banks		-
	(v) Loans		
	(vi) Other financial assets	6,993	5,8
C.	Other Current assets	1,060	8
	Total current assets	80,082	77,5
_	TOTAL ASSETS	257,628	245,80
	TOTAL AGGETS		
-	EQUITY AND LIABILITIES		
1	Equity		
a.	Equity Share capital	161,665	161,6
b.	Other equity	(108,332)	(121,4
	Equity attributable to shareholders of the Company	53,333	40,2
_			
-	Total equity	53,333	40,2
2	Liabilities		
	Non-gurrent liabilities		
a.	Financial liabilities		
	(i) Borrowings	70.00	61.5
-		73,961	81,2
	(ii) Lease Liabilities (iii) Other financial liabilities	4,254	
-		500	5
b.	Provisions Total non-current liabilities	1,537 80,252	1,5
		00,202	03,2
	Current liabilities		
a.	Financial fiabilities		
	(i) Borrowings	1,308	1,2
	(ii) Lease Liabilities	531	
	(iii) Trade payables		A STATE OF THE STA
_	a. Trade payables to Micro Enterprises and Small Enterprises	53	
	b. Trade payables to others	4,181	6,6
	(iv) Other financial liabilities	116,499	113,
b.	Provisions	178	(10,
C.	Other current liabilities	1,293	8
	Total current liabilities	124,043	122,3
			122,0
	TOTAL EQUITY AND LIABILITIES	257,628	245,8







- 1 The standalone financial results of the Company for the quarter and year ended March 31, 2020 have been reviewed by the Audit Committee and approved by the Board of Directors at its meeting held on May 22, 2020. The statutory auditors have expressed an unmodified audit opinion on these results.
- 2 The statement of standalone cash flows for the year ended March 31, 2020 is enclosed as Annexure B.
- 3 As required under Ind AS 109, there has been a net additional income/expense (notional) on financial instruments; viz. Preference shares; FCCBs; interest free debts and investment in Preference Shares, which has been shown as a separate line item; viz. (Item no. VIII) in the Financial Results.
- 4 During the quarter, the Company has allotted 10,004 equity shares at a price of Rs. 16.50 per share aggregating to Rs. 1.65 lakhs against conversion of Foreign Currency Convertible Bonds (FCCBs).
- 5 During the quarter ended March 31, 2020, the Company has, as per the terms of the FCCB Trust Deeds, redeemed an amount of USD 31,85,966.56, which represents one-sixth (1/6th) of the outstanding principal amount (as of March 31, 2020) of each outstanding Bond.
- The Company has adopted Ind AS 116, effective annual reporting period beginning April 1, 2019 and applied the standard to its leases, retrospectively, with the cumulative effect of initially applying the Standard, recognised on the date of initial application (April 1, 2019). Accordingly, the Group has not restated comparative information, instead, the cumulative effect of initially applying this standard has been recognised as an adjustment to the opening balance of retained earnings as on April 1, 2019. The Group has adopted Ind AS 116 using the Modified Retrospective method for transitioning.
- 7 The books of accounts of the parent and subsidiaries reflect debit balances /credit balances of the counter entity. In case of 3i infotech Ltd., the parent and 3i Infotech Saudi Arabia LLC a subsidiary there is a difference in the balances reflected to the tune of INR 75.56 crores. This net difference represents entries passed in previous financial years in various accounts based on local accounting and compliance requirements. The Company is in the process of obtaining required approvals to pass the necessary accounting entries to eliminate the differences.
- 8 Estimation of uncertainties relating to the global health pandemic from COVID-19 (COVID-19):
 The Company has considered the possible effects that may result from the pandemic relating to COVID-19 on the carrying amounts of receivables, unbilled revenues, goodwill and intangible assets. In developing the assumptions relating to the possible future uncertainties in the global economic conditions because of this pandemic, the Company, as at the date of approval of these financial statements has used internal and external sources of information including credit reports and related information, economic forecasts and consensus estimates from market sources on the expected future performance of the Company. The Company has performed sensitivity analysis on the assumptions used and based on current estimates expects the carrying amount of these assets will be
- The figures of the last quarter are the balancing figures between audited figures for the full financial year and unaudited published year to date figures upto the third quarter of the financial year.
- 10 Figures for the previous period have been regrouped/rearranged wherever necessary to conform to the presentation of the current period.
- The results for the quarter and year ended March 31, 2020 are available on the BSE Limited's website (www.bseindia.com), National Stock Exchange of India Limited's website (www.nseindia.com) and on the Company's website (www.3i-infotech.com).

Navi Mumbai May 22, 2020 By order of the Board for 3i Infotech Limited

Padmanabhan iyer

Managing Oirector and Global CEO





Particulars	31.Mar.20	(Amount in INR Lakhs) 31.Mar.19
	SISMAILZO	31.Mar.19
CASH FLOWS FROM OPERATING ACTIVITIES:		
Profit before income tax including discontinued operations	8,147	7,911
Adjustments for:		
IndAS 116 - PL impact		
Depreciation and amortisation charge	(1,466)	할 것 같아 이번에 가장에 들어 되는 아니라는 그가 돈이 들어지는 이번에 가장하지 않아 없었다. 네트리스를
Finance costs - PL	1,908	211
Employee share-based payment expense	9,040	8,423
Allowance for doubtful debts	331	252
Interest income classified as investing cash flows	1,220	359
Gain on disposal of property, plant and equipment	(811)	
Net foreign exchange differences	(13)	
Other income	(705)	
Minority Interest Balance - BS	(1,130)	
Loss on disposal of property, plant and equipment	(440)	(1)
Change in operating assets and liabilities:		
(Increase)/Decrease in trade receivables	6,732	(2,942
(Increase)/Decrease in inventories	60	39
Increase/(decrease) in trade payables	(2,969)	
(Increase) in other financial assets	(5,027)	
(Increase)/decrease in other non-current assets	841	(599)
(Increase)/decrease in other non-current Financial Liabilities (Increase)/decrease in other non-current Liabilities		
(Increase)/decrease in other current assets		
	(243)	. (756)
Increase/(decrease) in other financial liability Increase/(decrease) in provisions		
Increase in other current liabilities	(303)	. 154
Cash generated from operations	3,569	5,582
Less: Income taxes paid / (Refund) (Net)	18,741	13,080
Net cash inflow from operating activities	(1,883)	622
Net cash limow from operating activities	16,858	13,702
CASH FLOWS FROM INVESTING ACTIVITIES:		
Payments for property, plant and equipment	(704)	
Payments for investments	(701)	(1,083)
Payments for intangible assets / software development		•
Proceeds from property, plant and equipment	(22)	
Proceeds from intangible assets	55	
Proceeds from investments		543
Loans to employees		Year and the second
Repayment of loans by employees		
Interest received	9	13
Dividend received	49 23	1,084
Net cash inflow/(outflow) from investing activities	(587)	557
CASH ELOWIS FROM FINANCINO ACTIVITIES		
CASH FLOWS FROM FINANCING ACTIVITIES: Proceeds from issue of shares		
Proceeds from / (Repayment of) borrowings Interest paid	(13,104)	. (4,511)
Dividends paid	(4,257)	(4,423)
Dividends paid Dividend distribution tax paid	(64)	(64)
Other Equity	(13)	(32)
Net cash inflow/ (outflow) from financing activities		
Net cash lilllow/ (outllow) from financing activities	(17,438)	(9,030)
Net increase (decrease) in cash and cash equivalents	(1,167)	5,229
Cash and Cash Equivalents at the beginning of the financial year	10,119	4,890
Cash and Cash Equivalents at end of the year	8,952	10,119
Poconcillation of seak and seak and		
Reconciliation of cash and cash equivalents as per the cash flow statement:		
Cash and cash equivalents as per above comprise of the following:		
Balances with banks:		
-On current accounts	2,563	2,690
-On deposit accounts	6,389	7,428
Cash on hand		1
Balances as per statement of cash flows	8,952	10,119



Day

STATEMENT OF CASH FLOWS FOR THE YEAR ENDED MARCH 31, 2020

Annexure B

		unt in INR Lakhs)	
Particulars	2019-20	2018-19	
CASH FLOWS FROM OPERATING ACTIVITIES:			
Profit/(Loss) before Income tax from:			
Continuing operations	12796	2508	
Discontinued operations		en divide la	
Profit before income tax including discontinued operations	12,796	2508	
Adjustments for:			
Depreciation and amortisation expense	1,631	68	
Employee share-based payment expense	331	6	
Allowance for doubtful debts	(297)	(16	
Net loss on disposal of property, plant and equipment			
Net gain on disposal of property, plant and equipment	(1)		
(Gain)/Loss on the sale of Investments (IGAAP)	(20)		
(Gain)/Loss on the sale of Investments (IndAS)	234		
(Gain)/Loss on modification of leased assets (IndAS116)	(12)		
Guarantee Commission Income	(78)	(9	
Interest Income on Financial Assets at Amortised Cost	(2,010)	(1,91	
Miscellaneous Income	(97)	(12,99	
Remeasurement of Employee benefit obligation	141	14	
Interest income classified as investing cash flows	(1,169)	(1,81	
Finance costs	8,662	8,05	
Net foreign exchange differences	(6,942)	(5,16	
Rent - Right-To-Use Assets (IndAS116)	(1,088)		
Change in operating assets and liabilities:			
(Increase)/Decrease in trade receivables	1,682	(3,17	
Increase/(decrease) in trade payables	(2,356)	(52	
(Increase) in other financial assets	(701)	(1,17	
(Increase)/decrease in other non-current assets	292	(36	
(Increase)/decrease in other current assets	(255)	(14	
Increase/(decrease) in provisions	(62)		
Increase in other current liabilities	(203)	(56	
Cash generated from operations	10,478	5,97	
Less: Income taxes paid	1,182	(2,67	
Net cash inflow from operating activities	9,296	8,65	
CASH FLOWS FROM INVESTING ACTIVITIES:			
Payments for property, plant and equipment	(647)	(38	
Payments for software development costs	(10)		
Proceeds from sale of subsidiary	2,300		
Proceeds from sale of property, plant and equipment			
Repayment of loans by employees	1		
Dividends received	23		
Interest received		63	
Net cash inflow (outflow) from investing activities	1,668	26	







STATEMENT OF CASH FLOWS FOR THE YEAR ENDED MARCH 31, 2020

CASH FLOWS FROM FINANCING ACTIVITIES:		
Repayment of borrowings	(8,367)	(251)
Repayment of borrowings - Related Parties	0	(293)
Interest paid	(3,743)	(3,551)
Dividends paid	(64)	(64)
Dividend distribution tax paid	(13)	(32)
Net cash inflow (outflow) from financing activities	(12,187)	(4,191)
Net increase (decrease) in cash and cash equivalents	(1,223)	4,725
Cash and Cash Equivalents at the beginning of the financial year	7,947	3,222
Effects of exchange rate changes on Cash and Cash Equivalents		
Cash and Cash Equivalents at end of the year	6,724	7,947
Cash and cash equivalents as per above comprise of the following:		
Cash and cash equivalents		
Balances with banks:		
- On current accounts	335	519
- On deposit accounts	6,389	7,428
Cash on hand	0	0
Balances per statement of cash flows	6,724	7,947





- 1 The standalone financial results of the Company for the quarter and year ended March 31, 2020 have been reviewed by the Audit Committee and approved by the Board of Directors at its meeting held on May 22, 2020. The statutory auditors have expressed an unmodified audit opinion on these results.
- 2 The statement of standalone cash flows for the year ended March 31, 2020 is enclosed as Annexure B.
- 3 As required under Ind AS 109, there has been a net additional income/expense (notional) on financial instruments; viz. Preference shares; FCCBs; interest free debts and Investment in Preference Shares, which has been shown as a separate line item; viz. (Item no. VIII) in the Financial Results.
- 4 During the quarter, the Company has allotted 10,004 equity shares at a price of Rs. 16.50 per share aggregating to Rs. 1.65 lakhs against conversion of Foreign Currency Convertible Bonds (FCCBs).
- 5 During the quarter ended March 31, 2020, the Company has, as per the terms of the FCCB Trust Deeds, redeemed an amount of USD 31,85,966.56, which represents one-sixth (1/6th) of the outstanding principal amount (as of March 31, 2020) of each outstanding Bond.
- The Company has adopted Ind AS 116, effective annual reporting period beginning April 1, 2019 and applied the standard to its leases, retrospectively, with the cumulative effect of initially applying the Standard, recognised on the date of initial application (April 1, 2019). Accordingly, the Group has not restated comparative information, instead, the cumulative effect of initially applying this standard has been recognised as an adjustment to the opening balance of retained earnings as on April 1, 2019. The Group has adopted Ind AS 116 using the Modified Retrospective method for transitioning.
- The books of accounts of the parent and subsidiaries reflect debit balances /credit balances of the counter entity. In case of 3i infotech Ltd., the parent and 3i Infotech Saudi Arabia LLC a subsidiary there is a difference in the balances reflected to the tune of INR 75.56 crores. This net difference represents entries passed in previous financial years in various accounts based on local accounting and compliance requirements. The Company is in the process of obtaining required approvals to pass the necessary accounting entries to eliminate the differences.
- Estimation of uncertainties relating to the global health pandemic from COVID-19 (COVID-19):
 The Company has considered the possible effects that may result from the pandemic relating to COVID-19 on the carrying amounts of receivables, unbilled revenues, goodwill and intangible assets. In developing the assumptions relating to the possible future uncertainties in the global economic conditions because of this pandemic, the Company, as at the date of approval of these financial statements has used internal and external sources of information including credit reports and related information, economic forecasts and consensus estimates from market sources on the expected future performance of the Company. The Company has performed sensitivity analysis on the assumptions used and based on current estimates expects the carrying amount of these assets will be recovered.
- 9 The figures of the last quarter are the balancing figures between audited figures for the full financial year and unaudited published year to date figures upto the third quarter of the financial year.
- 10 Figures for the previous period have been regrouped/rearranged wherever necessary to conform to the presentation of the current period.
- 11 The results for the quarter and year ended March 31, 2020 are available on the BSE Limited's website (www.bseindia.com), National Stock Exchange of India Limited's website (www.nseindia.com) and on the Company's website (www.3i-infotech.com).

By order of the Board for 3I Infotech Limited

Padmanabhan lyer
Managing Oirector and Global CEO

Navi Mumbai May 22, 2020



ECA